#### **ALAMEDA COUNTY**

### Social Services Agency

July 2017 MONTHLY REPORT





#### Our Mission

To promote the economic and social well being of individuals, families, neighborhoods and communities.

Our agency serves one in four Alameda County residents, totaling over 402,000 people. We work collectively and in partnership with over 150 organizations to serve the needs of the community.





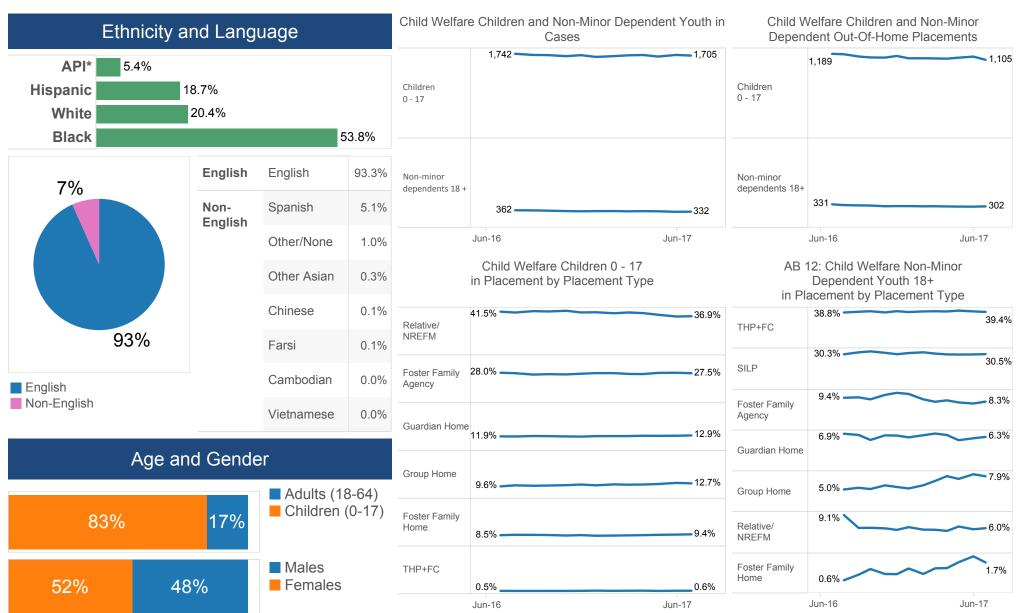




Child Welfare

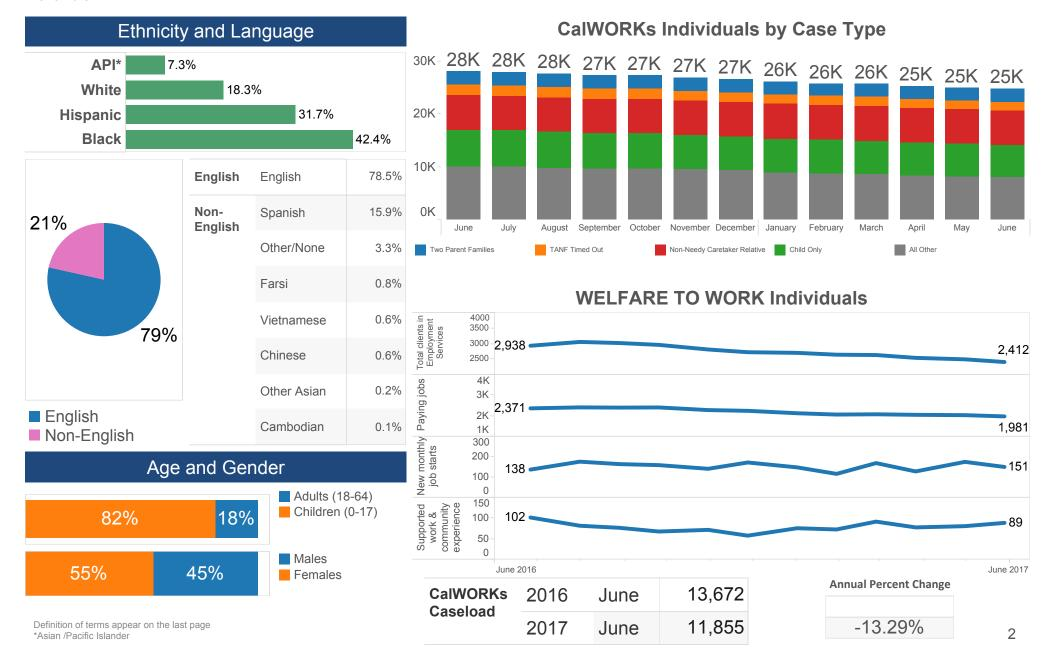
July 2017

Child Welfare (CW) provides services to improve the lives of children and families in Alameda County by serving children and youth who have experienced, or are at risk of experiencing, abuse or neglect.



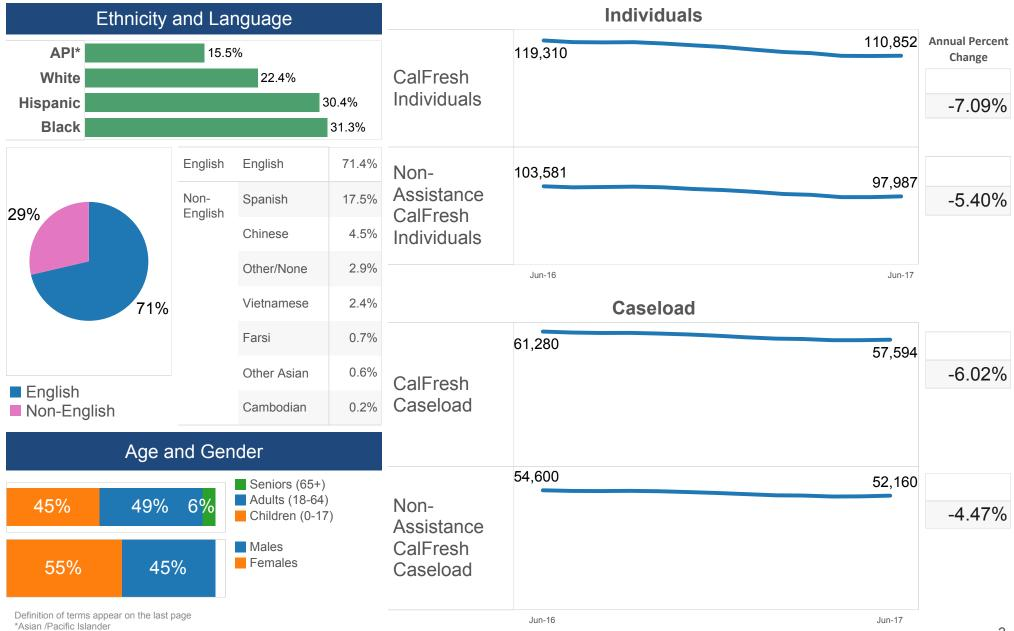
Definition of terms appear on the last page \*Asian /Pacific Islander

The California Work Opportunity and Responsibility to Kids (CalWORKs) Program provides time-limited cash aid, employment and employment support services to eligible adults with children.



CalFresh July 2017

CalFresh (formerly known as Food Stamps) is California's version of the Federal Supplemental Nutrition Assistance Program (SNAP). The CalFresh Program helps to improve the health and well-being of qualified households and individuals by providing them a means to meet their nutritional needs.



Medi-Cal

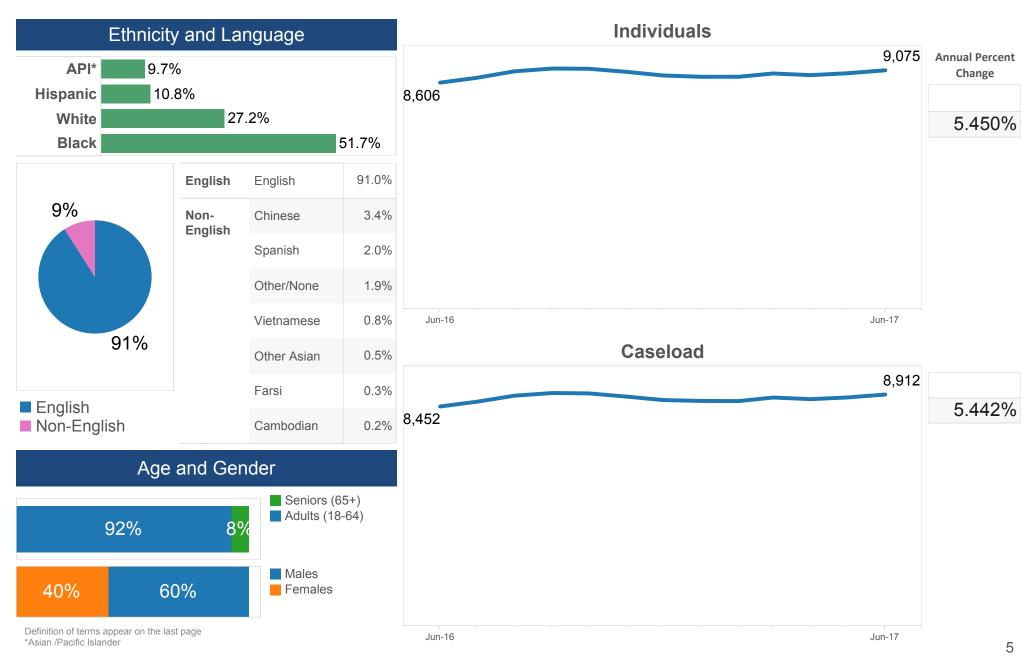
July 2017

Medi-Cal (MC) provides coverage for comprehensive medical services for low-income children, families, seniors, and persons with disabilities.



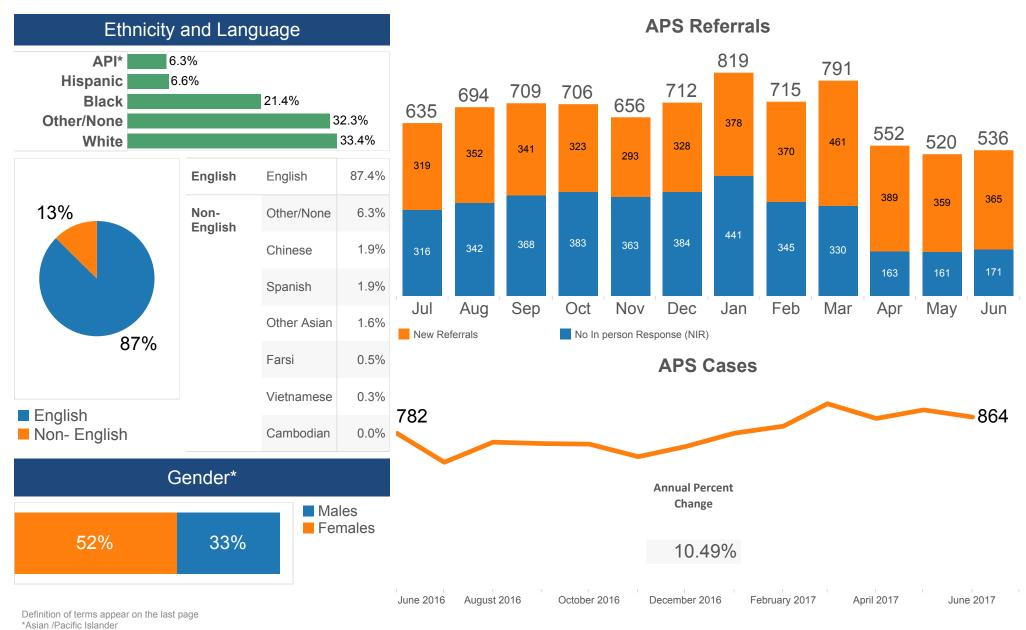
# General Assistance

General Assistance (GA) provides cash aid to indigent adults and emancipated minors who are legal residents of Alameda County and who have no other means of support.

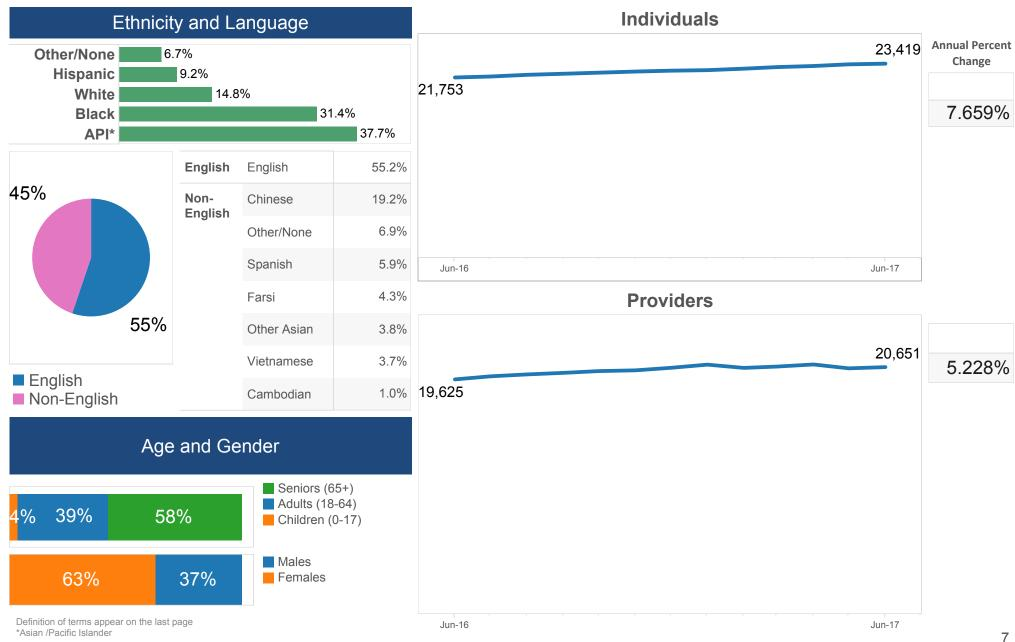


# Adult Protective Services

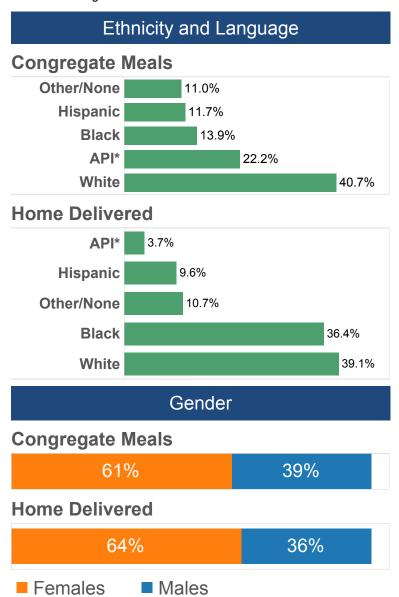
Alameda County Division of Adult Protection (DAP) consists of Adult Protective Services (APS), Office of the Public Guardian-Conservator (PG/PC), and the Public Administrator's Office (PA). Together these programs provide a continuum of services that form a safety net for vulnerable adults.



IHSS provides homecare for the elderly and persons with disabilities to support them in their own homes and communities, rather than placing them in more restrictive and expensive institutional care settings.



The Alameda County Area Agency on Aging (AAA) prevents isolation, premature institutionalization, abuse, and negative health outcomes for seniors. In partnership with County-based adult services programs and a wide network of community-based organizations, the AAA provides a continuum of care that is both responsive to seniors' needs and flexible in design.



### **Access to Nutritious Food**

Congregate and Home Delivered Meals provide meals to Alameda County Seniors who cannot prepare or obtain nutritionally adequate meals for themselves. These meals assist clients in maintaining a nutritious diet.







11,966 HOME DELIVERED

## Demographics by Program - Individuals

July 2017

	Medi-Cal		CalFresh		CalWORKs		IHSS		General Assistance		Child Welfare				APS	
Total Persons	392,5	548	110,8	352	25,0	16	23,419		9,075		2,055 All Cases		<u>1,407</u> In Care		365 New Cases	
Seniors (65+)	44,377	11%	6,670	6.0%	13	0.05%	13,477	58%	685	7.6% -					245	67.1%
Senior Males	17,865	4.6%	2,771	2.5%		0.03%	4,139	17.7%	254	2.8% -					90	24.7%
Senior Females	26,512	6.8%	3,899	3.5%		0.02%	9,338	39.9%	431	4.8% -					155	42.5%
Adults (18-64)	221,088	56%	54,699	49%	4,516	18%	9,090	39%	8,390	92%	350	17%	302	21%	62	17.0%
Adult Males	97,014	24.7%	21,764	20%	967	3.9%	3,955	17%	5,225	58%	138	6.7%	115	8.2%	29	7.9%
Adult Females	124,075	31.6%	32,936	30%	3,549	14.2%	5,135	22%	3,165	35%	212	10.3%	187	13.3%	33	9.0%
Children (0-18)	127,082	32%	49,483	45%	20,487	82%	852	4%		0.00%	1,705	83%	1,105	79%		0.0%
Child Males	64,648	16.5%	24,821	22.4%	10,234	40.9%	576	2.5%		0.0%	848	41.3%	569	40.4%		0%
Child Females Ethnicity	62,435	15.9%	24,661	22.2%	10,254	41.0%	276	1.2%	0	0.00%	857	41.7%	536	38.1%	0	0%
API	98,610	25.1%	17,218	15.5%	1,830	7.3%	8,824	37.7%	883	9.7%	111	5.4%	88	6.3%	23	6.3%
Black	70,685	18.0%	34,750	31.3%	10,607	42.4%	7,354	31.4%	4,694	51.7%	1,106	53.8%	687	48.9%	78	21.4%
Hispanic	128,845	32.8%	33,687	30.4%	7,938	31.7%	2,152	9.2%	981	10.8%	384	18.7%	335	23.8%	24	6.6%
Native American	1,038	0.3%	403	0.4%	64	0.3%	62	0.3%	45	0.5%	29	1.4%	21	1.5%		0.0%
White	93,024	23.7%	24,785	22.4%	4,576	18.3%	3,468	14.8%	2,472	27.2%	419	20.4%	270	19.2%	122	33.4%
Other/None	345	0.1%	9	0.01%		0.004%	1,559	6.7%		0.00%		0.28%		0.3%	118	32.3%
Language																7000
English	248,686	63.4%	79,124	71.4%	19,639	78.5%	12,926	55.2%	8,257	91.0%	1,918	93.3%	1,280	90.9%	319	87.4%
Non-English	143,862	36.6%	7,160	28.6%	5,377	21.5%	10,493	44.8%	818	9.0%	137	6.7%	127	9.1%	46	12.6%
Cambodian	582	0.1%	38	0.2%	34	0.1%	237	1.0%	16	0.2%		0%		0.0%		0.0%
Chinese	31,417	8.0%	1,132	4.5%	156	0.6%	4,489	19%	310	3.4%	3	0.1%	3	0.2%	7	1.92%
Farsi	1,919	0.5%	166	0.7%	202	0.8%	1,009	4.3%	26	0.3%	3	0.1%	2	0.1%	2	0.55%
Spanish	85,518	21.8%	4,374	17.5%	3,967	15.9%	1,383	5.9%	177	2.0%	105	5.1%	99	7.1%	7	1.92%
Vietnamese	9,146	2.3%	588	2.4%	159	0.6%	877	3.7%	69	0.8%		0.0%	2	0.1%		0.27%
Other Asian	4,386	1.1%	143	0.6%	39	0.2%	892	3.8%	49	0.5%		0.3%	3	0.2%		1.64%
Other/None	10,893	2.8%	719	2.9%	820	3.3%	1,606	6.9%	171	1.9%	20	1.0%	18	1.3%	23	6.30%

Individu	als by P	rogram	and C	ity of R	esidend	e							July	2017
		Individuals*			Medi-Cal		CalFresh		CalWORKs		IHSS		General Assistance	
Location	City Population 2016 Estimate	% of County	Clients	% of Pop	Clients	% of Pop	Clients	% of Pop	Clients	% of Pop	Clients	% of Pop	Clients	% of Pop
North County	662,863	40.2%	193,881	11.8%	187,750	11.4%	63,221	3.8%	15,071	0.9%	13,003	0.79%	6,224	0.4%
Oakland	420,005	25.490%	157,623	9.566%	152,670	9.266%	54,549	3.311%	13,576	0.824%	10,642	0.646%	5,472	0.332%
Berkeley	121,240	7.358%	15,703	0.953%	14,959	0.908%	3,992	0.242%	658	0.040%	1,252	0.076%	505	0.031%
Alameda	78,906	4.789%	14,321	0.869%	14,041	0.852%	3,393	0.206%	585	0.036%	852	0.052%	168	0.010%
Albany	19,688	1.195%	3,082	0.187%	3,026	0.184%	510	0.031%	115	0.007%	73	0.004%	15	0.001%
Piedmont	11,353	0.689%	521	0.032%	515	0.031%	68	0.004%		0.0001%	0	0.0%	6	0.0004%
Emeryville	11,671	0.708%	2,631	0.160%	2,539	0.154%	709	0.043%	134	0.008%	183	0.011%	58	0.004%
Tri-City	354,268	21.5%	61,971	3.8%	61,058	3.7%	12,422	0.8%	2,408	0.1%	4,065	0.25%	734	0.0%
Fremont	233,136	14.149%	34,881	2.117%	34,342	2.084%	6,868	0.417%	1,310	0.079%	2,311	0.140%	490	0.030%
Union City	75,322	4.571%	17,351	1.053%	17,125	1.039%	3,540	0.215%	672	0.041%	1,208	0.073%	139	0.008%
Newark	45,810	2.780%	9,739	0.591%	9,592	0.582%	2,014	0.122%	426	0.026%	545	0.033%	105	0.006%
Central County	334,242	20.3%	113,973	6.9%	111,625	6.8%	29,068	1.8%	6,181	0.4%	5,159	0.31%	1,780	0.1%
Hayward	158,937	9.646%	62,967	3.821%	61,520	3.734%	16,943	1.028%	3,808	0.231%	2,672	0.162%	1,180	0.072%
San Leandro	90,465	5.490%	33,863	2.055%	33,254	2.018%	8,478	0.515%	1,720	0.104%	1,663	0.101%	414	0.025%
Castro Valley	61,388	3.726%	9,532	0.579%	9,361	0.568%	1,882	0.114%	342	0.021%	449	0.027%	96	0.006%
San Lorenzo	23,452	1.423%	7,611	0.462%	7,489	0.455%	1,764	0.107%	311	0.019%	375	0.023%	90	0.005%
Tri-Valley	230,968	14.0%	24,574	1.5%	24,220	1.5%	4,948	0.3%	1,013	0.06%	1,076	0.07%	269	0.0%
Livermore	89,115	5.408%	12,495	0.758%	12,245	0.743%	2,939	0.178%	614	0.037%	404	0.025%	176	0.011%
Pleasanton	82,270	4.993%	6,305	0.383%	6,246	0.379%	951	0.058%	177	0.011%	295	0.018%	48	0.003%
Dublin	59,583	3.616%	5,774	0.350%	5,728	0.348%	1,058	0.064%	222	0.013%	377	0.023%	46	0.003%
Other	65,363	4.0%	7,960	0.483%	7,903	0.480%	1,189	0.072%	343	0.021%	79	0.005%	69	0.004%
% of County	1,647,704	100.0%	402,443	24.4%	392,548	23.8%	110,852	6.7%	25,016	1.5%	23,419	1.4%	9,075	0.55%

Source: Source: United States Census Bureau, City/County Population Estimates 2016; Alameda County Social Services Agency, CALWIN Data Extract MR0009E, Geographic Information and Census Tract Extract

<sup>\*</sup>These are individuals receiving aid from one or more county programs, listed by city of residence. This total does not include Adult & Aging, or add up to the total of all seven programs because individuals my be enrolled in several programs.

	Revised 08/						
	Child Welfare						
Placement Definitions							
Transitional Housing Program for Non-Minor							
Dependents in extended foster care	Transitional Housing Program for Non-Minor Dependents in extended foster care						
SILP	Supervised Independent Living Placement						
Guardian Home	Placement with court appointed legal guardian						
Relative / NREFM	Relative/Non Relative Extended Family Member						
Group Home	24-Hour staff residential and/or treatment facility for foster youth						
Farth Farily Access	An agency that provides foster homes through a network of providers they supervise; licensed through						
Foster Family Agency	Community Care Licensing						
Foster Family Home	County sponsored foster care home						
	C-IMORY-						
	CalWORKs						
Two Parent Families	Families with children living in the home with two non-disabled, natural or adoptive parents						
	Families with Children living in the home whose natural or adoptive parents are ineligible or excluded from						
Non-needy Caretaker	receiving assistance						
	Families with children living in the home whose parents are ineligible for receiving assistance because an adult						
TANF Timed-Out	head-of-household or spouse of a head-of-household has received Federal TANF assistance for a total of 48						
	cumulative months						
Child Only	Families with children living in the home whose parents are ineligible for receiving assistance						
	All active CalWORKs adults who have been registered into the Welfare to Work (WTW) program. WTW is the						
	mandatory employment and training program for CalWORKs adults. Clients must register for WTW unless						
Total clients in Welfare to Work	exempted for a condition that prevents them from working. Not all registered WTW clients are actively engaged in						
	the program, as they may be scheduled for activities that have not yet begun, between activities, or non-						
	compliant prior to sanction.						
Supported work & community experience	Includes public or private sector employment, under the close supervision of the activity provider, that helps						
Supported Work & Community Experience	provide basic job skills, and can help lead to eventual unsubsidized employment.						
Paying jobs	Includes unsubsidized and subsidized self-employment, public and private sector jobs						
	CalFresh						
Non Assistance CalFresh Individuals	Client receives CalFresh assistance but does not receive a monthly cash grant under the California Work						
	Opportunity and Responsibility to Kids (CalWORKs) program or other state-funded program						
All CalFresh Individuals	All clients receiving CalFresh						
Non Assistance CalFresh Caseloads	A CalFresh case in which no or less than all household members receive public assistance (e.g. cash benefit						
TOTAL STATE CONTROL CO	through CalWORKs).						
All CalFresh Caseloads	All cases receiving CalFresh						