#### ALAMEDA COUNTY Social Services Agency January 2017 MONTHLY REPORT





Our Mission To promote the economic and social well being of individuals, families, neighborhoods and communities.

Our agency serves one in four Alameda County Residents individuals, totaling over 406,000 people. We work collectively and in partnership with over 150 organizations to serve the needs of the community.

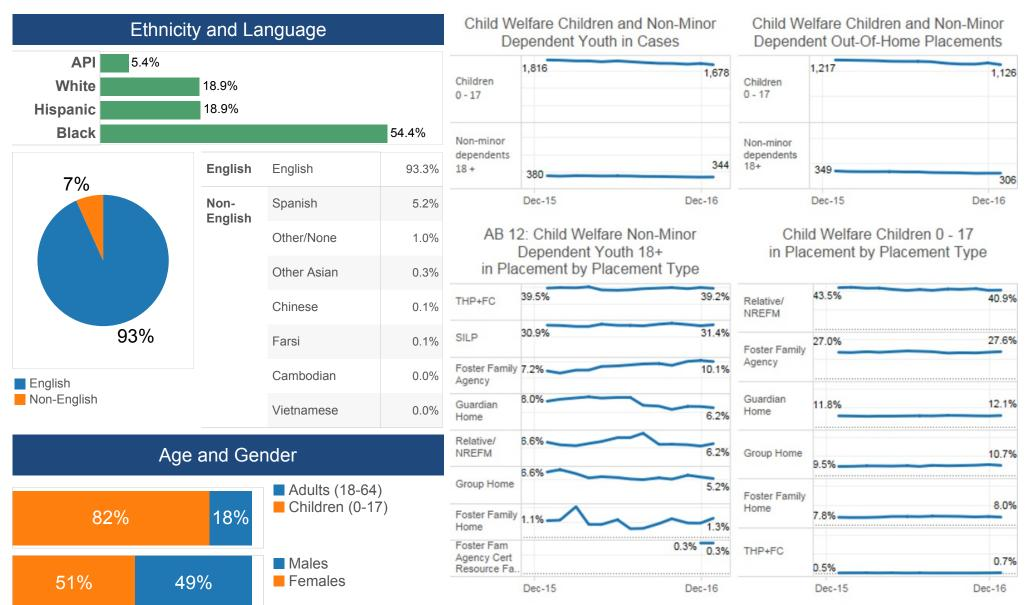




All demographic and AAA service delivery units speaks to efforts made in Decenber 2016 unless otherwise specified. Data in this report represents estimates of service delivery units and summary counts. Actual counts may vary from 0% to 5% of similarly published reports. **NOTE:** The APS page does not appear in the January 2016 monthly report. The program implemented a new database and aggregate counts were available for this report. Alameda County Social Services Agency

## Child Welfare

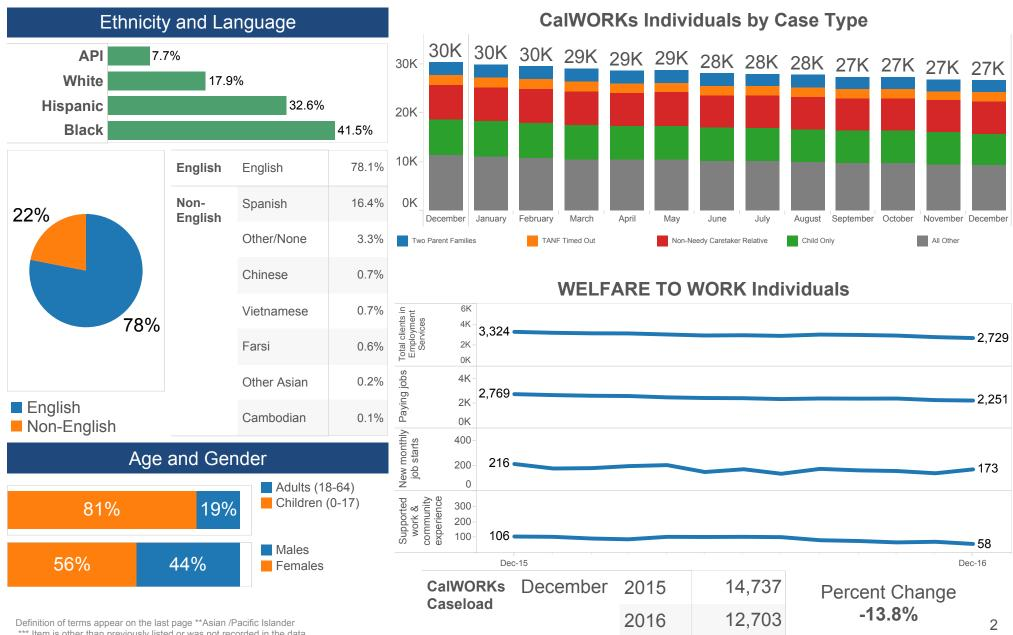
Child Welfare (CW) provides services to improve the lives of children and families in Alameda County by serving children and youth who have experienced, or are at risk of experiencing, abuse or neglect.



Definition of terms appear on the last page \*\*Asian /Pacific Islander

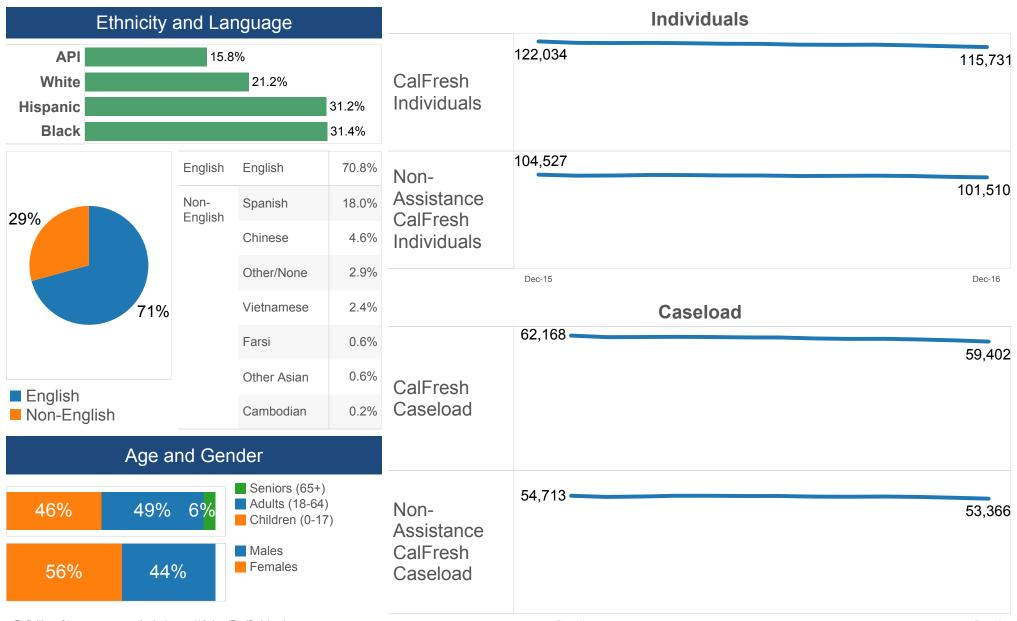
# **CalWORKs**

The California Work Opportunity and Responsibility to Kids (CalWORKs) Program provides time-limited cash aid, employment and employment support services to eligible adults with children.



## CalFresh

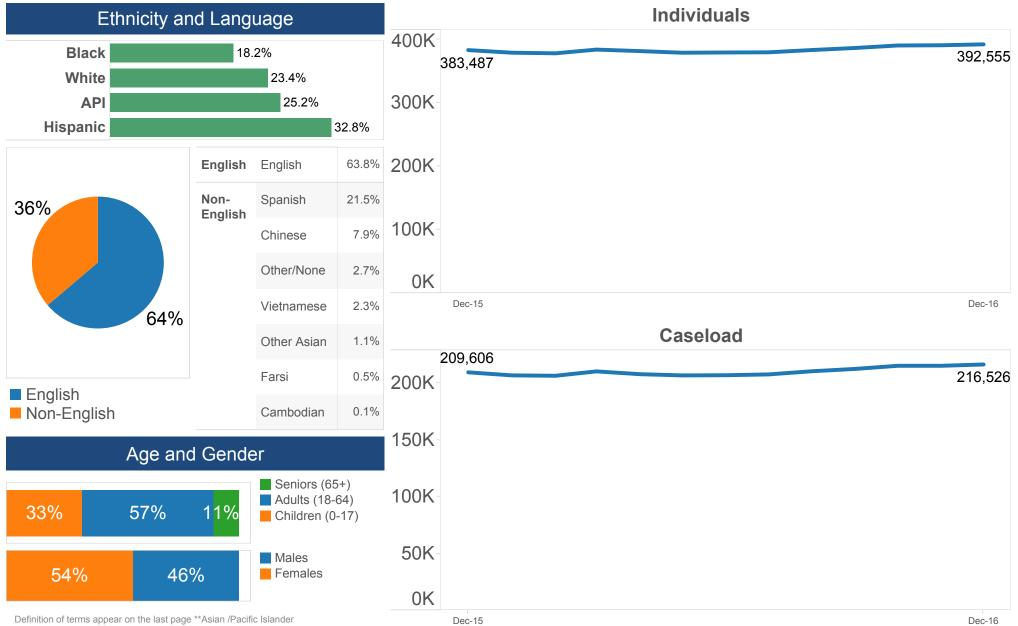
CalFresh (formerly known as Food Stamps) is California's version of the Federal Supplemental Nutrition Assistance Program (SNAP). The CalFresh Program helps to improve the health and well-being of gualified households and individuals by providing them a means to meet their nutritional needs.



Definition of terms appear on the last page \*\*Asian /Pacific Islander \*\*\* Item is other than previously listed or was not recorded in the data

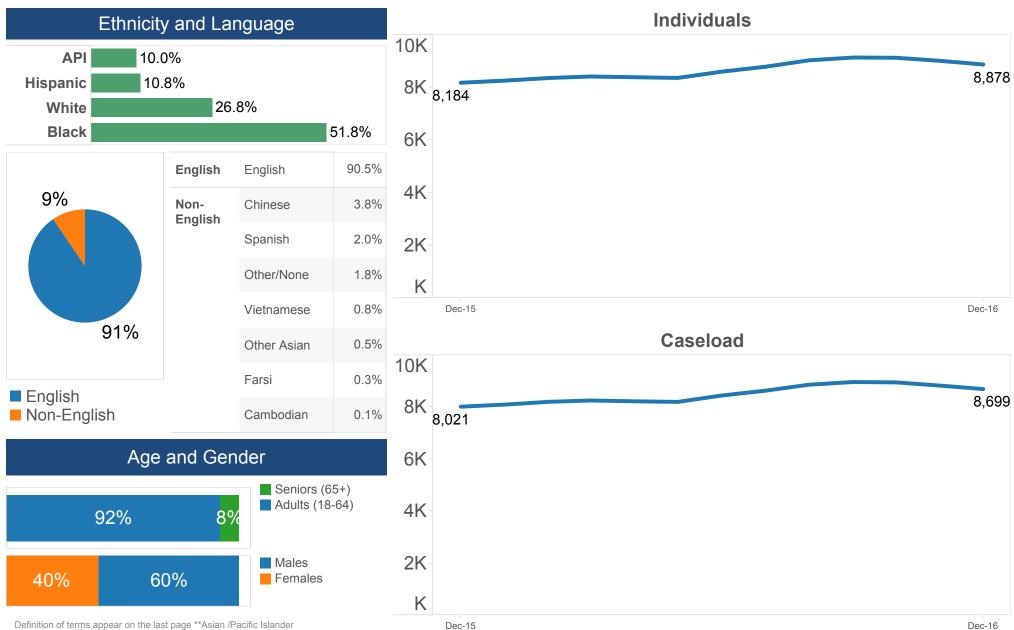
### Medi-Cal

Medi-Cal (MC) provides coverage for comprehensive medical services for low-income children, families, seniors, and persons with disabilities.



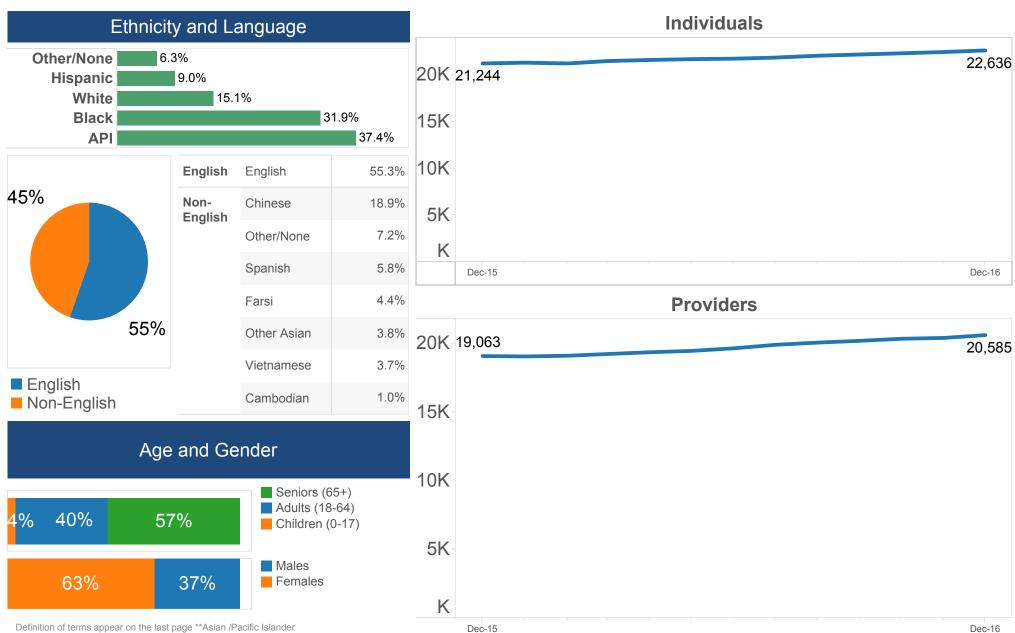
#### General Assistance

General Assistance (GA) provides cash aid to indigent adults and emancipated minors who are legal residents of Alameda County and who have no other means of support.



### In-Home Supportive Services

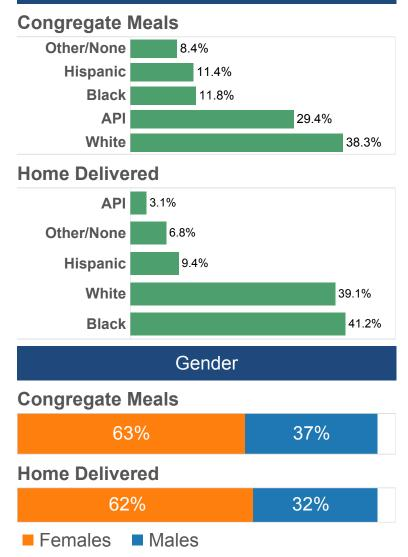
IHSS provides homecare for the elderly and persons with disabilities to support them in their own homes and communities, rather than placing them in more restrictive and expensive institutional care settings.



## Area Agency on Aging

The Alameda County Area Agency on Aging (AAA) prevents isolation, premature institutionalization, abuse, and negative health outcomes for seniors. In partnership with County-based adult services programs and a wide network of community-based organizations, the AAA provides a continuum of care that is both responsive to seniors' needs and flexible in design.

#### Ethnicity and Language



#### **Access to Nutritious Food**

Congregate and Home Delivered Meals provide meals to Alameda County Seniors who cannot prepare or obtain nutritionally adequate meals for themselves. These meals assist clients in maintaining a nutritious diet.

#### Total Individuals Served: 3,978





Definition of terms appear on the last page \*\*Asian /Pacific Islander \*\*\* Item is other than previously listed or was not recorded in the data

Demographics by Program - Individuals January 2017														
	Medi-Cal		CalFresh		CalWORKs		IHSS		General Assistance		Child Welfare			
Total Persons	392,555		115,731		26,780		22,636		8,878		<u>2,036</u> All Cases		<u>1,432</u> In Care	
Seniors (65+)	42,614	11%	6,547	5.7%	12	0.04%	12,867	57%	720	8.1% -				
Senior Males	17,046	4.3%	2,716	2.3%		0.03%	3,896	17.2%	280	32% -				
Senior Females	25,568	6.5%	3,831	3.3%		0.01%	8,971	39.6%	440	5.0% -				
Adults (18-64)	221,903	57%	56,334	49%	4,987	19%	8,964	40%	8, 157	92%	358	18%	306	21%
Adult Males	97,121	24.7%	22,196	19 %	995	3.7%	3,881	17 %	5,057	57 %	138	6.8%	112	7.8%
Adult Females	124,782	31.8%	34,138	29 %	3,992	14.9%	5,083	22 %	3,100	35%	220	10.8%	194	13.5%
Children (0-18)	128,037	33%	52,850	46%	21,781	81%	805	4%	1	0.01%	1,678	82%	1,126	79%
Child Males	65,012	16.6%	26,506	22.9%	10,870	40.6%	543	2.4%		0.0%	855	42.0%	567	39.6%
Child Females	63,025	16.1%	26,344	22.8%	10,910	40.7%	262	12%	0	0.00%	823	40.4%	559	39.0%
Ethnicity														
API	99,069	25.2%	18,250	15.8%	2,057	7.7%	8,473	37.4%	892	10.0%	111	5.4%	89	6.2%
Black	71,635	18.2%	36,318	31.4%	11,113	41.5%	7,227	31.9%	4,597	51.8%	1,108	54.4%	724	50.5%
Hispanic	128,576	32.8%	36,159	31.2%	8,735	32.6%	2,046	9.0%	959	10.8%	385	18.9%	314	21.9%
Native American	1,110	0.3%	452	0.4%	74	0.3%	57	0.3%	54	0.6%	43	2.1%	27	1.9%
White	91,732	23.4%	24,541	21.2%	4,800	17.9%	3,410	15.1%	2,375	26.8%	384	18.9%	274	19.2%
Other/None	434	0.1%	11	0.01%	1	0.004%	1,423	6.3%	1	0.01%	6	0.28%	4	0.2%
Language	050 101			70.00		70.41	10 507	55.001		00.701	4 000	00.011	4.000	0.4 401
English	250,431	63.8%	81,883	70.8%	20,911	78.1%	12,527	55.3%	8,036	90.5%	1,900	93.3%	1,308	91.4%
Non-English	142,124	36.2%	7,832	29.2%	5,869	21.9%	10,109	44.7%	842	9.5%	136	6.7%	124	8.6%
Cambodian	570	0.1%	45	0.2%	38	0.1%	228	1.0%	13	0.1%	0	0%	0	0.0%
Chinese	31,143	7.9%	1,222	4.6%	185	0.7%	4,279	199%	341	3,8%		0.1%		0.5%
Farsi	1,876	0.5%		0.6%	161	0.6%	385	4.4%	25	0.3%		0.1%		0.1%
Spanish	84,203	21.5%	4,822	18.0%	4,380	16.4%	1,306	5.8%	180	2.0%	105	5.2%	88	6.1%
Vietnamese	9,162	2.3%	654	2.4%	181	0.7%	830	3.7%	75	0.8%	0	0.0%		0.1%
Other Asian	4,419	1.1%	156	0.6%	42	0.2%	853	3.8%	46	0.5%		0.3%		0.2%
Other/None	10,751	2.7%	765	2.9%	882	3.3%	1,628	72%	162	1.8%	21	1.0%	22	1.5%

ndividuals	by Prog	jram an	nd City	of Re	sidend	ce								Janua	ary 20	17
		Individuals*			Medi-Cal		CalFresh		CalWORKs		IHSS		General Assistance		Child Welfare	
Location	City Population	% of County	Clients	% of Pop	Clients	% of Pop	Clients	% of Pop	Clients	% of Pop	Clients	% of Pop	Clients	% of Pop	Clients	% of Po
North County	646,269	40.5%	193,974	12.2%	185,870	11.7%	65,919	4.1%	16,165	1.0%	10,908	0.68%	6,029	0.4%	664	0.04%
Oakland	410,603	25.8%	157,574	9.9%	150,882	9.5%	56,971	3.6%	14,472	0.9%	7,114	0.45%	5,288	0.3%	562	0.04%
Berkeley	118,780	7.4%	15,639	1.0%	14,828	0.9%	4, 113	0.3%	740	0.0%	2,846	0.18%	490	0.03%	54	0.003%
Alameda	76,638	4.8%	14,564	0.9%	14, 177	0.9%	3, 462	0.2%	671	0.042%	604	0.04%	173	0.01%	39	0.002%
Albany	18,565	1.2%	3,013	0.2%	2,920	0.2%	540	0.03%	134	0.008%	129	0.01%	15	0.001%	5	0.00039
Piedmont	11,113	0.7%	527	0.0%	515	0.0%	73	0.00%	5	0.000%	0	0.00%	5	0.0003%	0	0.00%
Emeryville	10,570	0.7%	2,657	0.2%	2,548	0.2%	760	0.05%	144	0.009%	216	0.01%	58	0.004%		0.000%
ri-City	343,499	21.5%	63,095	4.0%	61,468	3.9%	12,939	0.8%	2,501	0.2%	6,166	0.39%	739	0.0%	151	0.01%
Fremont	226,551	14.2%	35,813	2.2%	34,887	2.2%	7,055	0.4%	1,321	0.1%	3,536	0.22%	491	0.03%	96	0.01%
Union City	72,744	4.6%	17,445	1.1%	17,041	1.1%	3,664	0.2%	721	0.0%	2,070	0.13%	139	0.01%	31	0.002%
Newark	44,204	2.8%	9,837	0.6%	9,540	0.6%	2,221	0.1%	460	0.0%	561	0.04%	109	0.01%	24	0.00%
Central County	326,170	20.5%	115,169	7.2%	111,655	7.0%	30,623	1.9%	6,655	0.4%	3,924	0.25%	1,772	0.1%	339	0.02%
Hayward	152,889	9.6%	64,383	4.0%	62,341	3.9%	17,927	1.1%	4,149	0.3%	1,768	0.11%	1, 173	0.1%	177	0.01%
San Leandro	88,441	5.5%	33,795	2.1%	32,766	2.1%	8,903	0.6%	1,818	0.1%	1,380	0.09%	416	0.03%	98	0.01%
Castro Valley	61,388	3.8%	9,467	0.6%	9,234	0.6%	2,035	0.1%	374	0.02%	431	0.03%	98	0.01%	37	0.002%
San Lorenzo	23,452	1.5%	7,524	0.5%	7,313	0.5%	1,758	0.1%	313	0.02%	345	0.02%	85	0.01%	27	0.002%
ri-Valley	216,684	13.6%	24,663	1.5%	24,063	1.5%	5,027	0.3%	1,101	0.07%	1,466	0.09%	258	0.0%	79	0.00%
Livermore	85,990	5.4%	12,760	0.8%	12,391	0.8%	3,076	0.2%	705	0.04%	345	0.02%	159	0.01%	49	0.003%
Pleasanton	74,850	4.7%	6,263	0.4%	6, 155	0.4%	898	0.1%	173	0.01%	517	0.03%	47	0.003%	16	0.001%
Dublin	55,844	3.5%	5,640	0.4%	5,517	0.3%	1,052	0.1%	222	0.01%	604	0.04%	52	0.003%	14	0.001%
Other	61,947	3.9%	9,623	0.6%	9,504	0.6%	1,220	0.1%	353	0.0%	172	0.0%	81	0.005%	820	0.1%
% of County	1,594,569	100.0%	406,615	25.5%	392,555	24.6%	115,731	7.3%	26,780	1.7%	22,636	1.4%	8,878	0.56%	2,053	0.13%

Source: California Department of Finance, Demographic Research Unit, California State Census Data, City/County Population Estimates 2015; Alameda County Social Services Agency, CALW IN Data Extract MR0009E, Geographic Information and Census Tract Extract

\* These are individuals receiving aid from one or more county programs, listed by city of residence. This total does not include Adult & Aging, or add up to the total of all seven programs because individuals my be enrolled in several programs.

#### Definition and Terms

	Child Welfare						
Placement Definitions							
Transitional Housing Program for Non- Minor Dependents in extended foster care	Transitional Housing Program for Non-Minor Dependents in extended foster care						
SILP	Supervised Independent Living Placement						
Guardian Home	Placement with court appointed legal guardian						
Relative/NREFM	Relative / Non Relative Extended Family Member						
Group Home	24-Hour staffed residential and/or treatment facility for foster youth						
Foster Family Agency	An agency that provides foster homes through a network of providers they supervise; licensed through Community Care Licensing						
Foster Family Home	County sponsored foster care home						
	CalWORKs						
Two Parent Families	Families with children living in the home with two non-disabled, natural or adoptive parents						
Non-Needy Caretaker	Families with children living in the home whose natural or adoptive parents are ineligible or excluded from receiving assistance.						
TANF Timed-Out	Families with children living in the home whose parents are ineligible for receiving assistance because an adult head-of-household or spouse of a head-of-household has received Federal TANF assistance for a tota of 48 cumulative months						
Child Only	Families with children living in the home whose parents are ineligible for receiving assistance						
Total clients in Welfare to Work	All active CalWORKs adults who have been registered into the Welfare to Work (WTW) program. WTW is the mandatory employment and training program for CalWORKs adults. Clients must register for WTW unless exempted for a condition that prevents them from working. Not all registered WTW clients are actively engaged in the program, as they may be scheduled for activities that have not yet begun, between activities, or non-compliant prior to sanction.						
Supported work & community experience	Includes public or private sector employment, under the close supervision of the activity provider, that he provide basic job skills, and can help lead to eventual unsubsidized employment.						
Paying jobs	Includes unsubsidized and subsidized self-employment, public and private sector jobs						
	<u>CalF resh</u>						
Non Assistance CalFresh Individuals	Client receives CalFresh assistance but does not receive a monthly cash grant under the California Work Opportunity and Responsibility to Kids (CalWORKs) program or other state-funded program						
All CalFresh Individuals	All clients receiving CalFresh						
Non Assistance CalFresh Caseloads	A CalFresh case in which none or less than all household members receives public assistance (e.g. cash benefit through CalWORKs).						
All CalFresh Caseloads	All cases receiveing CalFresh						