ALAMEDA COUNTY

Social Services Agency



July 2018 MONTHLY REPORT

Our Mission

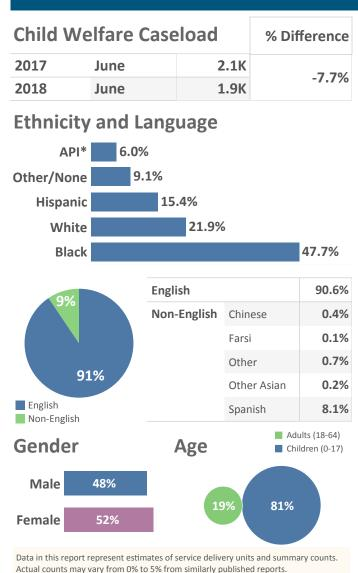
To promote the economic and social well-being of individuals, families, neighborhoods and communities.

Our agency serves one in four Alameda County residents, totaling approximately 393,000 people. We work collectively and in partnership with over 150 organizations to serve the needs of the community.





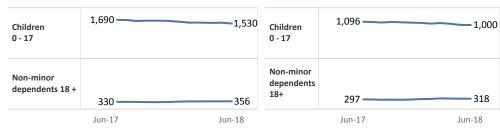
Data in this report represent estimates of service delivery units and summary counts. All the service delivery units speak to efforts made in June 2018 unless otherwise specified. Actual counts may vary from 0% to 5% from similarly published reports.



Child Welfare (CW) provides services to improve the lives of children and families in Alameda County by serving children and youth who have experienced, or are at risk of experiencing, abuse or neglect.

Child Welfare Children and Non-Minor **Dependent Youth in Cases**

Child Welfare Children and Non-Minor **Dependent Out-Of-Home Placements**



Child Welfare Children 0 - 17 in Placement by Placement Type

AB 12: Child Welfare Non-Minor **Dependent Youth 18+** in Placement by Placement Type

5.4% —

Jun-17

Relative/	38.0%		42.5%	ir
NREFM				Relative/
Foster Family	27.6%		28.3%	NREFM
Agency	27.070		20.070	Foster Far Agency
Guardian Home	12.7%		14.0%	Foster Far Home
Group Home	12.2%		11.9%	Guardian Home
Foster Family Home	8.9%		2.9%	Group Ho
THP+FC	0.7%		0.4%	THP+FC
SILP	0.1%	0.1%		SILP
	Jun-17		Jun-18	

Foster Family Agency	9.1% ———	8.8%
Foster Family Home	1.3%	0.3%
Guardian Home	6.7% ———	6.6%
Group Home	7.4% ———	7.5%
THP+FC	42.8%	44.3%
SILP	27.3%	27.4%

Definitions of terms appear on the last page *Asian/Pacific Islander

Jun-18

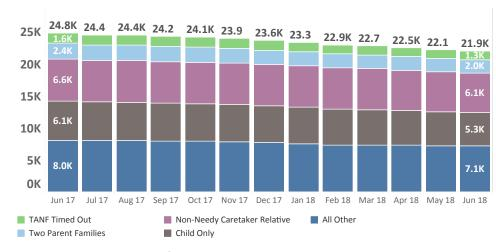
5.0%

CalWORKs



The California Work Opportunity and Responsibility to Kids (CalWORKs) Program provides time-limited cash aid, employment assistance and employment support services to eligible adults with children.

CalWORKs Individuals by Case Type

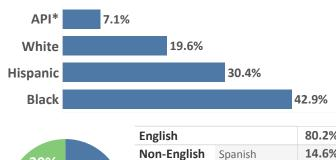



Welfare to Work Individuals

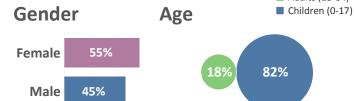


Definitions of terms appear on the last page *Asian/Pacific Islander

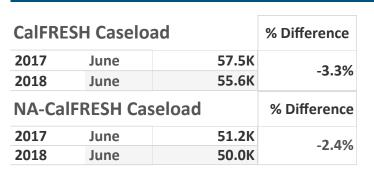
Ethnicity and Language







Data in this report represent estimates of service delivery units and summary counts. Actual counts may vary from 0% to 5% from similarly published reports.

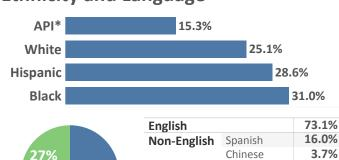


Ethnicity and Language

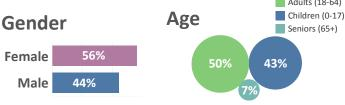
73%

English

Non-English

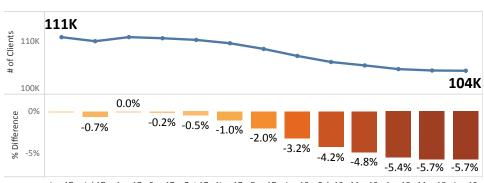






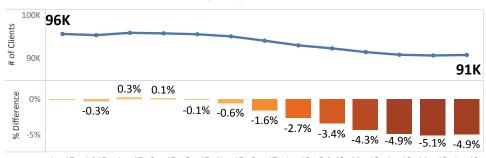
CalFresh (formerly known as Food Stamps) is California's version of the federal Supplemental Nutrition Assistance Program (SNAP). The CalFresh Program helps to improve the health and well-being of qualified households and individuals by providing them a means to meet their nutritional needs.

CalFresh Individuals



Aug 17 Sep 17 Oct 17 Nov 17 Dec 17 Jan 18 Feb 18 Mar 18 Apr 18 May 18 Jun 18

Non-Assistance (NA) CalFresh Individuals



Jun 17 Jul 17 Aug 17 Sep 17 Oct 17 Nov 17 Dec 17 Jan 18 Feb 18 Mar 18 Apr 18 May 18 Jun 18

% change/difference is calculated relative to the first month in the observed year.

Definitions of terms appear on the last page.

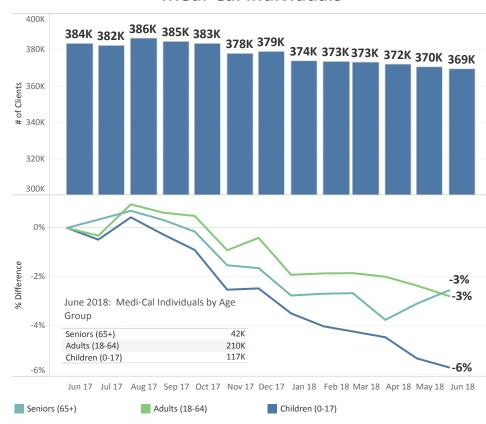
*Asian/Pacific Islander

Medi-Cal



Medi-Cal provides coverage for comprehensive medical services for low-income children, families, seniors, and persons with disabilities.

Medi-Cal Individuals

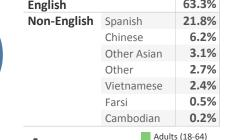


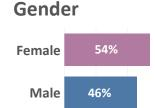
Ethnicity and Language

Black 17.4%

63%



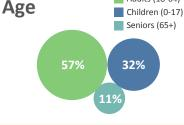




37%

English

Non-English



Data in this report represent estimates of service delivery units and summary counts. Actual counts may vary from 0% to 5% from similarly published reports. Reported numbers and percents shown here correspond to Medi-Cal clients enrolled by SSA.

Definitions of terms appear on the last page

*Asian/Pacific Islander

% change/difference is calculated relative to the first month in the observed year.

Ethnicity and Language

92%

39%

61%

8.7%

10.7%

API*

Hispanic

English

Non-English

Gender

Female

Male

White

Black



29.1%

English

Age

Non-English

51.5%

Other Asian

Other

Spanish

Chinese

Farsi

Vietnamese

Cambodian

92.4%

2.0% 1.8%

1.7%

1.0%

0.7%

0.3%

0.1%

*Asian/Pacific Islander

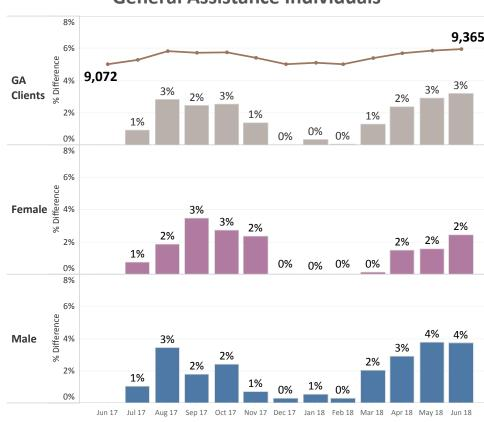
Adults (18-64)

Seniors (65+)

7%

General Assistance (GA) provides cash aid to indigent adults and emancipated minors who are legal residents of Alameda County and who have no other means of support.

General Assistance Individuals



% change/difference is calculated relative to the first month in the observed year.



Data in this report represent estimates of service delivery units and summary counts. Actual counts may vary from 0% to 5% from similarly published reports.

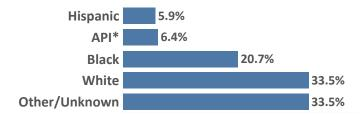
Adult Protective Services


July 2018

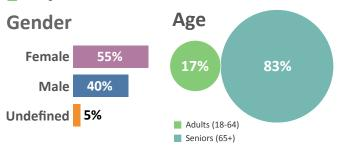


Alameda County Division of Adult Protection (DAP) consists of Adult Protective Services (APS), Office of the Public Guardian-Conservator (PG/PC), and the Public Administrator's Office (PA). Together these program provide a continuum of services that form a safety net for vulnerable adults.

Ethnicity and Language





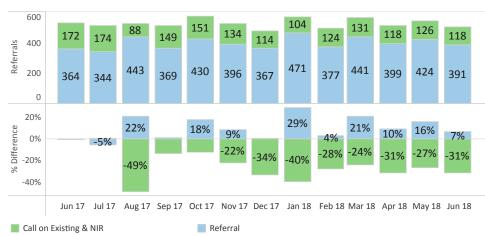


Data in this report represent estimates of service delivery units and summary counts. Actual counts may vary from 0% to 5% from similarly published reports.

APS Caseload



APS Referrals



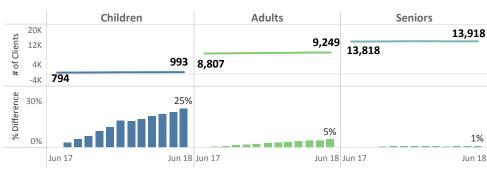
% change/difference is calculated relative to the first month in the observed year.

Definitions of terms appear on the last page *Asian/Pacific Islander

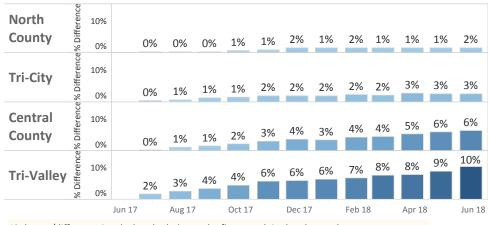


IHSS provides homecare for the elderly and persons with disabilities to support them in their own homes and communities, rather than placing them in more restrictive and expensive institutional care settings.

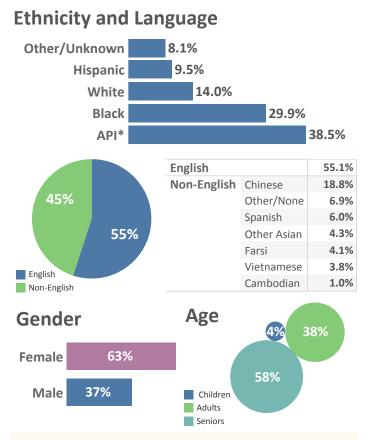




Annual Percent Difference by Location



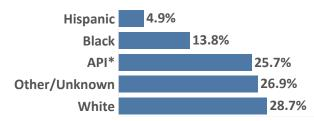
% change/difference is calculated relative to the first month in the observed year.



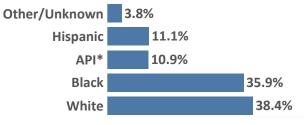
Data in this report represent estimates of service delivery units and summary counts. Actual counts may vary from 0% to 5% from similarly published reports.

Definitions of terms appear on the last page *Asian/Pacific Islander

Ethnicity - Congregate Meals



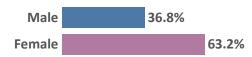
Ethnicity - Home Delivered Meals



Gender - Congregate Meals



Gender - Home Delivered Meals



The Alameda County Area Agency on Aging (AAA) prevents isolation, premature institutionalization, abuse, and negative health outcomes for seniors. In partnership with County-based adult services programs and a wide network of community-based organizations, the AAA provides a continuum of care that is both responsive to seniors' needs and flexible in design.


Access to Nutritious Food

Congregate and home delivered meals are provided to Alameda County seniors who cannot prepare or obtain nutritionally adequate meals for themselves. These meals assist clients in maintaining a nutritious diet.

Total Individuals Served: 4,416



Total Meals Served: 63,467



Definitions of terms appear on the last page *Asian/Pacific Islander

Demographics by Program - Individuals

July 2018

		Medi	i-Cal	CalFı	resh	CalWORKs		Gen Assist		IHSS		APS (New Cases)		Child Welfare (All Cases)		Child Welfare (Placement)	
Total Persons		369,345	100.0%	104,479	100.0%	22,171	100.0%	9,365	100.0%	24,160	100.0%	391	100.0%	1,896	100.0%	1,318	100.0%
Cominus	Female	25,211	6.8%	4,287	4.1%	3	0.0%	399	4.3%	9,603	39.7%	182	46.5%	0	0.0%	0	0.0%
Seniors (65+)	Male	17,046	4.6%	2,934	2.8%	13	0.1%	232	2.5%	4,315	17.9%	123	31.5%	0	0.0%	0	0.0%
(05+)	Undefined	0	0.0%	1	0.0%	0	0.0%	0	0.0%	0	0.0%	20	5.1%	0	0.0%	0	0.0%
Adults	Female	117,054	31.7%	31,584	30.2%	3,058	13.8%	3,283	35.1%	5,211	21.6%	32	8.2%	223	11.8%	238	18.1%
	Male	92,939	25.2%	20,838	19.9%	826	3.7%	5,451	58.2%	4,038	16.7%	33	8.4%	143	7.5%	137	10.4%
(18-64)	Undefined	9	0.0%	7	0.0%	0	0.0%	0	0.0%	0	0.0%	1	0.3%	0	0.0%	0	0.0%
Children	Female	57,666	15.6%	22,404	21.4%	9,156	41.3%	0	0.0%	315	1.3%	0	0.0%	761	40.1%	454	34.4%
(0-17)	Male	59,418	16.1%	22,424	21.5%	9,115	41.1%	0	0.0%	678	2.8%	0	0.0%	768	40.5%	489	37.1%
(0-17)	Undefined	2	0.0%	0	0.0%	0	0.0%	0	0.0%	0	0.0%	0	0.0%	1	0.1%	0	0.0%
Ethnicity	/	369,345	100.0%	104,479	100.0%	22,171	100.0%	9,365	100.0%	24,160	100.0%	391	100.0%	1,896	100.0%	1,318	100.0%
API*		92,902	25.2%	15,915	15.2%	1,565	7.1%	808	8.6%	9,307	38.5%	25	6.4%	113	6.0%	63	4.8%
Black		63,937	17.3%	32,275	30.9%	9,484	42.8%	4,800	51.3%	7,223	29.9%	81	20.7%	904	47.7%	674	51.1%
Hispanic		120,026	32.5%	29,832	28.6%	6,733	30.4%	992	10.6%	2,295	9.5%	23	5.9%	291	15.3%	139	10.5%
Native Ar	merican	950	0.3%	348	0.3%	63	0.3%	51	0.5%	66	0.3%	1	0.3%	30	1.6%	19	1.4%
White		91,311	24.7%	26,099	25.0%	4,326	19.5%	2,712	29.0%	3,372	14.0%	131	33.5%	414	21.8%	305	23.1%
Other		219	0.1%	10	0.0%	0	0.0%	2	0.0%	1,897	7.9%	130	33.2%	144	7.6%	118	9.0%
Languag	e	369,345	100.0%	104,479	100.0%	22,171	100.0%	9,365	100.0%	24,160	100.0%	391	100.0%	1,896	100.0%	1,318	100.0%
English	,	233,543	63.2%	76,369	73.1%	17,788	80.2%	8,650	92.4%	13,303	55.1%	297	76.0%	1,717	90.6%	1,215	92.2%
Cambodi	an	590	0.2%	150	0.1%	28	0.1%	12	0.1%	243	1.0%	1	0.3%	0	0.0%	0	0.0%
Chinese		30,005	8.1%	4,656	4.5%	97	0.4%	240	2.6%	4,542	18.8%	7	1.8%	7	0.4%	2	0.2%
Farsi		1,779	0.5%	644	0.6%	169	0.8%	24	0.3%	1,001	4.1%	2	0.5%	2	0.1%	2	0.2%
Other		9,953	2.7%	2,916	2.8%	676	3.0%	167	1.8%	1,662	6.9%	68	17.4%	13	0.7%	11	0.8%
Other Asi	ian	4,372	1.2%	674	0.6%	49	0.2%	47	0.5%	1,033	4.3%	6	1.5%	3	0.2%	2	0.2%
Spanish		80,414	21.8%	16,720	16.0%	3,242	14.6%	158	1.7%	1,461	6.0%	9	2.3%	154	8.1%	86	6.5%
Vietname	ese	8,689	2.4%	2,350	2.2%	122	0.6%	67	0.7%	915	3.8%	1	0.3%	0	0.0%	0	0.0%

Data in this report represent estimates of service delivery units and summary counts. Actual counts may vary from 0% to 5% from similarly published reports.

Definitions of terms appear on the last page *Asian/Pacific Islander

		Medi-Cal		CalFresh		CalWORKs		General Assistance		IHSS		Child Welfare	
		# of Clients	% of Clients	# of Clients	% of Clients	# of Clients	% of Clients	# of Clients	% of Clients	# of Clients	% of Clients	# of Clients	% of Clients
Total Pers	ons	369,345	100.0%	104,479	100.0%	22,171	100.0%	9,365	100.0%	24,160	100.0%	1,875	100.0%
North County	Alameda	13,342	3.6%	3,293	3.2%	567	2.6%	189	2.0%	874	3.6%	41	2.2%
	Albany	2,789	0.8%	510	0.5%	115	0.5%	15	0.2%	71	0.3%	3	0.2%
	Berekely	14,108	3.8%	4,416	4.2%	590	2.7%	478	5.1%	1,264	5.2%	37	2.0%
	Emeryville	2,348	0.6%	591	0.6%	107	0.5%	50	0.5%	192	0.8%	6	0.3%
	Oakland	144,343	39.1%	51,858	49.6%	12,091	54.5%	5,831	62.3%	10,795	44.7%	507	27.0%
	Piedmont	477	0.1%	60	0.1%	5	0.0%	6	0.1%	41	0.2%	5	0.3%
Tri-City	Fremont	31,968	8.7%	6,433	6.2%	1,146	5.2%	477	5.1%	2,394	9.9%	65	3.5%
	Newark	8,982	2.4%	1,785	1.7%	348	1.6%	89	1.0%	580	2.4%	19	1.0%
	Union City	15,716	4.3%	3,062	2.9%	605	2.7%	132	1.4%	1,197	5.0%	31	1.7%
Central County	Castro Valley	8,744	2.4%	1,875	1.8%	319	1.4%	91	1.0%	470	1.9%	40	2.1%
	Hayward	57,213	15.5%	15,008	14.4%	3,229	14.6%	1,173	12.5%	2,865	11.9%	211	11.3%
	San Leandro	31,024	8.4%	8,021	7.7%	1,598	7.2%	377	4.0%	1,755	7.3%	95	5.1%
	San Lorenzo	6,908	1.9%	1,627	1.6%	262	1.2%	94	1.0%	400	1.7%	25	1.3%
Tri-Valley	Dublin	5,605	1.5%	1,130	1.1%	197	0.9%	46	0.5%	408	1.7%	11	0.6%
	Livermore	11,394	3.1%	2,574	2.5%	490	2.2%	172	1.8%	446	1.8%	50	2.7%
	Pleasanton	5,890	1.6%	917	0.9%	158	0.7%	54	0.6%	333	1.4%	18	1.0%
Other	Other	8,494	2.3%	1,319	1.3%	344	1.6%	91	1.0%	75	0.3%	711	37.9%

Data in this report represent estimates of service delivery units and summary counts. Actual counts may vary from 0% to 5% from similarly published reports.

These are individuals receiving aid from one or more county programs, listed by city of residence. This total does not include Adult & Aging or add up to the total of all seven programs because individuals may be enrolled in several programs.

Definition of Terms

CalWORKs

Two Parent Families: Families with children living in the home with two non-disabled, natural or adoptive parents.

Non-Needy Caretaker: Families with children living in the home whose natural or adoptive parents are ineligible or excluded from receiving assistance.

Temporary Assistance for Needy Families (TANF) Timed-Out: Families with children living in the home whose parents are ineligible to receive assistance because an adult head-of-household or spouse of a head-of-household has received federal TANF assistance for total of 48 cumulative months.

Child-Only: Families with children living in home whose parents are ineligible to receive assistance.

Total Clients in Welfare to Work: All active CalWORKs adults who have been registered into the Welfare to Work (WTW) program. WTW is the mandatory employment and training program for CalWORKs adults. Clients must register for WTW unless exempted for a condition that prevents them from working. Not all registered WTW clients are actively engaged in the program, as they may be scheduled for activities that have not yet begun, between activities, or non-compliant prior to sanction.

Subsidized Work and Community Experience: Includes public or private sector employment under the close supervision of the activity provider that helps provide basic job skills and can help lead to eventual unsubsidized employment.

Paying Jobs: Includes unsubsidized and subsidized self-employment, public and private sector jobs.

CalFresh

Non Assistance CalFresh Individuals: Client receives CalFresh assistance but does not receive a monthly cash grant under the California Work Opportunity and Responsibility to Kids (CalWORKs) program or other state-funded program.

All CalFresh Individuals: All clients receiving CalFresh.

Non Assistance CalFresh Caseloads: Cases where the household receives CalFresh only and will not receive CalWORKs or General Assistance.

All CalFresh Caseloads: All cases receiving CalFresh.

Child Welfare

Transitional Housing Program for Non-Minor Dependents in extended foster care: Transitional Housing Program for Non-Minor Dependents in extended foster care.

SILP: Supervised Independent Living Placement

Guardian Home: Placement with court appointed legal guardian

Relative/NREFM: Relative/Non-Relative Extended Family Member

Group Home: 24-Hour staffed residential and/or treatment facility for foster

youth

Foster Family Home: County licensed foster care home

Foster Family Agency Home: Foster home certified by a Foster Family Agency.