ALAMEDA COUNTY

Y

Social Services Agency

March 2019 MONTHLY REPORT

Our Mission

To promote the economic and social well-being of individuals, families, neighborhoods and communities.

Our agency serves one in four Alameda County residents, totaling approximately 387,000 people. We work collectively and in partnership with over 150 organizations to serve the needs of the community.

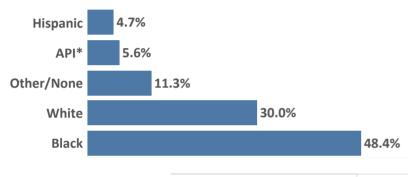




Data in this report represent estimates of service delivery units and summary counts. All the service delivery units speak to efforts made in February 2019 unless otherwise specified. Actual counts may vary from 0% to 5% from similarly published reports.



Ethnicity and Language







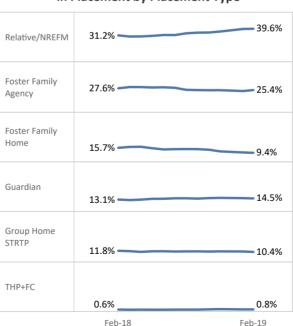
Data in this report represent estimates of service delivery units and summary counts. Actual counts may vary from 0% to 5% from similarly published reports.

Child Welfare (CW) provides services to improve the lives of children and families in Alameda County by serving children and youth who have experienced, or are at risk of experiencing, abuse or neglect.

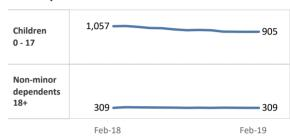
Child Welfare Children and Non-Minor Dependent Youth in Cases



Child Welfare Children 0 - 17 in Placement by Placement Type



Child Welfare Children and Non-Minor Dependents in Out-Of-Home Placements



AB 12: Child Welfare Non-Minor Dependent Youth 18+ in Placement by Placement Type

THP+FC	44.0%	46.6%
SILP	27.8%	29.8%
Foster Family Agency	7.4%	6.8%
Group Home STRTP	8.4%	6.5%
Guardian	7.4%	-5.8%
Relative/NREFM	2.9%	2.9%
Foster Family Home	1.9%	1.6%
	Feb-18	Feb-19

Definitions of terms appear on the last page *Asian/Pacific Islander

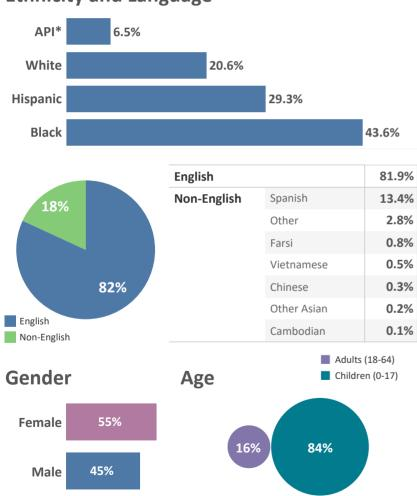
Page 1

CalWORKs

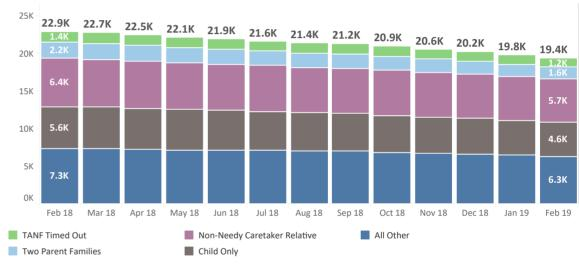
CalWO	RKs Caseload	% Difference			
2018	February	11.0K	-15.4%		
2019	February	9.3K			

The California Work Opportunity and Responsibility to Kids (CalWORKs) Program provides time-limited cash aid, employment assistance and employment support services to eligible adults with children. Welfare to Work (WTW) is the mandatory employment and training program for CalWORKs adults. Clients must register for WTW unless exempted for a condition that prevents them from working.

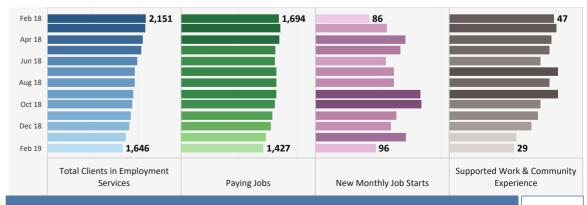
Ethnicity and Language



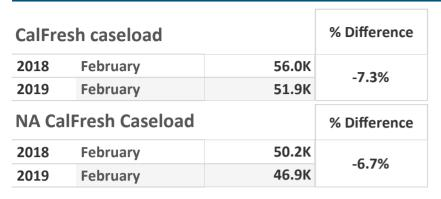
CalWORKs Individuals by Case Type



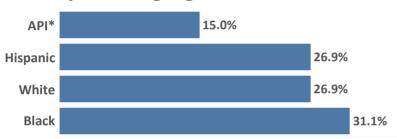
Welfare to Work Individuals

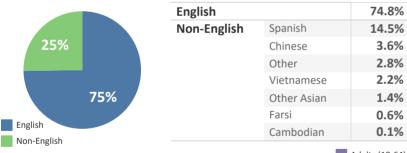


Definitions of terms appear on the last page *Asian/Pacific Islander



Ethnicity and Language





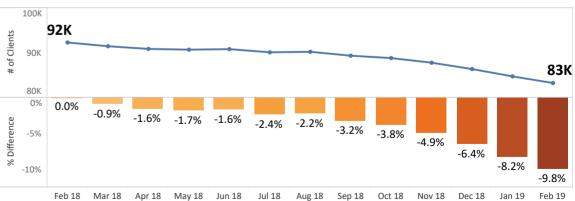


CalFresh (formerly known as Food Stamps) is California's version of the federal Supplemental Nutrition Assistance Program (SNAP). The CalFresh program helps to improve the health and well-being of qualified households and individuals by providing them a means to meet their nutritional needs.

CalFresh Individuals



Non-Assistance (NA) CalFresh Individuals



% change/difference is calculated relative to the first month in the observed year.

Definitions of terms appear on the last page. *Asian/Pacific Islander

Data in this report represent estimates of service delivery units and summary counts. Actual counts may vary from 0% to 5% from similarly published reports.

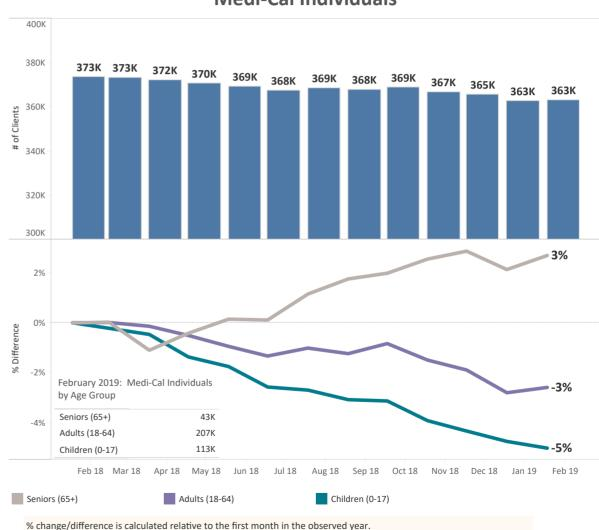
Page 4

Medi-Cal



Medi-Cal provides coverage for comprehensive medical services for low-income children, families, seniors, and persons with disabilities.

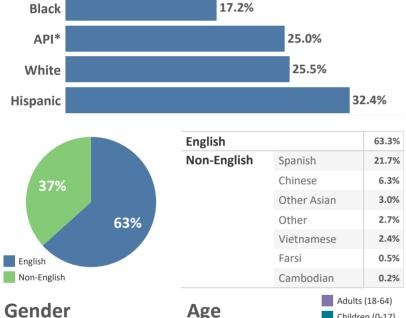
Medi-Cal Individuals

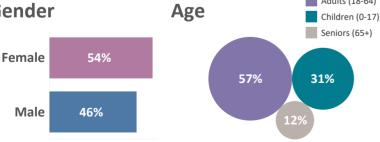


Definitions of terms appear on the last page

*Asian/Pacific Islander

Ethnicity and Language





Data in this report represent estimates of service delivery units and summary counts.

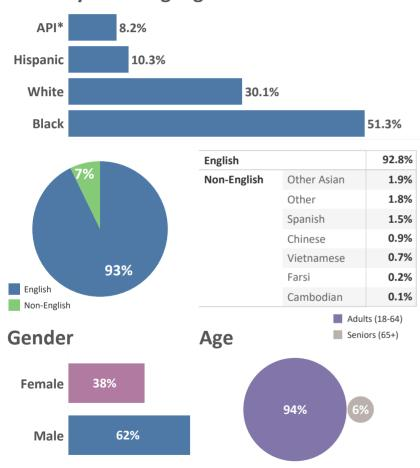
Actual counts may vary from 0% to 5% from similarly published reports. Reported numbers and percents shown here correspond to Medi-Cal clients enrolled by SSA.

General Assistance

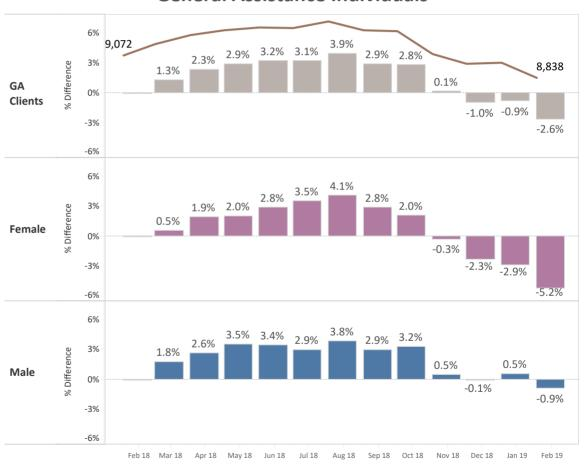
GA Ca	seload		% Difference
2018	February	8.9K	-2.3%
2019	February	8.7K	-2.5/6

General Assistance (GA) provides cash aid to indigent adults and emancipated minors who are legal residents of Alameda County and who have no other means of support.

Ethnicity and Language



General Assistance Individuals



% change/difference is calculated relative to the first month in the observed year.

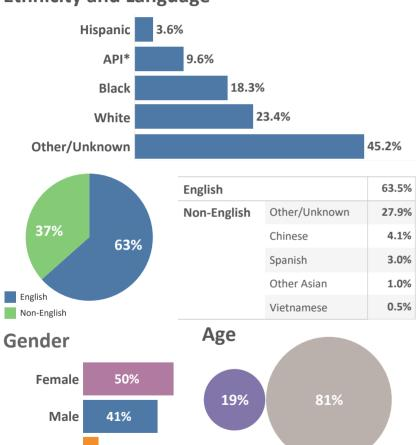
Definitions of terms appear on the last page *Asian/Pacific Islander

Page 5

Adult Protective Services



Ethnicity and Language



Adults (18-64)

Seniors (65+)

Data in this report represent estimates of service delivery units and summary counts. Actual counts may vary from 0% to 5% from similarly published reports.

9%

Other

Alameda County Division of Adult Protection (DAP) consists of Adult Protective Services (APS), Office of the Public Guardian-Conservator (PG/PC), and the Public Administrator's Office (PA). Together these programs provide a continuum of services that form a safety net for vulnerable adults.

APS Caseload



APS Referrals



% change/difference is calculated relative to the first month in the observed year.

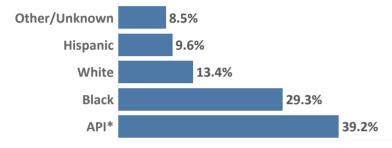
Definitions of terms appear on the last page *Asian/Pacific Islander


Page 6

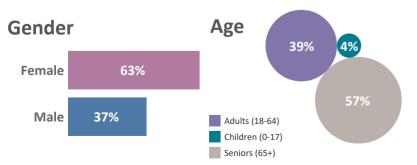
In-Home Supportive Services



Ethnicity and Language



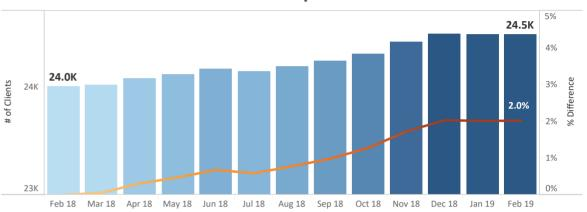




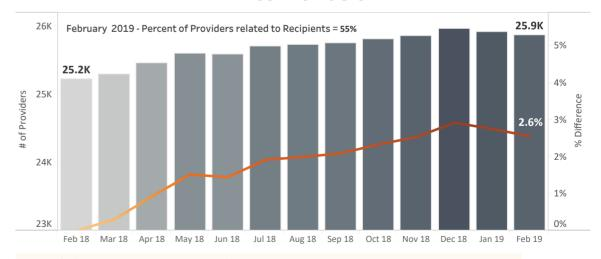
Data in this report represent estimates of service delivery units and summary counts. Actual counts may vary from 0% to 5% from similarly published reports.

IHSS provides in-home care for the elderly and persons with disabilities to support them in their own homes and communities, rather than placing them in more restrictive and expensive institutional care settings.

IHSS Recipients



IHSS Providers

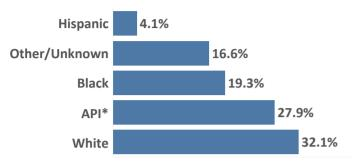


% change/difference is calculated relative to the first month in the observed year.

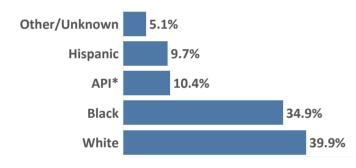
Definitions of terms appear on the last page *Asian/Pacific Islander

Area Agency on Aging

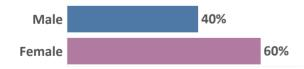
Ethnicity - Congregate Meals



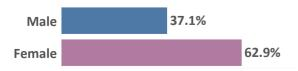
Ethnicity - Home Delivered Meals



Gender - Congregate Meals



Gender - Home Delivered Meals



The Alameda County Area Agency on Aging (AAA) prevents isolation, premature institutionalization, abuse, and negative health outcomes for seniors. In partnership with County-based adult services programs and a wide network of community-based organizations, the AAA provides a continuum of care that is both responsive to seniors' needs and flexible in design.


Access to Nutritious Food

Congregate and home delivered meals are provided to Alameda County seniors who cannot prepare or obtain nutritionally adequate meals for themselves. These meals assist clients in maintaining a nutritious diet.

Total Individuals Served: 3,912



Total Meals Served: 56,352



Definitions of terms appear on the last page *Asian/Pacific Islander

		Medi-	-Cal	CalFr	esh	CalWo	ORKs	Gene Assist		IHS	S	APS (New Cases)		Child Welfare (Placement)		Child Welfare (All Cases)	
Total Pe	rsons	363,034	100.0%	95,664	100.0%	19,620	100.0%	8,838	100.0%	24,481	100.0%	197	100.0%	1,213	100.0%	1,750	100.0%
	Female	25,834	7.1%	4,327	4.5%	2	0.0%	370	4.2%	9,606	39.2%	80	40.6%	0	0.0%	0	0.0%
Seniors (65+)	Male	17,498	4.8%	2,938	3.1%		0.0%	197	2.2%	4,323	17.7%	63	32.0%	0	0.0%	0	0.0%
(00.7)	Undefined	2	0.0%	0	0.0%	0	0.0%	0	0.0%	0	0.0%	14	7.1%	0	0.0%	0	0.0%
	Female	114,815	31.6%	29,222	30.5%	2,566	13.1%	3,025	34.2%	5,359	21.9%	18	9.1%	235	19.4%	215	12.3%
Adults (18-64)	Male	91,691	25.3%	19,239	20.1%	651	3.3%	5,246	59.4%	4,107	16.8%	19	9.6%	140	11.5%	135	7.7%
,	Undefined	7	0.0%	0	0.0%	0	0.0%	0	0.0%	0	0.0%	3	1.5%	0	0.0%	0	0.0%
Children	Female	55,593	15.3%	20,039	20.9%	8,235	42.0%	0	0.0%	347	1.4%	0	0.0%	387	31.9%	673	38.5%
(0-17)	Male	57,592	15.9%	19,899	20.8%	8,160	41.6%	0	0.0%	739	3.0%	0	0.0%	451	37.2%	726	41.5%
. ,	Undefined	2	0.0%	0	0.0%	0	0.0%	0	0.0%	0	0.0%	0	0.0%	0	0.0%	1	0.1%
Ethnicity		363,034	100.0%	95,664	100.0%	19,620	100.0%	8,838	100.0%	24,481	100.0%	197	100.0%	.0% 1,213 100.0%		1,750	100.0%
API*		90,419	24.9%	14,305	15.0%	1,269	6.5%	724	8.2%	9,606	39.2%	19	9.6%	59	4.9%	97	5.5%
Black		62,201	17.1%	29,675	31.0%	8,523	43.4%	4,505	51.0%	7,178	29.3%	36	18.3%	627	51.7%	838	47.9%
Hispanic		117,081	32.3%	25,646	26.8%	5,737	29.2%	907	10.3%	2,348	9.6%	7	3.6%	54	4.5%	82	4.7%
Native An	nerican	962	0.3%	372	0.4%	58	0.3%	58	0.7%	65	0.3%	0	0.0%	12	1.0%	19	1.1%
White		92,176	25.4%	25,662	26.8%	4,033	20.6%	2,642	29.9%	3,275	13.4%	46	23.4%	339	27.9%	520	29.7%
Other		195	0.1%	4	0.0%	0	0.0%	2	0.0%	2,009	8.2%	89	45.2%	122	10.1%	194	11.1%
Languag	e	363,034	100.0%	95,664	100.0%	19,620	100.0%	8,838	100.0%	24,481	100.0%	197	100.0%	1,213	100.0%	1,750	100.0%
English		229,775	63.3%	71,526	74.8%	16,066	81.9%	8,202	92.8%	13,425	54.8%	125	63.5%	1,102	90.8%	1,571	89.8%
Cambodia	an	556	0.2%	134	0.1%	28	0.1%	11	0.1%	251	1.0%	0	0.0%	0	0.0%	0	0.0%
Chinese		29,933	8.2%	4,234	4.4%	83	0.4%	205	2.3%	4,709	19.2%	8	4.1%	1	0.1%	4	0.2%
Farsi		1,695	0.5%	574	0.6%	151	0.8%	22	0.2%	985	4.0%	0	0.0%	2	0.2%	4	0.2%
Other		9,659	2.7%	2,630	2.7%	542	2.8%	155	1.8%	1,607	6.6%	55	27.9%	11	0.9%	17	1.0%
Other Asi	an	3,965	1.1%	564	0.6%	24	0.1%	43	0.5%	1,046	4.3%	2	1.0%	2	0.2%	2	0.1%
Spanish		78,746	21.7%	13,894	14.5%	2,629	13.4%	134	1.5%	1,505	6.1%	6	3.0%	95	7.8%	152	8.7%
Vietname	se	8,705	2.4%	2,108	2.2%	97	0.5%	66	0.7%	953	3.9%	1	0.5%	0	0.0%	0	0.0%

		Medi-Cal		CalFresh		CalWORKs		General Assistance		IHSS		Child Welfare	
		# of Clients	% of Clients	# of Clients	% of Clients	# of Clients	% of Clients	# of Clients	% of Clients	# of Clients	% of Clients	# of Clients	% of Clients
Total Pers	sons	363,034	100.0%	95,664	100.0%	19,620	100.0%	8,838	100.0%	24,481	100.0%	1,716	100.0%
North	Alameda	13,121	3.6%	3,017	3.2%	507	2.6%	175	2.0%	908	3.7%	38	2.2%
County	Albany	2,719	0.7%	520	0.5%	89	0.5%	8	0.1%	66	0.3%	3	0.2%
	Berkeley	13,884	3.8%	4,655	4.9%	524	2.7%	461	5.2%	1,255	5.1%	36	2.1%
	Emeryville	2,312	0.6%	573	0.6%	89	0.5%	52	0.6%	191	0.8%	5	0.3%
	Oakland	142,855	39.4%	47,179	49.3%	10,694	54.5%	5,537	62.6%	10,908	44.6%	446	26.0%
	Piedmont	478	0.1%	48	0.1%	5	0.0%	5	0.1%	38	0.2%	4	0.2%
Tri-City	Fremont	30,743	8.5%	5,824	6.1%	938	4.8%	435	4.9%	2,449	10.0%	72	4.2%
	Newark	8,627	2.4%	1,620	1.7%	323	1.6%	84	1.0%	590	2.4%	9	0.5%
	Union City	15,215	4.2%	2,904	3.0%	565	2.9%	137	1.6%	1,194	4.9%	25	1.5%
Central	Castro Valley	8,486	2.3%	1,676	1.8%	285	1.5%	97	1.1%	490	2.0%	40	2.3%
County	Hayward	55,788	15.4%	13,233	13.8%	2,794	14.2%	1,086	12.3%	2,942	12.0%	165	9.6%
	San Leandro	30,884	8.5%	7,317	7.6%	1,401	7.1%	345	3.9%	1,769	7.2%	94	5.5%
	San Lorenzo	6,961	1.9%	1,445	1.5%	233	1.2%	73	0.8%	410	1.7%	24	1.4%
Tri-Valley	Dublin	5,569	1.5%	1,099	1.1%	203	1.0%	41	0.5%	428	1.7%	22	1.3%
	Livermore	11,027	3.0%	2,327	2.4%	441	2.2%	150	1.7%	439	1.8%	38	2.2%
	Pleasanton	5,722	1.6%	793	0.8%	145	0.7%	49	0.6%	352	1.4%	11	0.6%
Other	Other	8,643	2.4%	1,434	1.5%	384	2.0%	103	1.2%	52	0.2%	684	39.9%

These are individuals receiving aid from one or more county programs, listed by city of residence. This total does not include Adult & Aging nor add up to the total of all seven programs because individuals may be enrolled in several programs.

Definition of Terms

CalWORKs

Two Parent Families: Families with children living in the home with two non-disabled, natural or adoptive parents.

Non-Needy Caretaker: Families with children living in the home whose natural or adoptive parents are ineligible or excluded from receiving assistance.

Temporary Assistance for Needy Families (TANF) Timed-Out: Families with children living in the home whose parents are ineligible to receive assistance because an adult head-of-household or spouse of a head-of-household has received federal TANF assistance for total of 48 cumulative months.

Child-Only: Families with children living in the home whose parents are ineligible to receive assistance.

Total Clients in Welfare to Work: All active CalWORKs adults who have been registered into the Welfare to Work (WTW) program. WTW is the mandatory employment and training program for CalWORKs adults. Clients must register for WTW unless exempted for a condition that prevents them from working. Not all registered WTW clients are actively engaged in the program, as they may be scheduled for activities that have not yet begun, between activities, or non-compliant prior to sanction.

Subsidized Work and Community Experience: Includes public or private sector employment under the close supervision of the activity provider that helps provide basic job skills and can help lead to eventual unsubsidized employment.

Paying Jobs: Includes unsubsidized and subsidized, public and private sector jobs and self-employment.

CalFresh

Non-Assistance CalFresh Individuals: Client receives CalFresh assistance but does not receive a monthly cash grant under the California Work Opportunity and Responsibility to Kids (CalWORKs) program or other state-funded program.

All CalFresh Individuals: All clients receiving CalFresh.

Non-Assistance CalFresh Caseloads: Cases where the household receives CalFresh only and do not receive CalWORKs or General Assistance.

All CalFresh Caseloads: All cases receiving CalFresh.

Child Welfare

THP+FC: Transitional Housing Program plus Foster Care, which provides supportive housing for older teens and non-minor dependents.

Non-Minor Dependents: Youth ages 18-20 in Extended Foster Care under AB12.

SILP: Supervised Independent Living Placement.

Guardian Home: Placement with court-appointed legal guardian.

Relative/NREFM: Relative/Non-Relative Extended Family Member.

Group Home: 24-Hour staffed residential and/or treatment facility for foster youth.

Foster Family Home: County licensed foster care home.

Foster Family Agency Home: Foster home certified by a Foster Family Agency.

STRTP: Short Term Residential Treatment Program.