# ALAMEDA COUNTY Social Services Agency January 2019 MONTHLY REPORT



### **Our Mission**

To promote the economic and social well-being of individuals, families, neighborhoods and communities.

Our agency serves one in four Alameda County residents, totaling approximately 390,000 people. We work collectively and in partnership with over 150 organizations to serve the needs of the community.



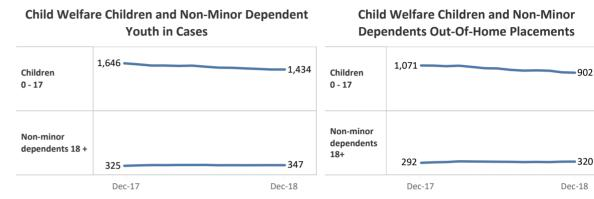


Data in this report represent estimates of service delivery units and summary counts. All the service delivery units speak to efforts made in December 2018 unless otherwise specified. Actual counts may vary from 0% to 5% from similarly published reports.

# Child Welfare

Child We		% Difference	
2017	December	2.0K	-9.6%
2018	December	<b>1.8</b> K	-9.0%

Child Welfare (CW) provides services to improve the lives of children and families in Alameda County by serving children and youth who have experienced, or are at risk of experiencing, abuse or neglect.



### Child Welfare Children 0 - 17 in Placement by Placement Type

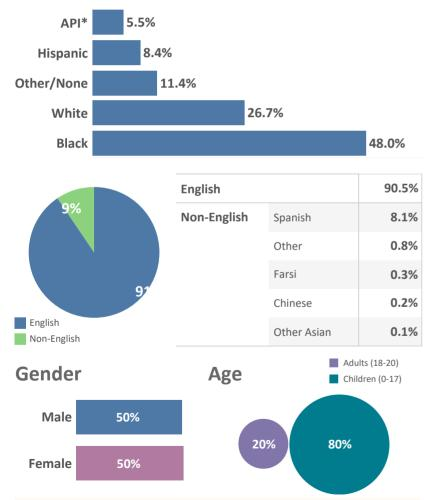
Relative/ NREFM	46.6%	48.8%
Foster Family Agency	27.3%	24.3%
Guardian Home	13 3%	15.0%
	13.370	
Group Home/STRTP	12.3% ————	11.0%
ТНР		
	0.5%	1.0%
Foster Family Home	0.1%	0.1%
SILP		
	0.1%0.1%	
	Dec-17	Dec-18

### AB 12: Child Welfare Non-Minor Dependent Youth 18+ in Placement by Placement Type

Foster Family Agency		
	7.2%	7.5%
Group Home/STRTP	8.2%	7.5%
Guardian Home	6.2%	6.6%
Relative/ NREFM		
	5.1%	4.4%
SILP	27.7%	29.7%
ТНР	45.5%	44.4%
	Dec-17	Dec-18

Data in this report represent estimates of service delivery units and summary counts. Actual counts may vary from 0% to 5% from similarly published reports.

### Ethnicity and Language

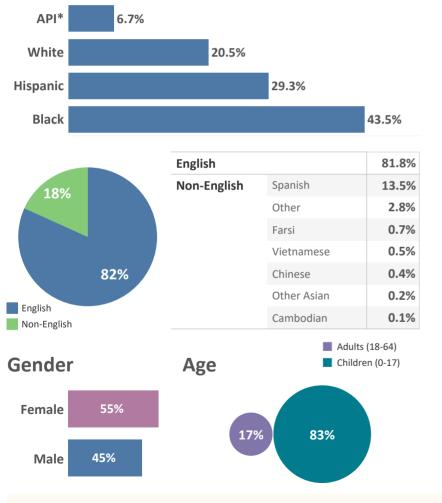


# CalWORKs

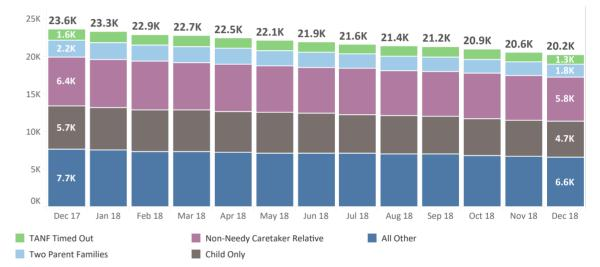
CalWOR	Ks Caseload	% Difference				
2017	December	11.4K	-14.4%			
2018	December	9.7K	-14.4%			

The California Work Opportunity and Responsibility to Kids (CalWORKs) Program provides time-limited cash aid, employment assistance and employment support services to eligible adults with children. Welfare to Work (WTW) is the mandatory employment and training program for CalWORKs adults. Clients must register for WTW unless exempted for a condition that prevents them from working.

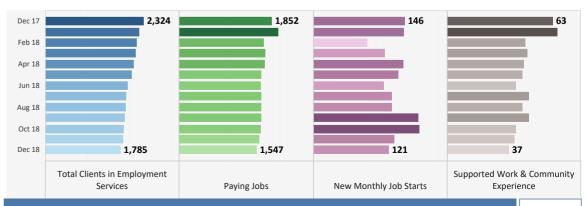
### **Ethnicity and Language**



CalWORKs Individuals by Case Type



### Welfare to Work Individuals

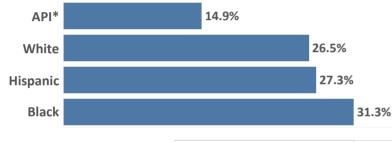


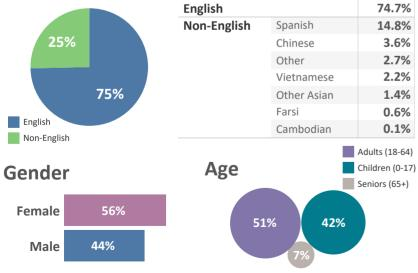
Data in this report represent estimates of service delivery units and summary counts. Actual counts may vary from 0% to 5% from similarly published reports.

# CalFresh

CalFre	% Difference		
2017	December	57.0K	E 0%
2018	December	53.6K	-5.9%
NA Ca	IFresh Caseload		% Difference
2017	December	51.0K	F 10/
2018	December	48.4K	-5.1%

### **Ethnicity and Language**

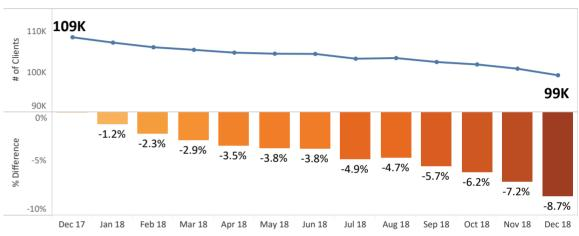




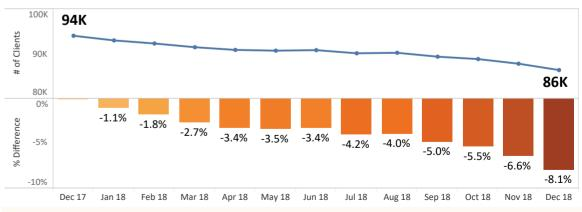
Data in this report represent estimates of service delivery units and summary counts. Actual counts may vary from 0% to 5% from similarly published reports.

CalFresh (formerly known as Food Stamps) is California's version of the federal Supplemental Nutrition Assistance Program (SNAP). The CalFresh Program helps to improve the health and well-being of qualified households and individuals by providing them a means to meet their nutritional needs.





### Non-Assistance (NA) CalFresh Individuals

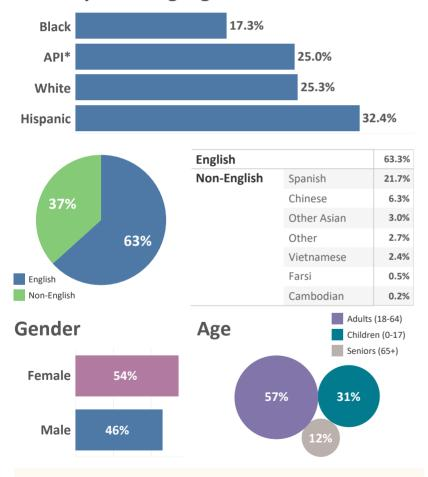


% change/difference is calculated relative to the first month in the observed year.

# Medi-Cal

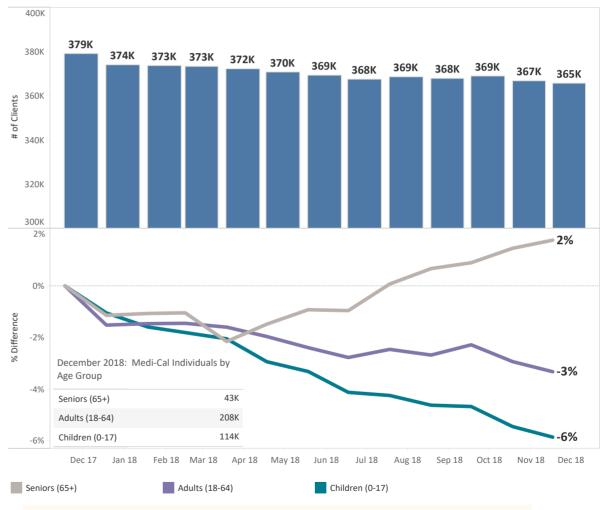
Medi-	Cal Caseload	% Difference	
2017	December	209.3K	-2.9%
2018	December	203.2K	-2.9%

Ethnicity and Language



Medi-Cal provides coverage for comprehensive medical services for low-income children, families, seniors, and persons with disabilities.





% change/difference is calculated relative to the first month in the observed year.

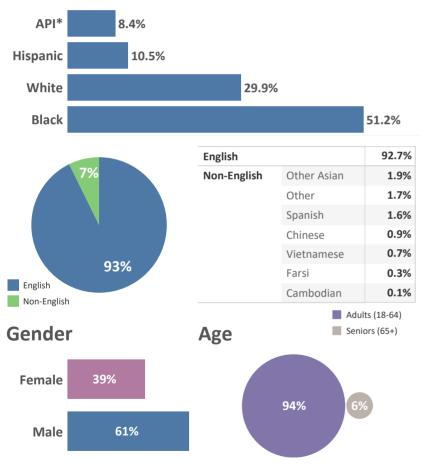
Data in this report represent estimates of service delivery units and summary counts. Actual counts may vary from 0% to 5% from similarly published reports. Reported numbers and percents shown here correspond to Medi-Cal clients enrolled by SSA.

# **General Assistance**

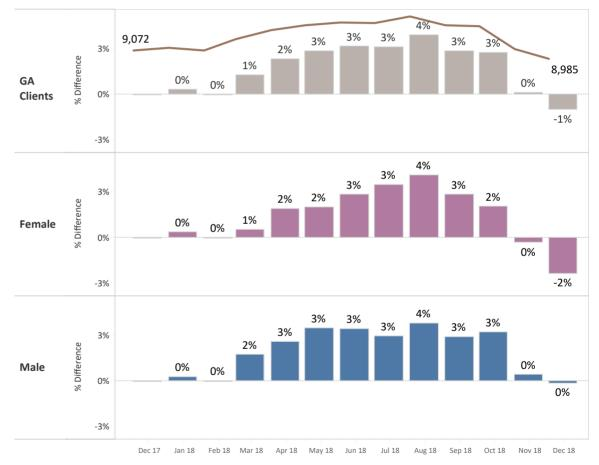
GA Ca	iseload		% Difference
2017	December	8.9K	-0.4%
2018	December	8.9K	-0.4%

General Assistance (GA) provides cash aid to indigent adults and emancipated minors who are legal residents of Alameda County and who have no other means of support.

### **Ethnicity and Language**



### **General Assistance Individuals**



% change/difference is calculated relative to the first month in the observed year.

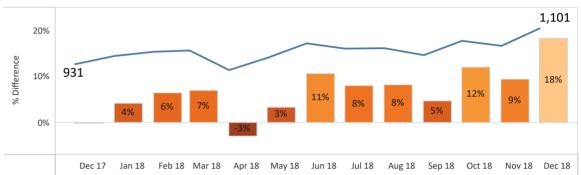
Data in this report represent estimates of service delivery units and summary counts. Actual counts may vary from 0% to 5% from similarly published reports.

# **Adult Protective Services**

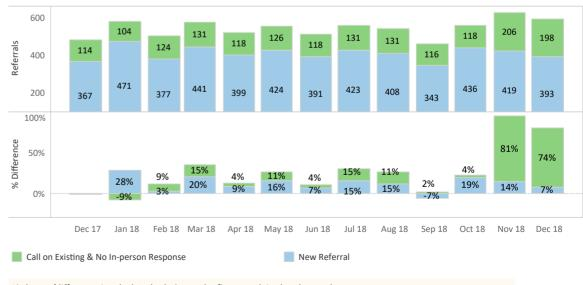
APS Case	eload		% Difference	
2017	December	931	+18.3%	
2018	December	1,101	T10.3/0	

Alameda County Division of Adult Protection (DAP) consists of Adult Protective Services (APS), Office of the Public Guardian-Conservator (PG/PC), and the Public Administrator's Office (PA). Together these programs provide a continuum of services that form a safety net for vulnerable adults.





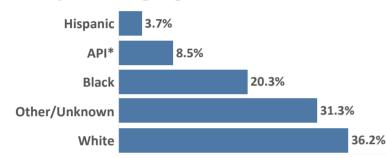


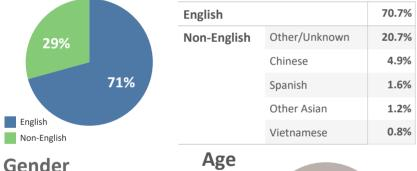


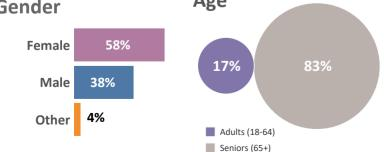
### % change/difference is calculated relative to the first month in the observed year.

Definitions of terms appear on the last page \*Asian/Pacific Islander

### **Ethnicity and Language**







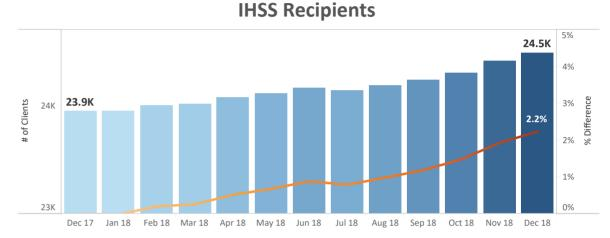
Data in this report represent estimates of service delivery units and summary counts. Actual counts may vary from 0% to 5% from similarly published reports.

# In-Home Supportive Services

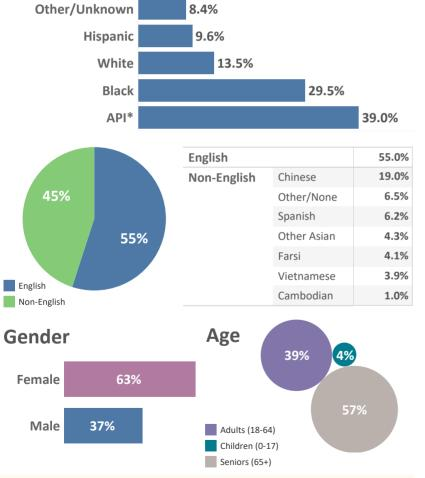
### January 2019

IHSS Caseload	% Difference			
2017	December	23.9K	+2.2%	
2018	December	24.5K	+2.2%	

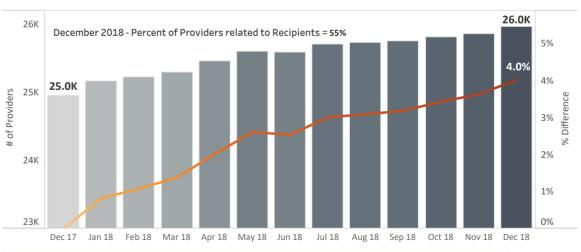
IHSS provides in-home care for the elderly and persons with disabilities to support them in their own homes and communities, rather than placing them in more restrictive and expensive institutional care settings.



### **Ethnicity and Language**



**IHSS Providers** 



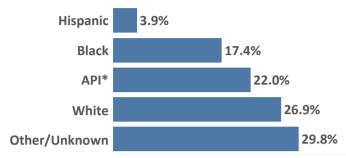
% change/difference is calculated relative to the first month in the observed year.

Data in this report represent estimates of service delivery units and summary counts. Actual counts may vary from 0% to 5% from similarly published reports.

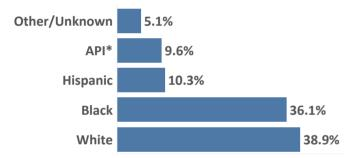
# Area Agency on Aging

### January 2019

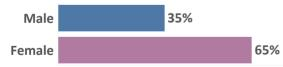
### **Ethnicity - Congregate Meals**



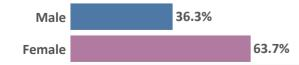
### **Ethnicity - Home Delivered Meals**



### **Gender - Congregate Meals**



### **Gender - Home Delivered Meals**



The Alameda County Area Agency on Aging (AAA) prevents isolation, premature institutionalization, abuse, and negative health outcomes for seniors. In partnership with County-based adult services programs and a wide network of community-based organizations, the AAA provides a continuum of care that is both responsive to seniors' needs and flexible in design.

### **Access to Nutritious Food**

Congregate and home delivered meals are provided to Alameda County seniors who cannot prepare or obtain nutritionally adequate meals for themselves. These meals assist clients in maintaining a nutritious diet.

### Total Individuals Served: 4,422





Definitions of terms appear on the last page \*Asian/Pacific Islander

Data in this report represent estimates of service delivery units and summary counts. Actual counts may vary from 0% to 5% from similarly published reports.

### Total

# **Demographics by Program - Individuals**

January 2019

		Medi	-Cal	CalFr	esh	CalWC	DRKs	Gene Assista	-	IHSS		APS (New	APS (New Cases) Child Welfa (All Cases)			Child Welfare (Placement)	
Total Per	sons	365,406	100.0%	99,182	100.0%	20,443	100.0%	8,985	100.0%	24,484	100.0%	246	100.0%	1,798	100.0%	1,221	100.0%
	Female	25,873	7.1%	4,353	4.4%	2	0.0%	376	4.2%	9,640	39.4%	121	49.2%	0	0.0%	0	0.0%
Seniors (65+)	Male	17,534	4.8%	2,946	3.0%	8	0.0%	208	2.3%	4,357	17.8%	74	30.1%	0	0.0%	0	0.0%
(00.)	Undefined	0	0.0%	0	0.0%	0	0.0%	0	0.0%	0	0.0%	10	4.1%	0	0.0%	0	0.0%
	Female	115,656	31.7%	30,313	30.6%	2,718	13.3%	3,122	34.7%	5,342	21.8%	22	8.9%	225	12.5%	202	16.5%
Adults (18-64)	Male	92,331	25.3%	19,926	20.1%	682	3.3%	5,279	58.8%	4,090	16.7%	19	7.7%	139	7.7%	118	9.7%
()	Undefined	8	0.0%	1	0.0%	0	0.0%	0	0.0%	0	0.0%	0	0.0%	0	0.0%	0	0.0%
Children	Female	55,940	15.3%	20,864	21.0%	8,545	41.8%	0	0.0%	337	1.4%	0	0.0%	680	37.8%	425	34.8%
(0-17)	Male	58,062	15.9%	20,779	21.0%	8,488	41.5%	0	0.0%	718	2.9%	0	0.0%	753	41.9%	476	39.0%
(- <i>i</i>	Undefined	2	0.0%	0	0.0%	0	0.0%	0	0.0%	0	0.0%	0	0.0%	1	0.1%	0	0.0%
Ethnicity		365,406	100.0%	99,183	100.0%	20,443	100.0%	8,985	100.0%	24,484	100.0%	246	100.0%	1,798	100.0%	1,222	100.0%
API*		91,077	24.9%	14,751	14.9%	1,372	6.7%	746	8.3%	9,549	39.0%	21	8.5%	98	5.5%	59	4.8%
Black		62,838	17.2%	30,914	31.2%	8,856	43.3%	4,569	50.9%	7,216	29.5%	50	20.3%	859	47.8%	628	51.4%
Hispanic		118,006	32.3%	26,959	27.2%	5,966	29.2%	940	10.5%	2,353	9.6%	9	3.7%	151	8.4%	79	6.5%
Native An	nerican	962	0.3%	384	0.4%	61	0.3%	56	0.6%	67	0.3%	0	0.0%	23	1.3%	13	1.1%
White		92,309	25.3%	26,170	26.4%	4,187	20.5%	2,673	29.7%	3,299	13.5%	89	36.2%	477	26.5%	327	26.8%
Other		214	0.1%	5	0.0%	1	0.0%	1	0.0%	2,000	8.2%	77	31.3%	190	10.6%	116	9.5%
Languag	2	365,406	100.0%	99,183	100.0%	20,443	100.0%	8,985	100.0%	24,484	100.0%	246	100.0%	1,798	100.0%	1,222	100.0%
English	-	231,270	63.3%	74,048	74.7%	16,716	81.8%	8,330	92.7%	13,465	55.0%	174	70.7%	1,628	90.5%	1,125	92.1%
Cambodia	n	555	0.2%	133	0.1%	26	0.1%	13	0.1%	249	1.0%	0	0.0%	0	0.0%	0	0.0%
Chinese		30,021	8.2%	4,355	4.4%	97	0.5%	212	2.4%	4,662	19.0%	14	5.7%	3	0.2%	2	0.2%
Farsi		1,720	0.5%	584	0.6%	151	0.7%	25	0.3%	1,002	4.1%	0	0.0%		0.3%	3	0.2%
Other		9,714	2.7%	2,659	2.7%	563	2.8%	154	1.7%	1,593	6.5%	51	20.7%	14	0.8%	10	0.8%
Other Asia	an	4,024	1.1%	576	0.6%	29	0.1%	46	0.5%	1,058	4.3%	1	0.4%	2	0.1%	2	0.2%
Spanish		79,365	21.7%	14,668	14.8%	2,750	13.5%	143	1.6%	1,510	6.2%	4	1.6%	146	8.1%	80	6.5%
Vietname	se	8,737	2.4%	2,160	2.2%	111	0.5%	62	0.7%	945	3.9%	2	0.8%	0	0.0%	0	0.0%

Data in this report represent estimates of service delivery units and summary counts. Actual counts may vary from 0% to 5% from similarly published reports.

## Individuals by Program and City of Residence

		Medi	-Cal	CalF	resh	CalWo	CalWORKs		General Assistance		IHSS		Child Welfare	
		# of Clients	% of Clients	# of Clients	% of Clients	# of Clients	% of Clients							
Total Pers	Total Persons		100.0%	99,182	100.0%	20,443	100.0%	8,985	100.0%	24,484	100.0%	1,783	100.0%	
North	Alameda	13,168	3.6%	3,113	3.1%	546	2.7%	186	2.1%	897	3.7%	34	1.9%	
County	Albany	2,741	0.8%	569	0.6%	95	0.5%	11	0.1%	70	0.3%	3	0.2%	
	Berkeley	13,951	3.8%	4,780	4.8%	520	2.5%	479	5.3%	1,265	5.2%	33	1.9%	
	Emeryville	2,333	0.6%	617	0.6%	100	0.5%	61	0.7%	193	0.8%	6	0.3%	
	Oakland	143,750	39.3%	48,971	49.4%	11,211	54.8%	5,598	62.3%	10,903	44.5%	479	26.9%	
	Piedmont	501	0.1%	53	0.1%	6	0.0%	7	0.1%	39	0.2%	6	0.3%	
Tri-City	Fremont	31,038	8.5%	6,106	6.2%	1,008	4.9%	428	4.8%	2,443	10.0%	76	4.3%	
	Newark	8,758	2.4%	1,696	1.7%	317	1.6%	89	1.0%	585	2.4%	17	1.0%	
	Union City	15,345	4.2%	2,913	2.9%	531	2.6%	133	1.5%	1,205	4.9%	30	1.7%	
Central	Castro Valley	8,634	2.4%	1,713	1.7%	292	1.4%	98	1.1%	493	2.0%	33	1.9%	
County	Hayward	56,125	15.4%	13,790	13.9%	2,926	14.3%	1,124	12.5%	2,938	12.0%	176	9.9%	
	San Leandro	31,114	8.5%	7,611	7.7%	1,468	7.2%	347	3.9%	1,788	7.3%	89	5.0%	
	San Lorenzo	7,002	1.9%	1,559	1.6%	245	1.2%	73	0.8%	409	1.7%	23	1.3%	
Tri-Valley	Dublin	5,521	1.5%	1,109	1.1%	223	1.1%	43	0.5%	420	1.7%	12	0.7%	
	Livermore	11,209	3.1%	2,456	2.5%	455	2.2%	162	1.8%	444	1.8%	39	2.2%	
	Pleasanton	5,761	1.6%	815	0.8%	151	0.7%	52	0.6%	345	1.4%	13	0.7%	
Other	Other	8,455	2.3%	1,311	1.3%	349	1.7%	94	1.0%	47	0.2%	714	40.0%	

Data in this report represent estimates of service delivery units and summary counts. Actual counts may vary from 0% to 5% from similarly published reports.

These are individuals receiving aid from one or more county programs, listed by city of residence. This total does not include Adult & Aging nor add up to the total of all seven programs because individuals may be enrolled in several programs.

Page 10

### CalWORKs

**Two Parent Families:** Families with children living in the home with two non-disabled, natural or adoptive parents.

**Non-Needy Caretaker:** Families with children living in the home whose natural or adoptive parents are ineligible or excluded from receiving assistance.

**Temporary Assistance for Needy Families (TANF) Timed-Out:** Families with children living in the home whose parents are ineligible to receive assistance because an adult head-of-household or spouse of a head-of-household has received federal TANF assistance for total of 48 cumulative months.

**Child-Only:** Families with children living in the home whose parents are ineligible to receive assistance.

**Total Clients in Welfare to Work:** All active CalWORKs adults who have been registered into the Welfare to Work (WTW) program. WTW is the mandatory employment and training program for CalWORKs adults. Clients must register for WTW unless exempted for a condition that prevents them from working. Not all registered WTW clients are actively engaged in the program, as they may be scheduled for activities that have not yet begun, between activities, or non-compliant prior to sanction.

**Subsidized Work and Community Experience:** Includes public or private sector employment under the close supervision of the activity provider that helps provide basic job skills and can help lead to eventual unsubsidized employment.

**Paying Jobs:** Includes unsubsidized and subsidized, public and private sector jobs and self-employment.

### CalFresh

**Non-Assistance CalFresh Individuals:** Client receives CalFresh assistance but does not receive a monthly cash grant under the California Work Opportunity and Responsibility to Kids (CalWORKs) program or other state-funded program.

All CalFresh Individuals: All clients receiving CalFresh.

**Non-Assistance CalFresh Caseloads:** Cases where the household receives CalFresh only and do not receive CalWORKs or General Assistance.

All CalFresh Caseloads: All cases receiving CalFresh.

### **Child Welfare**

**THP+FC:** Transitional Housing Program plus Foster Care, which provides supportive housing for older teens and non-minor dependents.

Non-Minor Dependents: Youth ages 18-20 in Extended Foster Care under AB12.

SILP: Supervised Independent Living Placement.

Guardian Home: Placement with court-appointed legal guardian.

Relative/NREFM: Relative/Non-Relative Extended Family Member.

Group Home: 24-Hour staffed residential and/or treatment facility for foster youth.

Foster Family Home: County licensed foster care home.

Foster Family Agency Home: Foster home certified by a Foster Family Agency.