ALAMEDA COUNTY **Social Services Agency** August 2019 MONTHLY REPORT



Our Mission

To promote the economic and social well-being of individuals, families, neighborhoods and communities.

Our agency serves one in four Alameda County residents, totaling approximately 393,000 people. We work collectively and in partnership with over 150 organizations to serve the needs of the community.





Data in this report represent estimates of service delivery units and summary counts. All the service delivery units speak to efforts made in July 2019 unless otherwise specified. Actual counts may vary from 0% to 5% from similarly published reports.

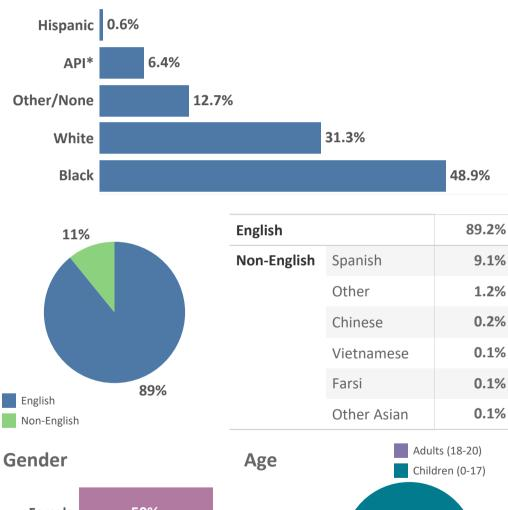
Child Welfare

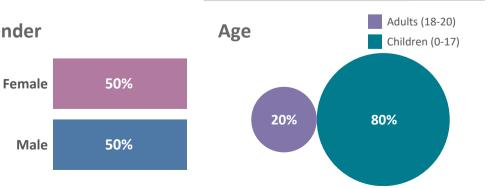
915

Jul-19

Child Wel	fare Caseload		% Difference
2018	July	1.8K	-6.6%
2019	July	1.7K	-0.0%

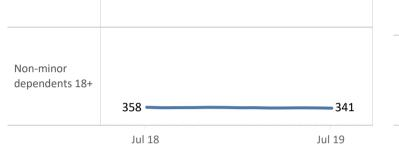
Ethnicity and Language



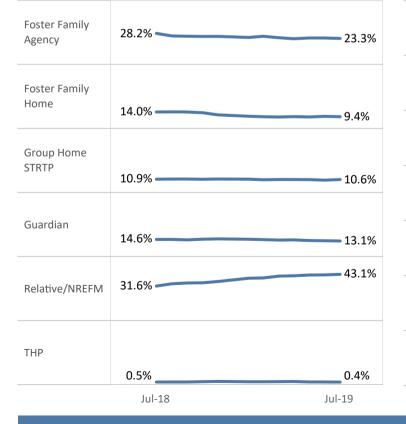


Data in this report represent estimates of service delivery units and summary counts. Actual counts may vary from 0% to 5% from similarly published reports.





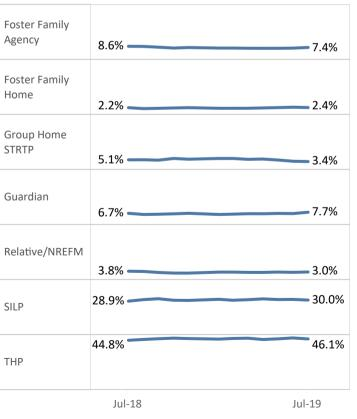
Child Welfare Children 0 - 17 in Placement by Placement Type



Children 0 - 17 Non-minor dependents 18+ 315 ______297

AB 12: Child Welfare Non-Minor Dependent Youth 18+ in Placement by Placement Type

Jul-18



Definitions of terms appear on the last page

*Asian/Pacific Islander

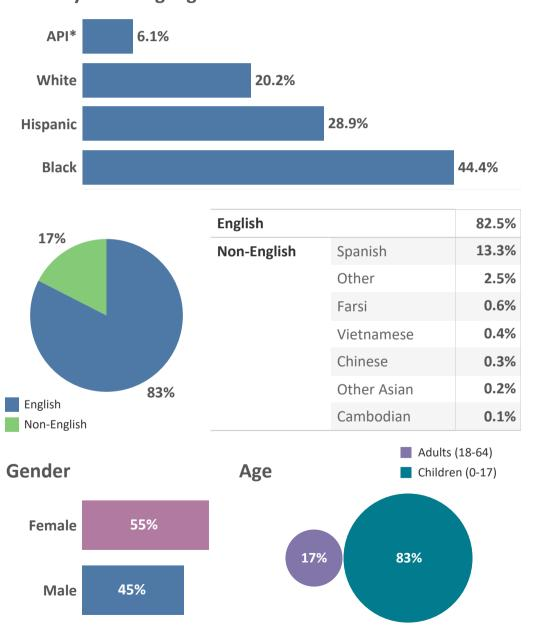
CalWORKs

August 2019

CalWOR	(s Caseload	% Difference	
2018	July	10.4K	-12.6%
2019	July	9.1K	-12.0%

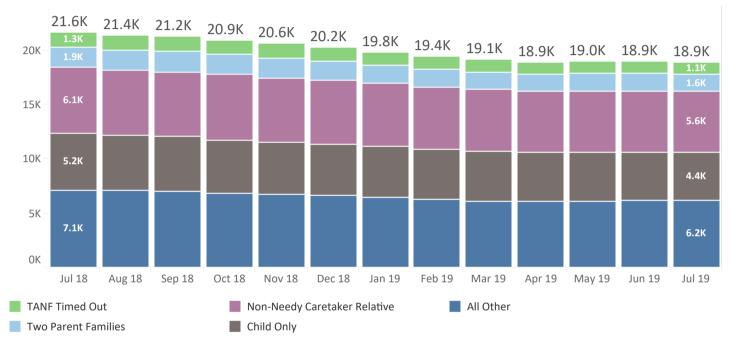
The California Work Opportunity and Responsibility to Kids (CalWORKs) Program provides time-limited cash aid, employment assistance and employment support services to eligible adults with children. Welfare to Work (WTW) is the mandatory employment and training program for CalWORKs adults. Clients must register for WTW unless exempted for a condition that prevents them from working.

Ethnicity and Language

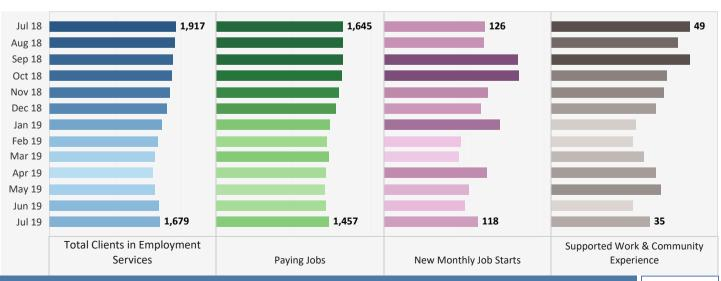


Data in this report represent estimates of service delivery units and summary counts. Actual counts may vary from 0% to 5% from similarly published reports.

CalWORKs Individuals by Case Type



Welfare to Work Individuals



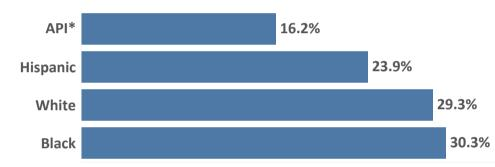
Definitions of terms appear on the last page

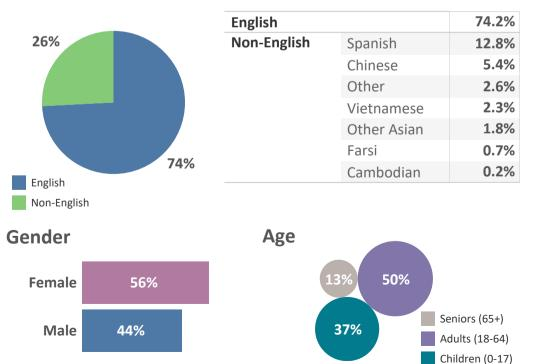
*Asian/Pacific Islander

CalFresh

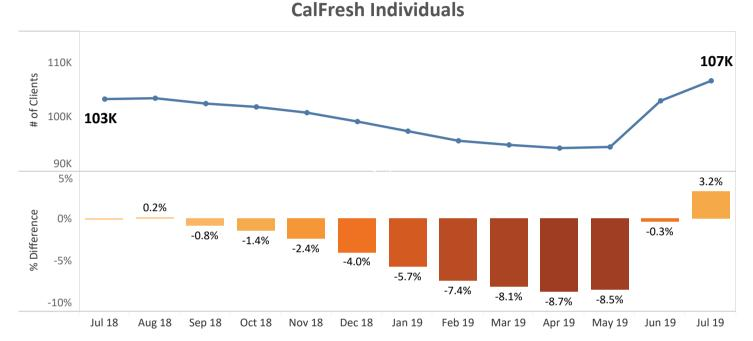
CalFres	n Caseload	% Difference			
2018	July	+12.2%			
2019	July	ΤΙΖ.Ζ /0			
NA CalF	resh Caseload	% Difference			
2018	July	49.5K	+15.1%		
2019	July	57.0K	+13.1%		

Ethnicity and Language

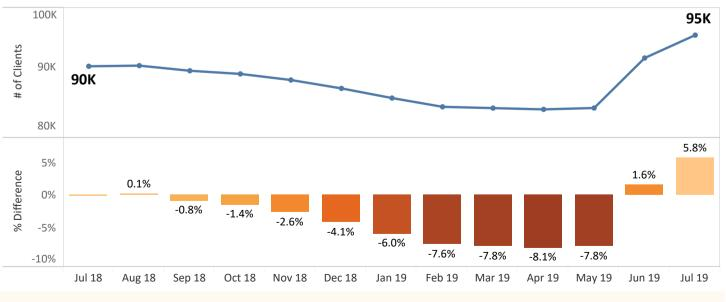




Data in this report represent estimates of service delivery units and summary counts. Actual counts may vary from 0% to 5% from similarly published reports. CalFresh (formerly known as Food Stamps) is California's version of the federal Supplemental Nutrition Assistance Program (SNAP). The CalFresh program helps to improve the health and well-being of qualified households and individuals by providing them a means to meet their nutritional needs.



Non-Assistance (NA) CalFresh Individuals



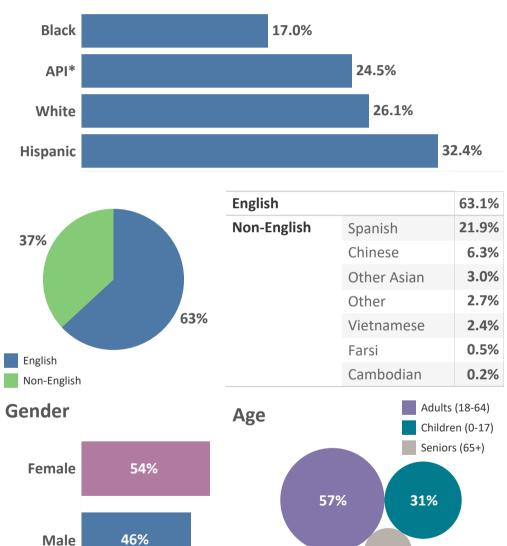
% change/difference is calculated relative to the first month in the observed year.

Definitions of terms appear on the last page. *Asian/Pacific Islander

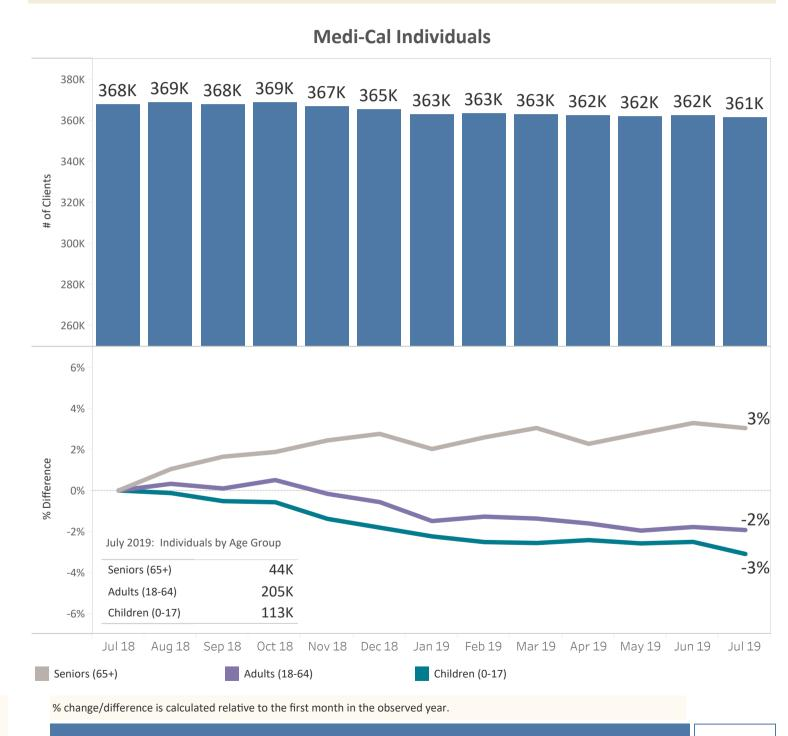
Medi-Cal

Medi-Ca	l Caseload	% Difference	
2018	July	203.0K	-0.7%
2019	July	201.6K	-0.7 /0

Ethnicity and Language



Medi-Cal provides coverage for comprehensive medical services for low-income children, families, seniors, and persons with disabilities.



Data in this report represent estimates of service delivery units and summary counts. Actual counts may vary from 0% to 5% from similarly published reports. Reported numbers and percents shown here correspond to Medi-Cal clients enrolled by SSA.

12%

General Assistance

7.7%

10.6%

Ethnicity and Language

API*

Hispanic

White

Black

7%

GA Casel	oad	% Difference	
2018	July	9.2K	-1.2%
2019	July	9.1K	-1.270

31.2%

Other Asian

Other

Spanish

Chinese

Farsi

Vietnamese

Cambodian

English

Non-English

51.0%

93.1%

1.8%

1.5%

1.6%

0.9%

0.7%

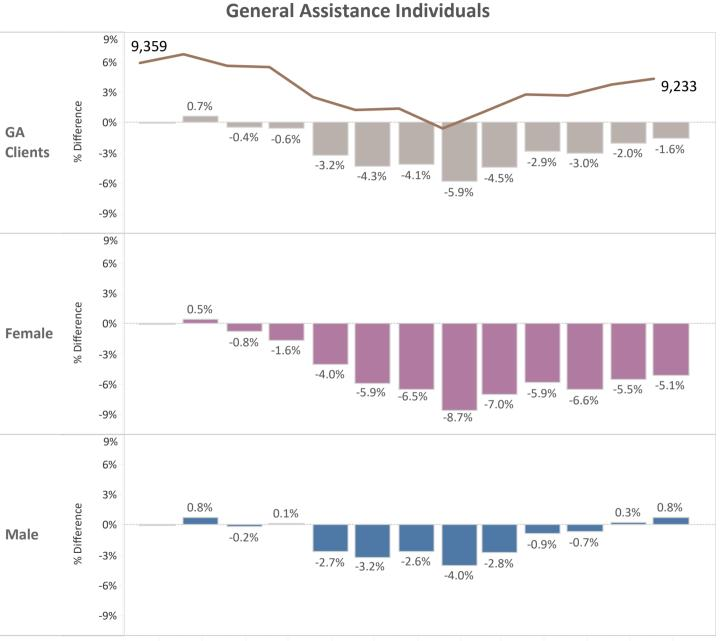
0.2%

0.1%

Adults (18-64)

Seniors (65+)

General Assistance (GA) provides cash aid to indigent adults and emancipated minors who are legal residents of Alameda County and who have no other means of support.



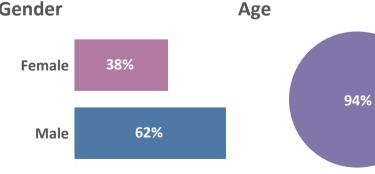
Jul 18 Aug 18 Sep 18 Oct 18 Nov 18 Dec 18 Jan 19 Feb 19 Mar 19 Apr 19 May 19 Jun 19 Jul 19

% change/difference is calculated relative to the first month in the observed year.

93%







Data in this report represent estimates of service delivery units and summary counts. Actual counts may vary from 0% to 5% from similarly published reports.

Definitions of terms appear on the last page *Asian/Pacific Islander

Adult Protective Services

August 2019

APS Caseload		% Difference	
2018	July	1,005	+28.6%
2019	July	1,292	720.0%

Alameda County Division of Adult Protection (DAP) consists of Adult Protective Services (APS), Office of the Public Guardian-Conservator (PG/PC), and the Public Administrator's Office (PA). Together these programs provide a continuum of services that form a safety net for vulnerable adults.

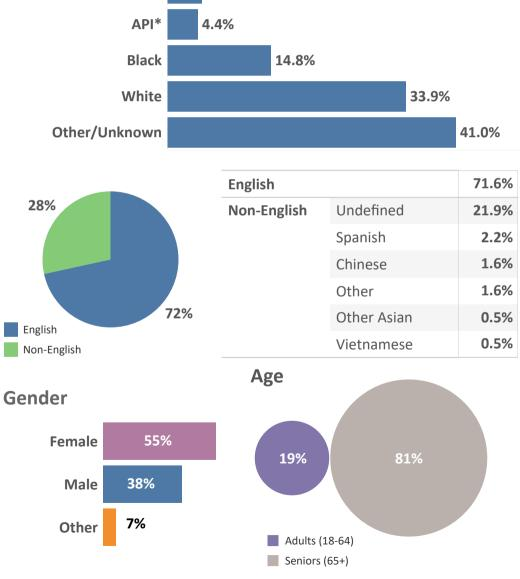






% change/difference is calculated relative to the first month in the observed year.





Data in this report represent estimates of service delivery units and summary counts. Actual counts may vary from 0% to 5% from similarly published reports.

Definitions of terms appear on the last page *Asian/Pacific Islander

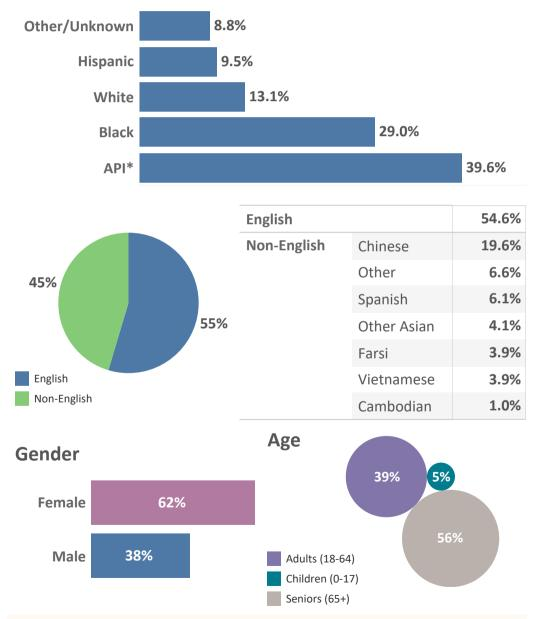
APS Referrals

Page 6

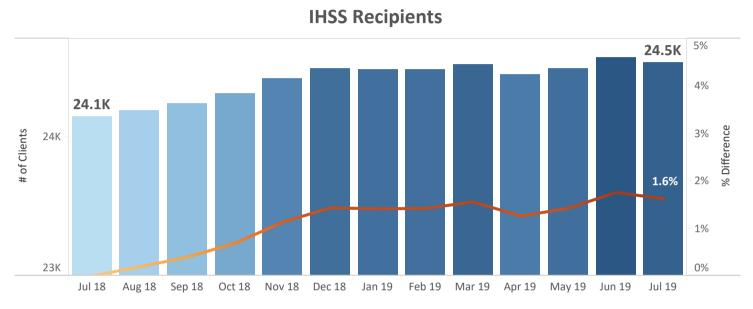
In-Home Supportive Services

IHSS Caseloa	d		% Difference
2018	July	24.1 K	+1.6%
2019	July	24.5K	+1.0 %

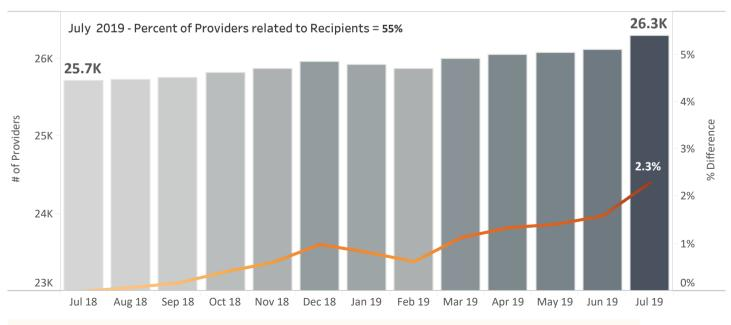
Ethnicity and Language



IHSS provides in-home care for the elderly and persons with disabilities to support them in their own homes and communities, rather than placing them in more restrictive and expensive institutional care settings.



IHSS Providers



% change/difference is calculated relative to the first month in the observed year.

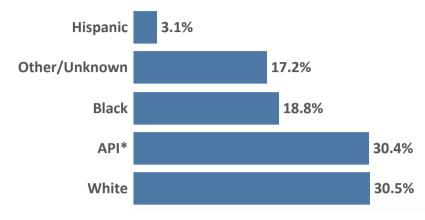
Data in this report represent estimates of service delivery units and summary counts. Actual counts may vary from 0% to 5% from similarly published reports.

Definitions of terms appear on the last page *Asian/Pacific Islander

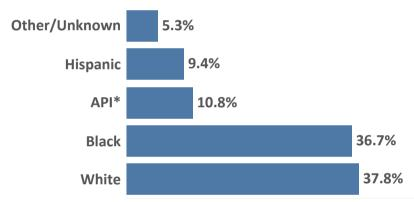
Area Agency on Aging

August 2019

Ethnicity - Congregate Meals



Ethnicity - Home Delivered Meals



Gender - Congregate Meals



Gender - Home Delivered Meals



The Alameda County Area Agency on Aging (AAA) prevents isolation, premature institutionalization, abuse, and negative health outcomes for seniors. In partnership with County-based adult services programs and a wide network of community-based organizations, the AAA provides a continuum of care that is both responsive to seniors' needs and flexible in design.

Access to Nutritious Food

Congregate and home delivered meals are provided to Alameda County seniors who cannot prepare or obtain nutritionally adequate meals for themselves. These meals assist clients in maintaining a nutritious diet.

Total Individuals Served: 4,338



22961 242122 242 242



Data in this report represent estimates of service delivery units and summary counts. Actual counts may vary from 0% to 5% from similarly published reports.

Demographics by Program - Individuals

August 2019

		Medi	i-Cal	CalFr	esh	CalW	ORKs	General A	ssistance	IHS	S	APS (New Cases)		Child Welfare (Placement)		Child Welfare (All Cases)	
Total Persons		361,184	100.0%	106,639	100.0%	19,093	100.0%	9,233	100.0%	24,530	100.0%	183	100.0%	1,211	100.0%	1,707	100.0%
	Female	25,962	7.2%	8,261	7.7%	2	0.0%	362	3.9%	9,495	38.7%	85	46.4%	0	0.0%	0	0.0%
Seniors (65+)	Male	17,562	4.9%	5,424	5.1%	5	0.0%	203	2.2%	4,280	17.4%	54	29.5%	0	0.0%	0	0.0%
	Undefined	2	0.0%	0	0.0%	0	0.0%	0	0.0%	0	0.0%	10	5.5%	0	0.0%	0	0.0%
	Female	113,622	31.5%	31,891	29.9%	2,552	13.4%	3,159	34.2%	5,447	22.2%	16	8.7%	203	16.8%	206	12.1%
Adults (18-64)	Male	91,519	25.3%	21,938	20.6%	619	3.2%	5,508	59.7%	4,164	17.0%	16	8.7%	126	10.4%	135	7.9%
	Undefined	6	0.0%	3	0.0%	1	0.0%	1	0.0%	0	0.0%	2	1.1%	0	0.0%	0	0.0%
	Female	55,349	15.3%	19,478	18.3%	8,024	42.0%	0	0.0%	367	1.5%	0	0.0%	401	33.1%	645	37.8%
Children (0-17)	Male	57,160	15.8%	19,644	18.4%	7,890	41.3%	0	0.0%	777	3.2%	0	0.0%	481	39.7%	720	42.2%
	Undefined	2	0.0%	0	0.0%	0	0.0%	0	0.0%	0	0.0%	0	0.0%	0	0.0%	1	0.1%
Ethnicity		361,184	100.0% 106,639 100.0% 19,093 100.0% 9,233 100.0% 24,530 100.0% 183		183	100.0%	1,212	100.0%	1,707	100.0%							
ΑΡΙ*		88,367	24.5%	17,257	16.2%	1,163	6.1%	735	8.0%	9,720	39.6%	8	4.4%	68	5.6%	107	6.3%
Black		61,074	16.9%	32,361	30.3%	8,485	44.4%	4,667	50.5%	7,117	29.0%	27	14.8%	611	50.4%	817	47.9%
Hispanic		116,652	32.3%	25,438	23.9%	5,525	28.9%	940	10.2%	2,340	9.5%	9	4.9%	10	0.8%	10	0.6%
Native America	in	877	0.2%	327	0.3%	59	0.3%	46	0.5%	59	0.2%	6	3.3%	14	1.2%	25	1.5%
White		94,003	26.0%	31,248	29.3%	3,861	20.2%	2,843	30.8%	3,205	13.1%	62	33.9%	365	30.1%	523	30.6%
Other		211	0.1%	8	0.0%	0	0.0%	2	0.0%	2,089	8.5%	71	38.8%	144	11.9%	225	13.2%
Language		361,184	100.0%	106,639	100.0%	19,093	100.0%	9,233	100.0%	24,530	100.0%	183	100.0%	1,212	100.0%	1,707	100.0%
English		228,052	63.1%	79,114	74.2%	15,757	82.5%	8,600	93.1%	13,401	54.6%	131	71.6%	1,091	90.0%	1,522	89.2%
Cambodian		543	0.2%	256	0.2%	20	0.1%	10	0.1%	255	1.0%	0	0.0%	0	0.0%	0	0.0%
Chinese		29,716	8.2%	6,992	6.6%	77	0.4%	207	2.2%	4,808	19.6%	3	1.6%	0	0.0%	4	0.2%
Farsi		1,692	0.5%	709	0.7%	124	0.6%	19	0.2%	967	3.9%	0	0.0%	2	0.2%	2	0.1%
Other	Other		2.7%	2,774	2.6%	474	2.5%	140	1.5%	1,618	6.6%	43	23.5%	13	1.1%	20	1.2%
Other Asian	Other Asian		1.1%	713	0.7%	25	0.1%	40	0.4%	1,017	4.1%	1	0.5%	2	0.2%	2	0.1%
Spanish		79,107	21.9%	13,606	12.8%	2,538	13.3%	152	1.6%	1,498	6.1%	4	2.2%	103	8.5%	155	9.1%
Vietnamese		8,614	2.4%	2,475	2.3%	78	0.4%	65	0.7%	966	3.9%	1	0.5%	1	0.1%	2	0.1%

Data in this report represent estimates of service delivery units and summary counts. Actual counts may vary from 0% to 5% from similarly published reports.

Definitions of terms appear on the last page *Asian/Pacific Islander

Individuals by Program and City of Residence

		Medi-Cal		CalFresh		CalWORKs		General Assistance		IHSS		Child Welfare	
		# of Clients	% of Clients	# of Clients	% of Clients	# of Clients	% of Clients	# of Clients	% of Clients	# of Clients	% of Clients	# of Clients	% of Clients
Total Persons		361,184	100.0%	106,639	100.0%	19,093	100.0%	9,233	100.0%	24,530	100.0%	1,697	100.0%
North County	Alameda	12,877	3.6%	3,290	3.1%	479	2.5%	149	1.6%	915	3.7%	25	1.5%
	Albany	2,646	0.7%	527	0.5%	84	0.4%	13	0.1%	62	0.3%	3	0.2%
	Berkeley	13,648	3.8%	5,269	4.9%	532	2.8%	446	4.8%	1,246	5.1%	25	1.5%
	Emeryville	2,274	0.6%	682	0.6%	82	0.4%	56	0.6%	192	0.8%	8	0.5%
	Oakland	142,387	39.4%	53,726	50.4%	10,431	54.6%	5,761	62.4%	10,867	44.3%	423	24.9%
	Piedmont	445	0.1%	53	0.0%	2	0.0%	6	0.1%	38	0.2%	4	0.2%
Tri-City	Fremont	30,707	8.5%	6,391	6.0%	901	4.7%	480	5.2%	2,443	10.0%	79	4.7%
	Newark	8,443	2.3%	1,755	1.6%	306	1.6%	98	1.1%	590	2.4%	21	1.2%
	Union City	15,039	4.2%	3,195	3.0%	538	2.8%	155	1.7%	1,222	5.0%	27	1.6%
Central	Castro Valley	8,539	2.4%	1,849	1.7%	313	1.6%	102	1.1%	502	2.0%	42	2.5%
County	Hayward	55,556	15.4%	14,333	13.4%	2,717	14.2%	1,161	12.6%	2,924	11.9%	157	9.3%
	San Leandro	30,776	8.5%	7,864	7.4%	1,355	7.1%	369	4.0%	1,802	7.3%	107	6.3%
	San Lorenzo	6,858	1.9%	1,588	1.5%	234	1.2%	75	0.8%	409	1.7%	37	2.2%
Tri-Valley	Dublin	5,633	1.6%	1,207	1.1%	181	0.9%	47	0.5%	442	1.8%	9	0.5%
	Livermore	10,890	3.0%	2,414	2.3%	423	2.2%	184	2.0%	441	1.8%	29	1.7%
	Pleasanton	5,763	1.6%	1,001	0.9%	160	0.8%	46	0.5%	367	1.5%	11	0.6%
Other	Other	8,703	2.4%	1,495	1.4%	355	1.9%	85	0.9%	68	0.3%	690	40.7%

Data in this report represent estimates of service delivery units and summary counts. Actual counts may vary from 0% to 5% from similarly published reports.

These are individuals receiving aid from one or more county programs, listed by city of residence. This total does not include Adult & Aging nor add up to the total of all seven programs because individuals may be enrolled in several programs.

Page 10

CalWORKs

Two Parent Families: Families with children living in the home with two non-disabled, natural or adoptive parents.

Non-Needy Caretaker Relative: Families with children living in the home whose natural or adoptive parents are ineligible or excluded from receiving assistance.

Temporary Assistance for Needy Families (TANF) Timed-Out: Families with children living in the home whose parents are ineligible to receive assistance because an adult head-of-household or spouse of a head-of-household has received federal TANF assistance for total of 48 cumulative months.

Child-Only: Families with children living in the home whose parents are ineligible to receive assistance.

Total Clients in Welfare to Work: All active CalWORKs adults who have been registered into the Welfare to Work (WTW) program. WTW is the mandatory employment and training program for CalWORKs adults. Clients must register for WTW unless exempted for a condition that prevents them from working. Not all registered WTW clients are actively engaged in the program, as they may be scheduled for activities that have not yet begun, between activities, or non-compliant prior to sanction.

Subsidized Work and Community Experience: Includes public or private sector employment under the close supervision of the activity provider that helps provide basic job skills and can help lead to eventual unsubsidized employment.

Paying Jobs: Includes unsubsidized and subsidized, public and private sector jobs and self-employment.

CalFresh

Non-Assistance CalFresh Individuals: Client receives CalFresh assistance but does not receive a monthly cash grant under the California Work Opportunity and Responsibility to Kids (CalWORKs) program or other state-funded program.

All CalFresh Individuals: All clients receiving CalFresh.

Non-Assistance CalFresh Caseloads: Cases where the household receives CalFresh only and does not receive CalWORKs or General Assistance.

All CalFresh Caseloads: All cases receiving CalFresh.

Child Welfare

THP+FC: Transitional Housing Program plus Foster Care, which provides supportive housing for older teens and non-minor dependents.

Non-Minor Dependents: Youth ages 18-20 in Extended Foster Care under AB12.

SILP: Supervised Independent Living Placement.

Guardian Home: Placement with court-appointed legal guardian.

Relative/NREFM: Relative/Non-Relative Extended Family Member.

Group Home: 24-Hour staffed residential and/or treatment facility for foster youth.

Foster Family Home: County licensed foster care home.

Foster Family Agency Home: Foster home certified by a Foster Family Agency.

STRTP: Short Term Residential Treatment Program.