ALAMEDA COUNTY

Social Services Agency





Our Mission

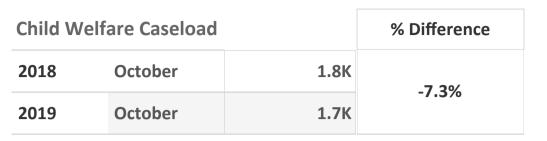
To promote the economic and social well-being of individuals, families, neighborhoods and communities.

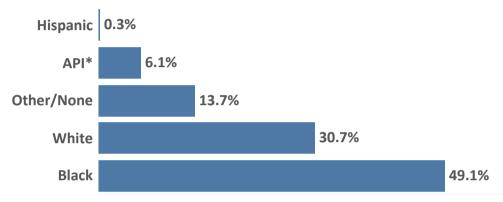
Our agency serves one in four Alameda County residents, totaling approximately 396,000 people. We work collectively and in partnership with over 150 organizations to serve the needs of the community.

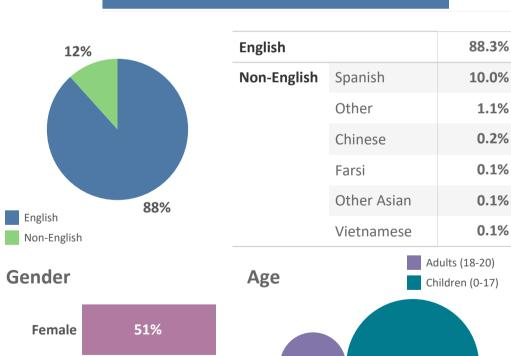




Data in this report represent estimates of service delivery units and summary counts. All the service delivery units speak to efforts made in October 2019 unless otherwise specified. Actual counts may vary from 0% to 5% from similarly published reports.







20%

80%

Data in this report represent estimates of service delivery units and summary counts. Actual counts may vary from 0% to 5% from similarly published reports.

49%

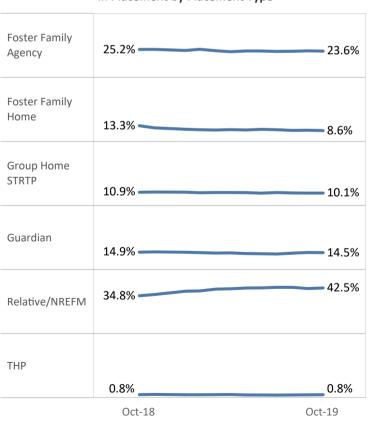
Male

Child Welfare (CW) provides services to improve the lives of children and families in Alameda County by serving children and youth who have experienced, or are at risk of experiencing, abuse or neglect.

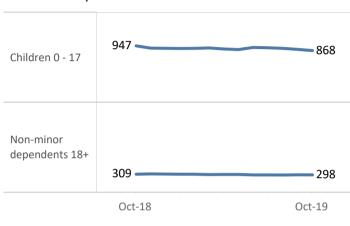
Child Welfare Children and Non-Minor Dependent Youth in Cases



Child Welfare Children 0 - 17 in Placement by Placement Type



Child Welfare Children and Non-Minor Dependents in Out-Of-Home Placements




AB 12: Child Welfare Non-Minor Dependent Youth 18+ in Placement by Placement Type

Foster Family Agency	6.8%	5.4%
Foster Family Home	1.9%	2.3%
Group Home STRTP	6.5%	3.4%
Guardian	6.1%	6.4%
Relative/NREFM	1.9%	3.0%
SILP		33.9%
ТНР	46.9%	45.6%
	Oct-18	Oct-19

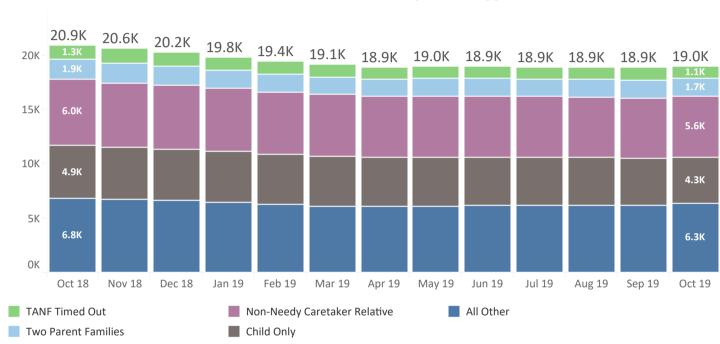
Definitions of terms appear on the last page *Asian/Pacific Islander

Page 1



The California Work Opportunity and Responsibility to Kids (CalWORKs) Program provides time-limited cash aid, employment assistance and employment support services to eligible adults with children. Welfare to Work (WTW) is the mandatory employment and training program for CalWORKs adults. Clients must register for WTW unless exempted for a condition that prevents them from working.

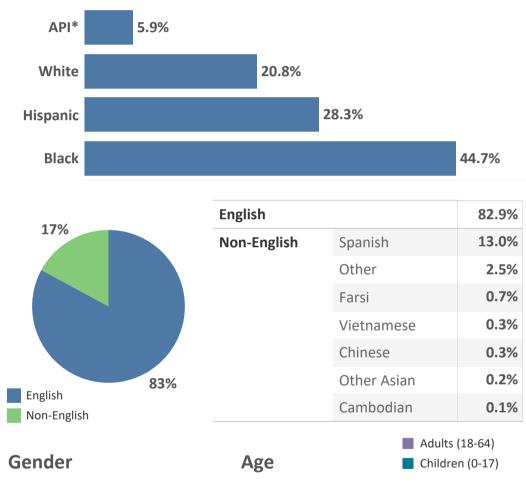
CalWORKs Individuals by Case Type

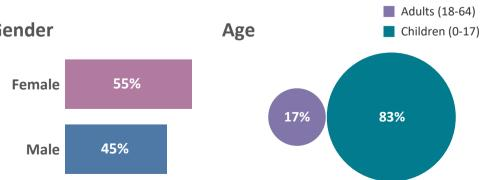


Welfare to Work Individuals



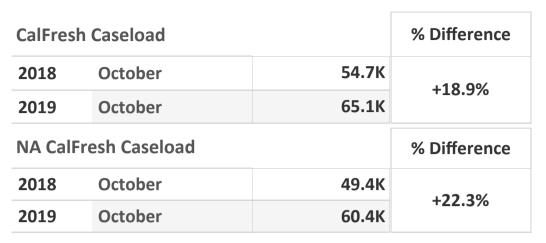
Ethnicity and Language

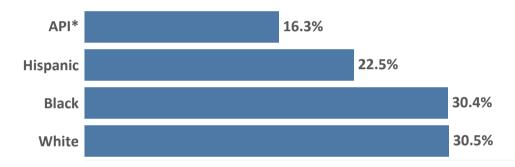





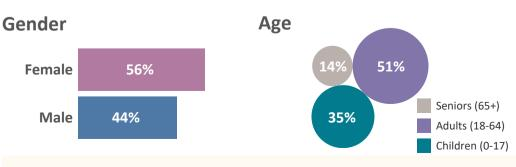
Data in this report represent estimates of service delivery units and summary counts. Actual counts may vary from 0% to 5% from similarly published reports.

Definitions of terms appear on the last page *Asian/Pacific Islander



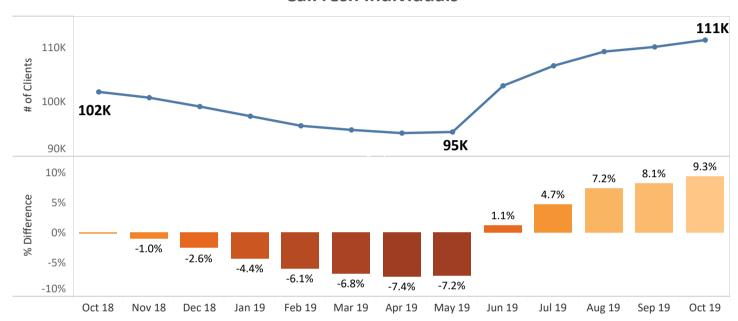




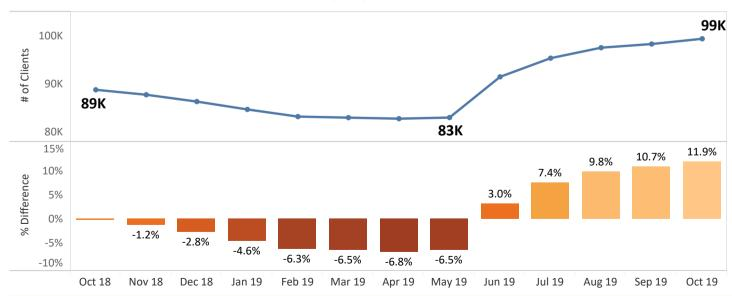


CalFresh (formerly known as Food Stamps) is California's version of the federal Supplemental Nutrition Assistance Program (SNAP). The CalFresh program helps to improve the health and well-being of qualified households and individuals by providing them a means to meet their nutritional needs.

CalFresh Individuals



Non-Assistance (NA) CalFresh Individuals



% change/difference is calculated relative to the first month in the observed year.

Definitions of terms appear on the last page. *Asian/Pacific Islander


Black

API*

White

Hispanic

37%



16.9%

24.4%

Spanish

Chinese

Other Asian

26.5%

32.2%

63.3%

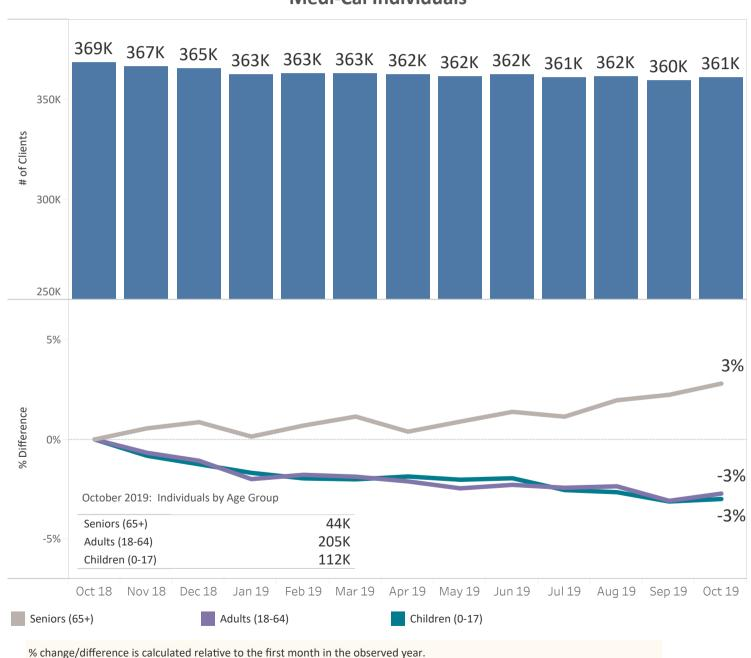
21.8%

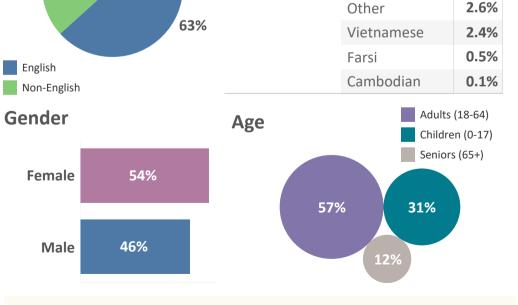
6.3% 3.0%

2.6%

Medi-Cal provides coverage for comprehensive medical services for low-income children, families, seniors, and persons with disabilities.

Medi-Cal Individuals





English

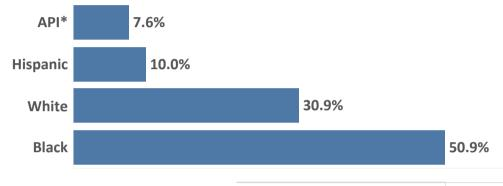
Non-English

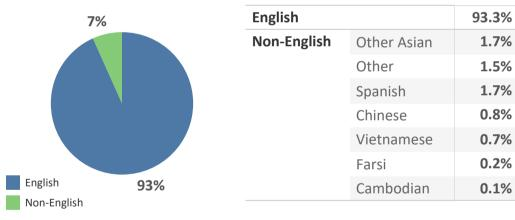
Data in this report represent estimates of service delivery units and summary counts. Actual counts may vary from 0% to 5% from similarly published reports. Reported numbers and percents shown here correspond to Medi-Cal clients enrolled by SSA.

Definitions of terms appear on the last page *Asian/Pacific Islander

Page 4

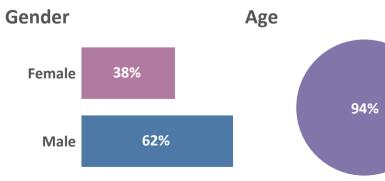






Adults (18-64)

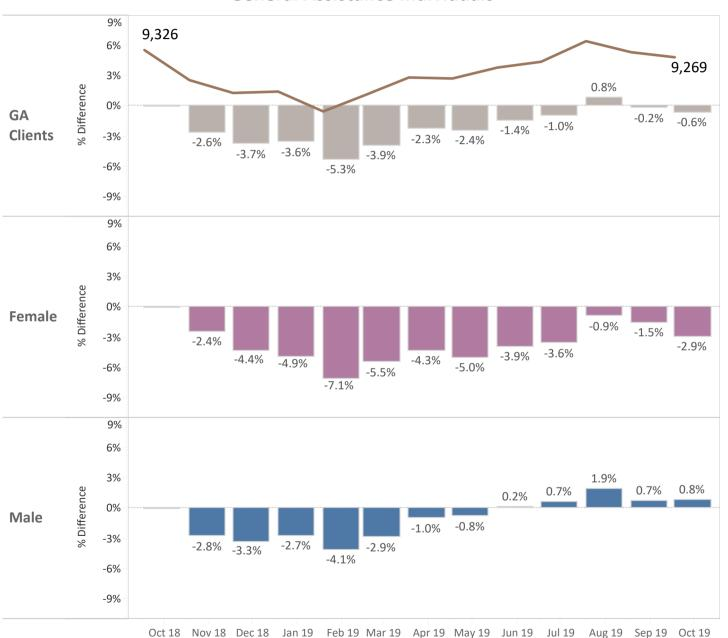
Seniors (65+)



Alameda County and who have no other means of support.

General Assistance (GA) provides cash aid to indigent adults and emancipated minors who are legal residents of

General Assistance Individuals



% change/difference is calculated relative to the first month in the observed year.

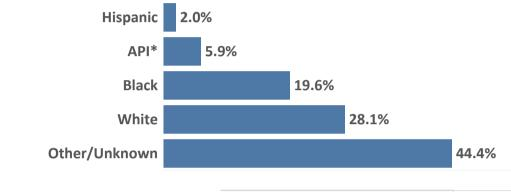
Definitions of terms appear on the last page *Asian/Pacific Islander

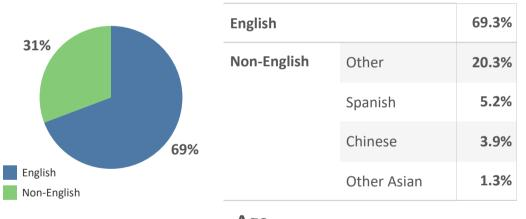
Data in this report represent estimates of service delivery units and summary counts. Actual counts may vary from 0% to 5% from similarly published reports.

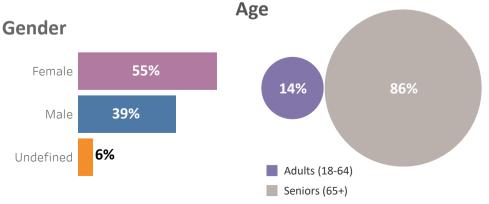


Alameda County Division of Adult Protection (DAP) consists of Adult Protective Services (APS), Office of the Public Guardian-Conservator (PG/PC), and the Public Administrator's Office (PA). Together these programs provide a continuum of services that form a safety net for vulnerable adults.

Ethnicity and Language





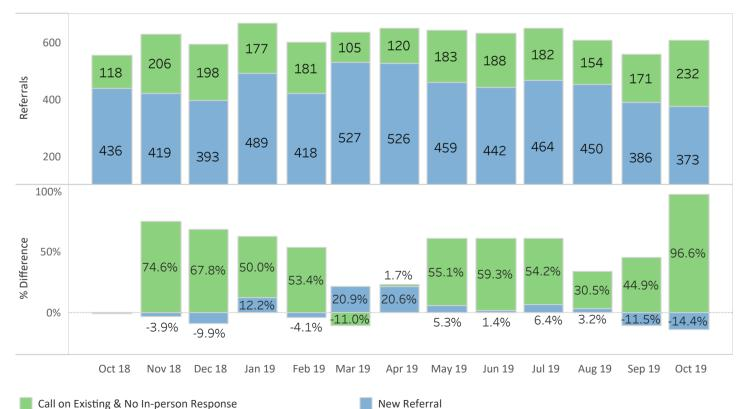


Data in this report represent estimates of service delivery units and summary counts. Actual counts may vary from 0% to 5% from similarly published reports.

APS Caseload



APS Referrals



% change/difference is calculated relative to the first month in the observed year.

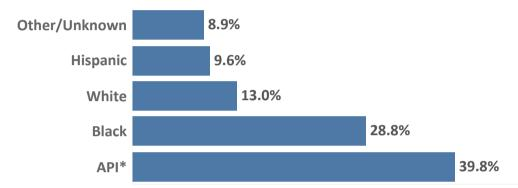
Definitions of terms appear on the last page


*Asian/Pacific Islander

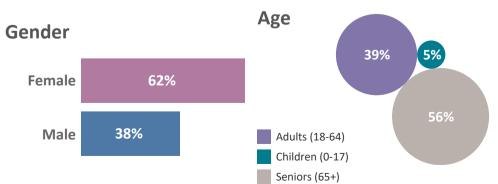
In-Home Supportive Services

IHSS Case	load		% Difference
2018	October	24.3K	+1.8%
2019	October	24.8K	T1.0/0





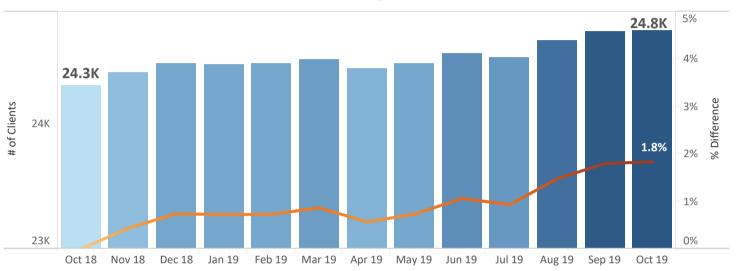




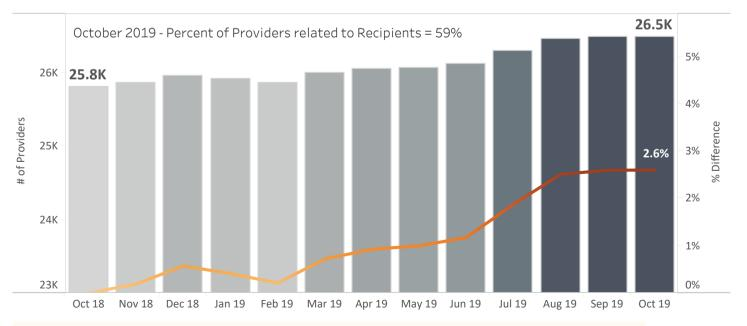
Data in this report represent estimates of service delivery units and summary counts. Actual counts may vary from 0% to 5% from similarly published reports.

IHSS provides in-home care for the elderly and persons with disabilities to support them in their own homes and communities, rather than placing them in more restrictive and expensive institutional care settings.

IHSS Recipients



IHSS Providers



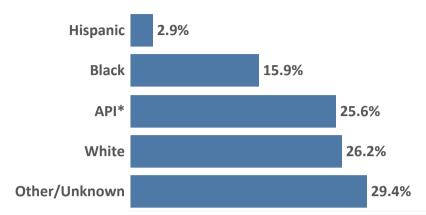
% change/difference is calculated relative to the first month in the observed year.

Definitions of terms appear on the last page

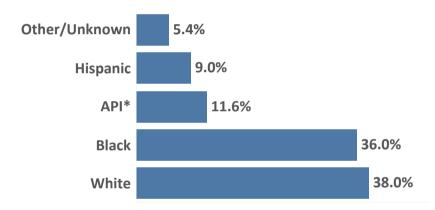
*Asian/Pacific Islander

Area Agency on Aging

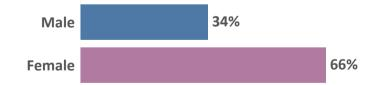
Ethnicity - Congregate Meals



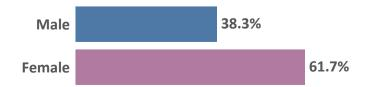
Ethnicity - Home Delivered Meals



Gender - Congregate Meals



Gender - Home Delivered Meals



The Alameda County Area Agency on Aging (AAA) prevents isolation, premature institutionalization, abuse, and negative health outcomes for seniors. In partnership with County-based adult services programs and a wide network of community-based organizations, the AAA provides a continuum of care that is both responsive to seniors' needs and flexible in design.

Access to Nutritious Food

Congregate and home delivered meals are provided to Alameda County seniors who cannot prepare or obtain nutritionally adequate meals for themselves. These meals assist clients in maintaining a nutritious diet.

Total Individuals Served: 4,646



Total Meals Served: 67,084



		Medi	-Cal	CalFr	esh	CalWO	DRKs	RKs General Assistanc		IHSS		APS (New Cases)		Child Welfare (Placement)		Child Welfare (All Cases)	
Total Persons		360,765	100.0%	111,353	100.0%	19,205	100.0%	9,269	100.0%	24,750	100.0%	153	100.0%	1,166	100.0%	1,665	100.0%
Seniors (65+)	Female	26,376	7.3%	9,650	8.7%	1	0.0%	353	3.8%	9,553	38.6%	73	47.7%	0	0.0%	0	0.0%
	Male	17,862	5.0%	6,330	5.7%	4	0.0%	198	2.1%	4,308	17.4%	48	31.4%	0	0.0%	0	0.0%
	Undefined	2	0.0%	0	0.0%	0	0.0%	0	0.0%	0	0.0%	10	6.5%	0	0.0%	0	0.0%
	Female	113,117	31.4%	33,444	30.0%	2,607	13.6%	3,194	34.5%	5,525	22.3%	12	7.8%	195	16.7%	209	12.6%
Adults (18-64)	Male	91,409	25.3%	23,056	20.7%	630	3.3%	5,524	59.6%	4,188	16.9%	10	6.5%	117	10.0%	130	7.8%
	Undefined	5	0.0%	2	0.0%	0	0.0%	0	0.0%	0	0.0%	0	0.0%	0	0.0%	0	0.0%
	Female	54,997	15.2%	19,295	17.3%	8,036	41.8%	0	0.0%	377	1.5%	0	0.0%	386	33.1%	631	37.9%
Children (0-17)	Male	56,995	15.8%	19,576	17.6%	7,927	41.3%	0	0.0%	799	3.2%	0	0.0%	468	40.1%	693	41.6%
	Undefined	2	0.0%	0	0.0%	0	0.0%	0	0.0%	0	0.0%	0	0.0%	0	0.0%	2	0.1%
Ethnicity	Ethnicity		100.0%	111,353	100.0%	19,205	100.0%	9,269	100.0%	24,750	100.0%	153	100.0%	1,166	100.0%	1,665	100.0%
API*	PI*		24.3%	18,116	16.3%	1,124	5.9%	707	7.6%	9,840	39.8%	9	5.9%	72	6.2%	99	5.9%
Black	Black		16.8%	33,877	30.4%	8,593	44.7%	4,716	50.9%	7,131	28.8%	30	19.6%	610	52.3%	804	48.3%
Hispanic		115,917	32.1%	25,085	22.5%	5,434	28.3%	929	10.0%	2,379	9.6%	3	2.0%	2	0.2%	5	0.3%
Native America	an	893	0.2%	336	0.3%	54	0.3%	51	0.6%	60	0.2%	0	0.0%	13	1.1%	22	1.3%
White		95,304	26.4%	33,932	30.5%	4,000	20.8%	2,864	30.9%	3,206	13.0%	43	28.1%	338	29.0%	503	30.2%
Other		186	0.1%	7	0.0%	0	0.0%	2	0.0%	2,134	8.6%	68	44.4%	131	11.2%	232	13.9%
Language		360,765	100.0%	111,353	100.0%	19,205	100.0%	9,269	100.0%	24,750	100.0%	153	100.0%	1,166	100.0%	1,665	100.0%
English		228,315	63.3%	83,220	74.7%	15,924	82.9%	8,649	93.3%	13,508	54.6%	106	69.3%	1,052	90.2%	1,471	88.3%
Cambodian	Cambodian		0.1%	300	0.3%	20	0.1%	10	0.1%	250	1.0%	0	0.0%	0	0.0%	0	0.0%
Chinese		29,657	8.2%	7,593	6.8%	70	0.4%	191	2.1%	4,891	19.8%	6	3.9%	1	0.1%	4	0.2%
Farsi		1,692	0.5%	797	0.7%	126	0.7%	20	0.2%	977	3.9%	0	0.0%	2	0.2%	2	0.1%
Other		9,460	2.6%	2,861	2.6%	487	2.5%	140	1.5%	1,594	6.4%	31	20.3%	13	1.1%	18	1.1%
Other Asian		3,745	1.0%	815	0.7%	27	0.1%	39	0.4%	1,010	4.1%	2	1.3%	1	0.1%	2	0.1%
Spanish		78,797	21.8%	13,265	11.9%	2,488	13.0%	158	1.7%	1,547	6.3%	8	5.2%	96	8.2%	167	10.0%
Vietnamese		8,563	2.4%	2,502	2.2%	63	0.3%	62	0.7%	973	3.9%	0	0.0%	1	0.1%	1	0.1%

Individuals by Program and City of Residence

		Medi-	Cal	CalFresh		CalWORKs		General Assistance		IHSS		Child Welfare	
Total Persons		360,765	100.0%	111,353	100.0%	19,205	100.0%	9,269	100.0%	24,750	100.0%	1,654	100.0%
North County	Alameda	12,868	3.6%	3,473	3.1%	490	2.6%	171	1.8%	932	3.8%	28	1.7%
	Albany	2,663	0.7%	547	0.5%	109	0.6%	11	0.1%	66	0.3%	4	0.2%
	Berkeley	13,578	3.8%	6,006	5.4%	535	2.8%	453	4.9%	1,251	5.1%	23	1.4%
	Emeryville	2,228	0.6%	738	0.7%	73	0.4%	58	0.6%	196	0.8%	9	0.5%
	Oakland	142,107	39.4%	55,559	49.9%	10,473	54.5%	5,722	61.7%	10,921	44.1%	437	26.4%
	Piedmont	428	0.1%	51	0.0%	0	0.0%	5	0.1%	38	0.2%	3	0.2%
Tri-City	Fremont	30,717	8.5%	6,660	6.0%	904	4.7%	464	5.0%	2,470	10.0%	67	4.1%
	Newark	8,382	2.3%	1,894	1.7%	324	1.7%	80	0.9%	601	2.4%	20	1.2%
	Union City	14,947	4.1%	3,367	3.0%	551	2.9%	148	1.6%	1,228	5.0%	30	1.8%
Central County	Castro Valley	8,519	2.4%	1,838	1.7%	262	1.4%	104	1.1%	497	2.0%	32	1.9%
	Hayward	55,225	15.3%	14,712	13.2%	2,700	14.1%	1,212	13.1%	2,948	11.9%	160	9.7%
	San Leandro	30,795	8.5%	8,331	7.5%	1,380	7.2%	388	4.2%	1,831	7.4%	101	6.1%
	San Lorenzo	6,939	1.9%	1,668	1.5%	240	1.2%	79	0.9%	419	1.7%	31	1.9%
Tri-Valley	Dublin	5,720	1.6%	1,291	1.2%	188	1.0%	39	0.4%	450	1.8%	11	0.7%
	Livermore	10,871	3.0%	2,453	2.2%	410	2.1%	187	2.0%	455	1.8%	31	1.9%
	Pleasanton	5,732	1.6%	1,038	0.9%	154	0.8%	48	0.5%	367	1.5%	13	0.8%
Other	Other	9,046	2.5%	1,727	1.6%	412	2.1%	100	1.1%	80	0.3%	654	39.5%

Definition of Terms

CalWORKs

Two Parent Families: Families with children living in the home with two non-disabled, natural or adoptive parents.

Non-Needy Caretaker Relative: Families with children living in the home whose natural or adoptive parents are ineligible or excluded from receiving assistance.

Temporary Assistance for Needy Families (TANF) Timed-Out: Families with children living in the home whose parents are ineligible to receive assistance because an adult head-of-household or spouse of a head-of-household has received federal TANF assistance for a total of 48 cumulative months.

Child-Only: Families with children living in the home whose parents are ineligible to receive assistance.

Total Clients in Welfare to Work: All active CalWORKs adults who have been registered into the Welfare to Work (WTW) program. WTW is the mandatory employment and training program for CalWORKs adults. Clients must register for WTW unless exempted for a condition that prevents them from working. Not all registered WTW clients are actively engaged in the program, as they may be scheduled for activities that have not yet begun, between activities, or non-compliant prior to sanction.

Subsidized Work and Community Experience: Includes public or private sector employment under the close supervision of the activity provider that helps provide basic job skills and can help lead to eventual unsubsidized employment.

Paying Jobs: Includes unsubsidized and subsidized, public and private sector jobs and self-employment.

CalFresh

Non-Assistance CalFresh Individuals: Client receives CalFresh assistance but does not receive a monthly cash grant under the California Work Opportunity and Responsibility to Kids (CalWORKs) program or other state-funded program.

All CalFresh Individuals: All clients receiving CalFresh.

Non-Assistance CalFresh Caseloads: Non-Assistance CalFresh recipients are those who get CalFresh each month, but do not receive a monthly cash grant under the California Work Opportunity and Responsibility to Kids (CalWORKs) program.

All CalFresh Caseloads: All cases receiving CalFresh.

Child Welfare

THP+FC: Transitional Housing Program plus Foster Care, which provides supportive housing for older teens and non-minor dependents.

Non-Minor Dependents: Youth ages 18-20 in Extended Foster Care under AB12.

SILP: Supervised Independent Living Placement.

Guardian Home: Placement with court-appointed legal guardian.

Relative/NREFM: Relative/Non-Relative Extended Family Member.

Group Home: 24-Hour staffed residential and/or treatment facility for foster youth.

Foster Family Home: County licensed foster care home.

Foster Family Agency Home: Foster home certified by a Foster Family Agency.

STRTP: Short Term Residential Treatment Program.