ALAMEDA COUNTY

Social Services Agency






Our Mission

To promote the economic and social well-being of individuals, families, neighborhoods and communities.

Our agency serves one in four Alameda County residents, totaling approximately 400,000 people. We work collectively and in partnership with over 150 organizations to serve the needs of the community.

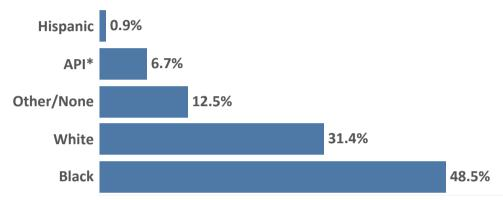


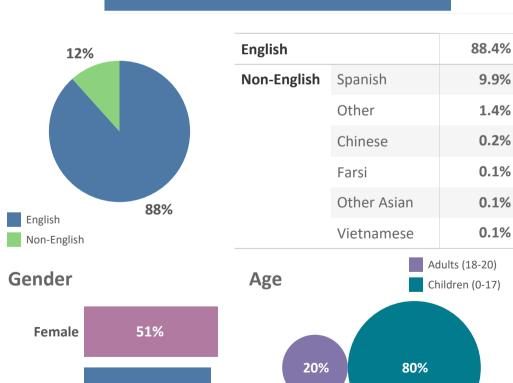


Data in this report represent estimates of service delivery units and summary counts. All the service delivery units speak to efforts made in May 2020 unless otherwise specified. Actual counts may vary from 0% to 5% from similarly published reports.



Ethnicity and Language





Data in this report represent estimates of service delivery units and summary counts. Actual counts may vary from 0% to 5% from similarly published reports.

49%

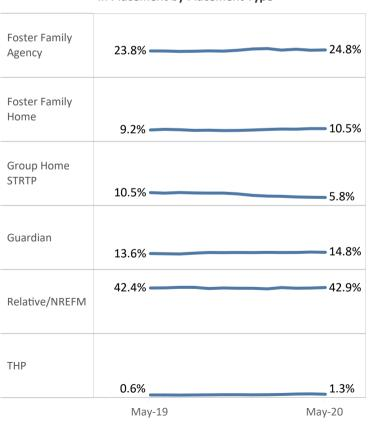
Male

Child Welfare (CW) provides services to improve the lives of children and families in Alameda County by serving children and youth who have experienced, or are at risk of experiencing, abuse or neglect.

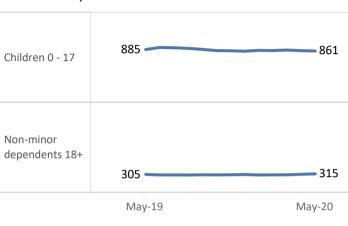
Child Welfare Children and Non-Minor Dependent Youth in Cases



Child Welfare Children 0 - 17 in Placement by Placement Type



Child Welfare Children and Non-Minor Dependents in Out-Of-Home Placements

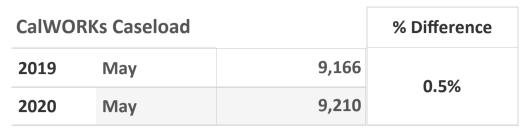


AB 12: Child Welfare Non-Minor Dependent Youth 18+ in Placement by Placement Type

Foster Family Agency	6.6%	4.8%
Foster Family Home	2.3%	1.3%
Group Home STRTP	4.9%	2.9%
Guardian	6.6%	8.0%
Relative/NREFM	3.0%	2.9%
SILP	30.5%	
THP	46.2%	47.5%
	May-19	May-20

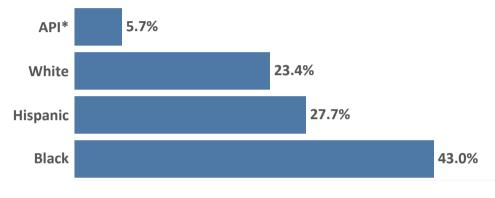
Definitions of terms appear on the last page *Asian/Pacific Islander


Page 1

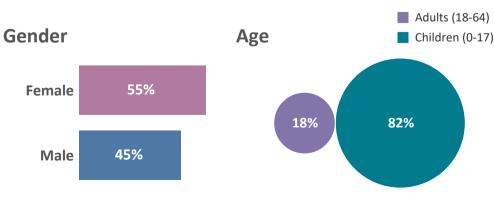


The California Work Opportunity and Responsibility to Kids (CalWORKs) Program provides time-limited cash aid, employment assistance and employment support services to eligible adults with children. Welfare to Work (WTW) is the mandatory employment and training program for CalWORKs adults. Clients must register for WTW unless exempted for a condition that prevents them from working.

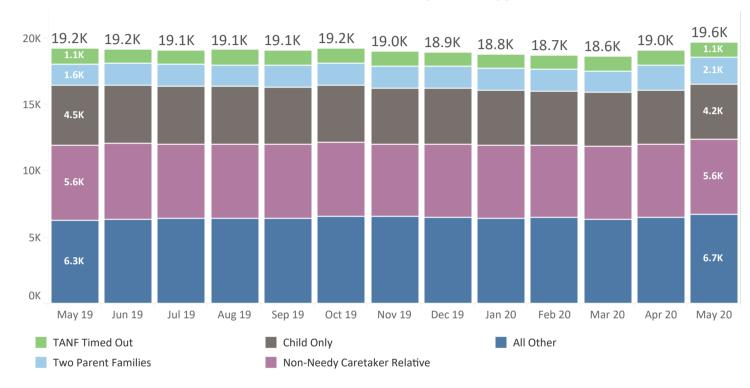
Ethnicity and Language



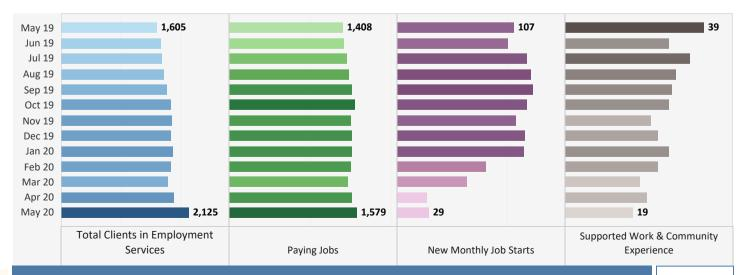




CalWORKs Individuals by Case Type



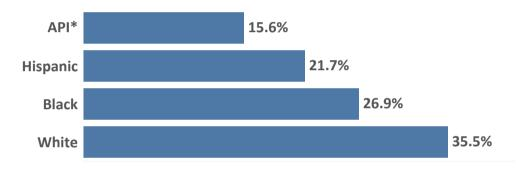
Welfare to Work Individuals




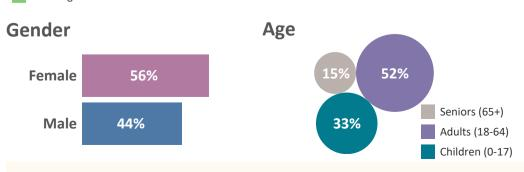
Definitions of terms appear on the last page *Asian/Pacific Islander

CalFresh	% Difference					
2019	May	51.7K	+57.7%			
2020	May	81.6K	T3/./%			
NA CalFro	% Difference					
2019	May	47.0K	LCA 10/			
2020	May	77.1K	+64.1%			

Ethnicity and Language

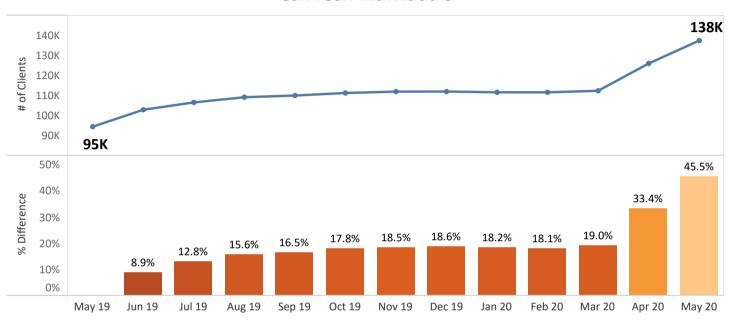




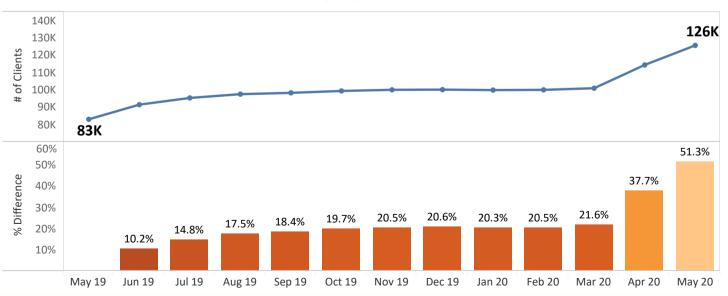


CalFresh (formerly known as Food Stamps) is California's version of the federal Supplemental Nutrition Assistance Program (SNAP). The CalFresh program helps to improve the health and well-being of qualified households and individuals by providing them a means to meet their nutritional needs.

CalFresh Individuals



Non-Assistance (NA) CalFresh Individuals



% change/difference is calculated relative to the first month in the observed year.

Definitions of terms appear on the last page. *Asian/Pacific Islander

Ethnicity and Language

Black

API*

White

Hispanic

36%

English

Non-English

Female

Male

Gender



English

Age

64%

54%

46%

Non-English

16.4%

23.7%

Spanish

Chinese

Other

Farsi

57%

Other Asian

Vietnamese

Cambodian

12%

28.3%

31.6%

64.0%

21.5%

6.2% 2.9%

2.5%

2.3%

0.4%

0.1%

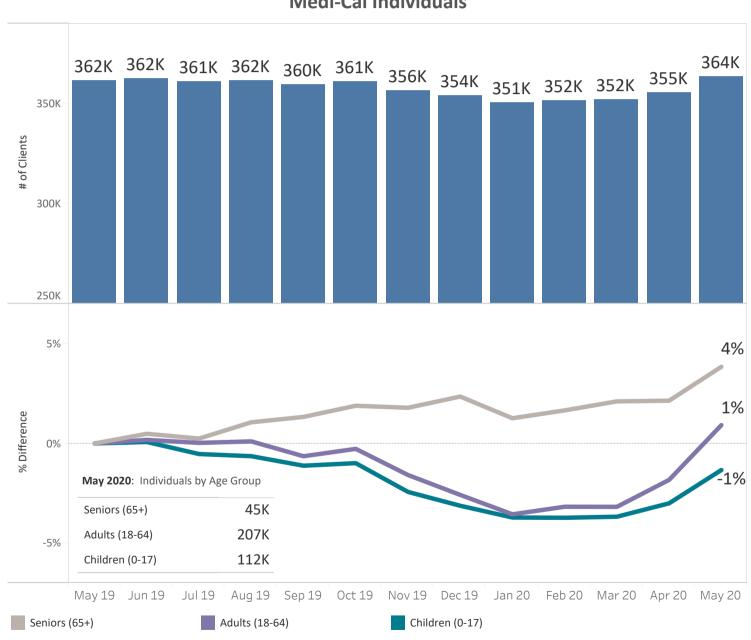
Adults (18-64)

31%

Children (0-17) Seniors (65+)

Medi-Cal is a public health insurance program which provides needed health care services for low-income individuals including families with children, seniors, persons with disabilities, foster care, pregnant women, and low income people with specific diseases such as tuberculosis, breast cancer, or HIV/AIDS. Medi-Cal is financed equally by the state and federal government

Medi-Cal Individuals





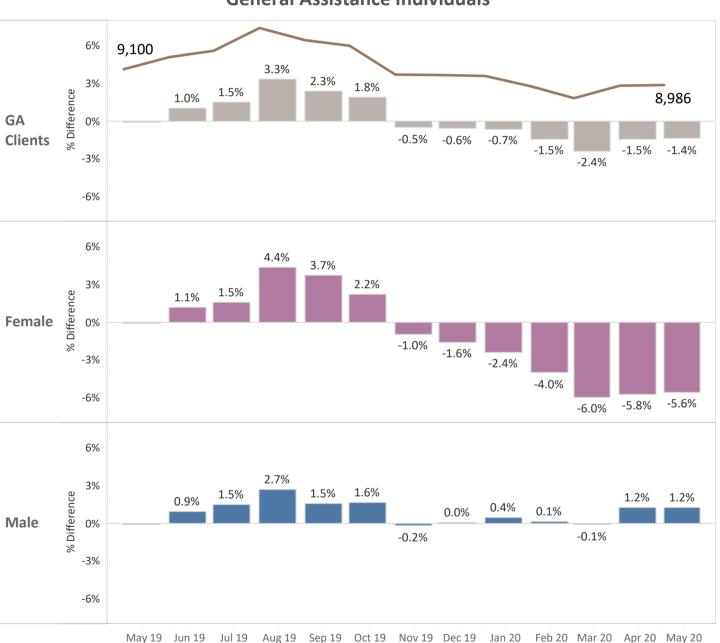
Definitions of terms appear on the last page *Asian/Pacific Islander

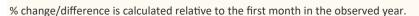
% change/difference is calculated relative to the first month in the observed year.



General Assistance (GA) provides cash aid to indigent adults and emancipated minors who are legal residents of Alameda County and who have no other means of support.

General Assistance Individuals



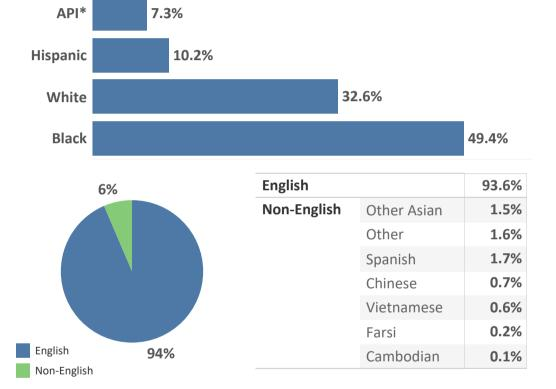


Definitions of terms appear on the last page

*Asian/Pacific Islander

Page 5

Ethnicity and Language



 Gender
 Age
 Adults (18-64)

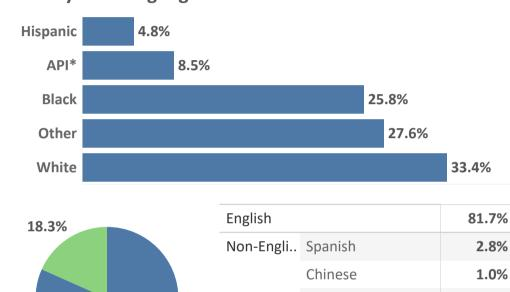
 Female
 37%

 Male
 63%

Data in this report represent estimates of service delivery units and summary counts. Actual counts may vary from 0% to 5% from similarly published reports.







Other Asian

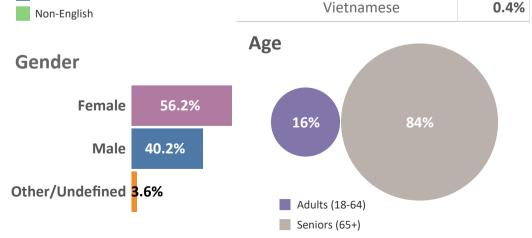
Other

Farsi

1.5%

12.4%

0.2%

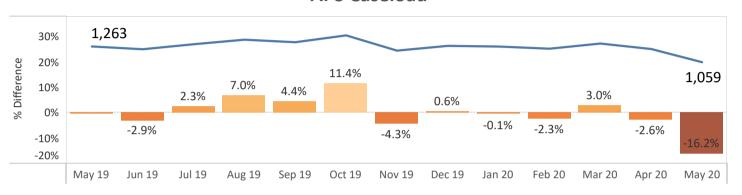


Data in this report represent estimates of service delivery units and summary counts. Actual counts may vary from 0% to 5% from similarly published reports.

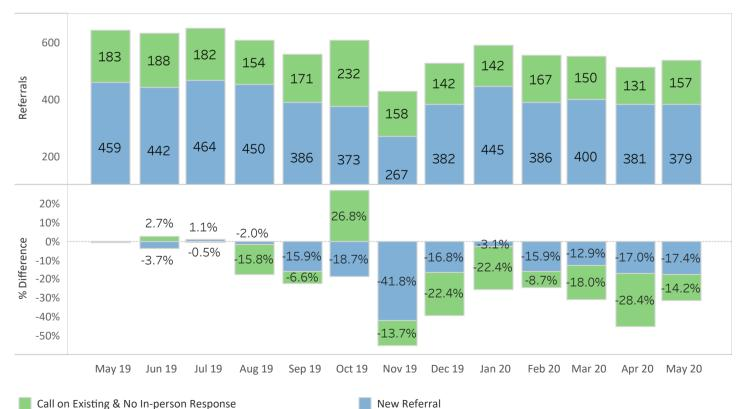
81.7%

Alameda County Division of Adult Protection (DAP) consists of Adult Protective Services (APS), Office of the Public Guardian-Conservator (PG/PC), and the Public Administrator's Office (PA). Together these programs provide a continuum of services that form a safety net for vulnerable adults.

APS Caseload



APS Referrals



% change/difference is calculated relative to the first month in the observed year.

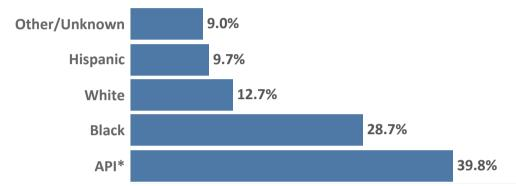
Definitions of terms appear on the last page *Asian/Pacific Islander

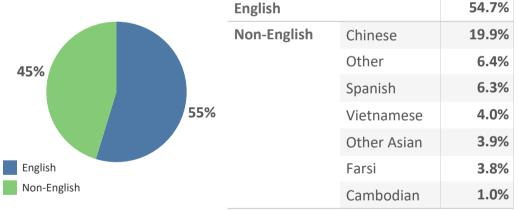
Page 6

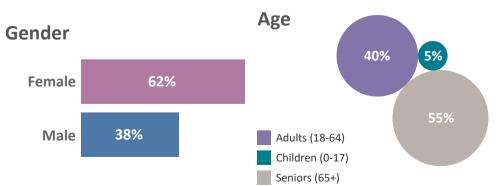
In-Home Supportive Services







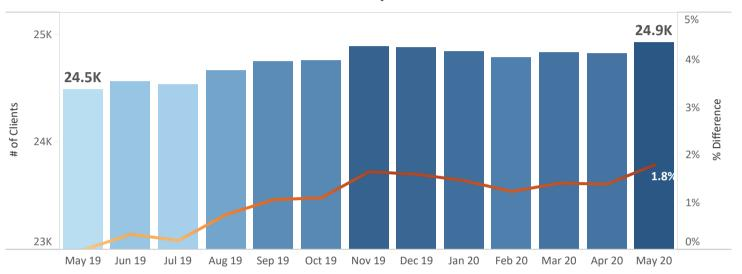




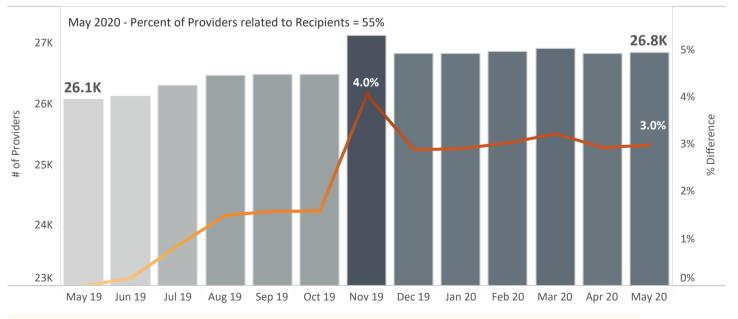
Data in this report represent estimates of service delivery units and summary counts. Actual counts may vary from 0% to 5% from similarly published reports.

IHSS provides in-home care for the elderly and persons with disabilities to support them in their own homes and communities, rather than placing them in more restrictive and expensive institutional care settings.

IHSS Recipients



IHSS Providers



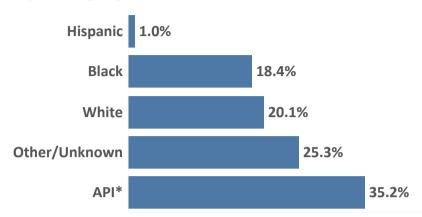
% change/difference is calculated relative to the first month in the observed year.

Definitions of terms appear on the last page

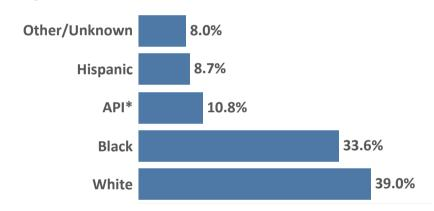
*Asian/Pacific Islander

Area Agency on Aging

Ethnicity - Congregate Meals



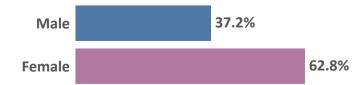
Ethnicity - Home Delivered Meals



Gender - Congregate Meals



Gender - Home Delivered Meals



The Alameda County Area Agency on Aging (AAA) prevents isolation, premature institutionalization, abuse, and negative health outcomes for seniors. In partnership with County-based adult services programs and a wide network of community-based organizations, the AAA provides a continuum of care that is both responsive to seniors' needs and flexible in design.

Access to Nutritious Food

Congregate and home delivered meals are provided to Alameda County seniors who cannot prepare or obtain nutritionally adequate meals for themselves. These meals assist clients in maintaining a nutritious diet.

Total Individuals Served: 17,116



Total Meals Served: 93,876



Demographics by Program - Individuals

		Medi	-Cal	CalFı	esh	CalW(CalWORKs General Assistance		IHSS		APS		Child Welfare (Placement)		Child Welfare (All Cases)		
Total Persons		363,668	100.0%	137,543	100.0%	19,641	100.0%	8,986	100.0%	24,921	100.0%	1,064	100.0%	1,174	100.0%	1,674	100.0%
	Female	26,896	7.4%	12,520	9.1%	1	0.0%	326	3.6%	9,478	38.0%	513	48.2%	0	0.0%	0	0.0%
Seniors (65+)	Male	18,191	5.0%	8,242	6.0%	7	0.0%	191	2.1%	4,237	17.0%	338	31.8%	0	0.0%	0	0.0%
	Undefined	2	0.0%	0	0.0%	0	0.0%	0	0.0%	0	0.0%	37	3.5%	0	0.0%	0	0.0%
Adults (18-64)	Female	114,413	31.5%	41,994	30.5%	2,789	14.2%	2,954	32.9%	5,667	22.7%	85	8.0%	192	16.4%	209	12.5%
	Male	92,555	25.5%	29,856	21.7%	812	4.1%	5,515	61.4%	4,236	17.0%	90	8.5%	123	10.5%	138	8.2%
	Undefined	6	0.0%	6	0.0%	0	0.0%	0	0.0%	0	0.0%	1	0.1%	0	0.0%	0	0.0%
	Female	54,912	15.1%	22,240	16.2%	8,089	41.2%	0	0.0%	421	1.7%	0	0.0%	393	33.5%	651	38.9%
Children (0-17)	Male	56,690	15.6%	22,684	16.5%	7,943	40.4%	0	0.0%	882	3.5%	0	0.0%	466	39.7%	674	40.3%
	Undefined	3	0.0%	1	0.0%	0	0.0%	0	0.0%	0	0.0%	0	0.0%	0	0.0%	2	0.1%
Ethnicity	Ethnicity		100.0%	137,543	100.0%	19,641	100.0%	8,986	100.0%	24,921	100.0%	1,064	100.0%	1,174	100.0%	1,674	100.0%
API*		85,908	23.6%	21,522	15.6%	1,128	5.7%	654	7.3%	9,917	39.8%	6 90 8.5% 73		73	6.2%	110	6.6%
Black		59,301	16.3%	36,949	26.9%	8,445	43.0%	4,438	49.4%	7,159	28.7%	274	25.8%	590	50.3%	797	47.6%
Hispanic		114,720	31.5%	29,795	21.7%	5,432	27.7%	916	10.2%	2,429	9.7%	51	4.8%	5	0.4%	15	0.9%
Native America	an	867	0.2%	391	0.3%	46	0.2%	48	0.5%	66	0.3%	3	0.3%	15	1.3%	16	1.0%
White		102,707	28.2%	48,874	35.5%	4,589	23.4%	2,928	32.6%	3,161	12.7%	355	33.4%	347	29.6%	517	30.9%
Other		165	0.0%	12	0.0%	1	0.0%	2	0.0%	2,189	8.8%	291	27.3%	144	12.3%	219	13.1%
Language		363,668	100.0%	137,543	100.0%	19,641	100.0%	8,986	100.0%	24,921	100.0%	1,064	100.0%	1,174	100.0%	1,674	100.0%
English		232,610	64.0%	103,549	75.3%	16,173	82.3%	8,409	93.6%	13,644	54.7%	869	81.7%	1,042	88.8%	1,479	88.4%
Cambodian		503	0.1%	337	0.2%	13	0.1%	8	0.1%	246	1.0%	1	0.1%	0	0.0%	0	0.0%
Chinese		29,456	8.1%	9,203	6.7%	80	0.4%	165	1.8%	4,949	19.9%	11	1.0%	3	0.3%	3	0.2%
Farsi		1,595	0.4%	945	0.7%	148	0.8%	14	0.2%	958	3.8%	2	0.2%	2	0.2%	2	0.1%
Other		9,160	2.5%	3,319	2.4%	591	3.0%	144	1.6%	1,595	6.4%	132	12.4%	15	1.3%	22	1.3%
Other Asian		3,625	1.0%	1,015	0.7%	20	0.1%	34	0.4%	972	3.9%	15	1.4%	2	0.2%	2	0.1%
Spanish		78,359	21.5%	16,209	11.8%	2,548	13.0%	155	1.7%	1,563	6.3%	30	2.8%	109	9.3%	165	9.9%
Vietnamese		8,360	2.3%	2,966	2.2%	68	0.3%	57	0.6%	994	4.0%	4	0.4%	1	0.1%	1	0.1%

		Medi-	-Cal	CalFr	esh	CalWORKs		General Assistance		IHSS		Child Welfare		APS	
Total Persons		363,668	100.0%	137,543	100.0%	19,641	100.0%	8,986	100.0%	24,921	100.0%	1,678	100.0%	1,064	100.0%
North County	Alameda	12,903	3.5%	4,602	3.3%	488	2.5%	164	1.8%	924	3.7%	40	2.4%	43	4.0%
	Albany	2,603	0.7%	697	0.5%	100	0.5%	15	0.2%	68	0.3%	6	0.4%	11	1.0%
	Berkeley	13,536	3.7%	7,317	5.3%	529	2.7%	446	5.0%	1,255	5.0%	31	1.8%	96	9.0%
	Emeryville	2,338	0.6%	1,047	0.8%	129	0.7%	69	0.8%	210	0.8%	5	0.3%	7	0.7%
	Oakland	142,156	39.1%	67,200	48.9%	10,600	54.0%	5,588	62.2%	11,012	44.2%	428	25.5%	396	37.2%
	Piedmont	454	0.1%	98	0.1%	2	0.0%	4	0.0%	35	0.1%	3	0.2%	6	0.6%
Tri-City	Fremont	30,961	8.5%	8,593	6.2%	1,035	5.3%	443	4.9%	2,460	9.9%	64	3.8%	64	6.0%
	Newark	8,446	2.3%	2,385	1.7%	345	1.8%	79	0.9%	607	2.4%	22	1.3%	21	2.0%
	Union City	14,955	4.1%	4,108	3.0%	560	2.9%	137	1.5%	1,243	5.0%	28	1.7%	43	4.0%
Central	Castro Valley	8,851	2.4%	2,467	1.8%	278	1.4%	116	1.3%	512	2.1%	36	2.1%	32	3.0%
County	Hayward	56,335	15.5%	18,079	13.1%	2,760	14.1%	1,152	12.8%	2,937	11.8%	176	10.5%	136	12.8%
	San Leandro	31,159	8.6%	10,740	7.8%	1,418	7.2%	359	4.0%	1,865	7.5%	104	6.2%	84	7.9%
	San Lorenzo	7,161	2.0%	2,152	1.6%	263	1.3%	74	0.8%	425	1.7%	34	2.0%	23	2.2%
Tri-Valley	Dublin	5,930	1.6%	1,711	1.2%	218	1.1%	44	0.5%	471	1.9%	21	1.3%	9	0.8%
	Livermore	11,254	3.1%	3,237	2.4%	461	2.3%	170	1.9%	464	1.9%	34	2.0%	48	4.5%
	Pleasanton	5,990	1.6%	1,446	1.1%	156	0.8%	41	0.5%	383	1.5%	14	0.8%	29	2.7%
Other	Other	8,636	2.4%	1,664	1.2%	299	1.5%	85	0.9%	50	0.2%	632	37.7%	16	1.5%

Definition of Terms

CalWORKs

Two Parent Families: Families with children living in the home with two non-disabled, natural or adoptive parents.

Non-Needy Caretaker Relative: Families with children living in the home whose natural or adoptive parents are ineligible or excluded from receiving assistance.

Temporary Assistance for Needy Families (TANF) Timed-Out: Families with children living in the home whose parents are ineligible to receive assistance because an adult head-of-household or spouse of a head-of-household has received federal TANF assistance for a total of 48 cumulative months.

Child-Only: Families with children living in the home whose parents are ineligible to receive assistance.

Total Clients in Welfare to Work: All active CalWORKs adults who have been registered into the Welfare to Work (WTW) program. WTW is the mandatory employment and training program for CalWORKs adults. Clients must register for WTW unless exempted for a condition that prevents them from working. Not all registered WTW clients are actively engaged in the program, as they may be scheduled for activities that have not yet begun, between activities, or non-compliant prior to sanction.

Subsidized Work and Community Experience: Includes public or private sector employment under the close supervision of the activity provider that helps provide basic job skills and can help lead to eventual unsubsidized employment.

Paying Jobs: Includes unsubsidized and subsidized, public and private sector jobs and self-employment.

CalFresh

Non-Assistance CalFresh Individuals: Client receives CalFresh assistance but does not receive a monthly cash grant under the California Work Opportunity and Responsibility to Kids (CalWORKs) program or other state-funded program.

All CalFresh Individuals: All clients receiving CalFresh.

Non-Assistance CalFresh Caseloads: Non-Assistance CalFresh recipients are those who get CalFresh each month, but do not receive a monthly cash grant under the California Work Opportunity and Responsibility to Kids (CalWORKs) program.

All CalFresh Caseloads: All cases receiving CalFresh.

Child Welfare

THP+FC: Transitional Housing Program plus Foster Care, which provides supportive housing for older teens and non-minor dependents.

Non-Minor Dependents: Youth ages 18-20 in Extended Foster Care under AB12.

SILP: Supervised Independent Living Placement.

Guardian Home: Placement with court-appointed legal guardian.

Relative/NREFM: Relative/Non-Relative Extended Family Member.

Group Home: 24-Hour staffed residential and/or treatment facility for foster youth.

Foster Family Home: County licensed foster care home.

Foster Family Agency Home: Foster home certified by a Foster Family Agency.

STRTP: Short Term Residential Treatment Program.