ALAMEDA COUNTY

Social Services Agency

August 2021 MONTHLY REPORT



Our Mission

To promote the economic and social well-being of individuals, families, neighborhoods and communities.

Our agency serves one in four Alameda County residents, totaling approximately 452,000 people. We work collectively and in partnership with over 150 organizations to serve the needs of the community.

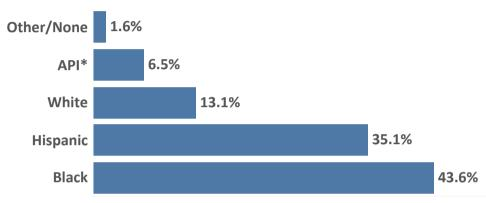


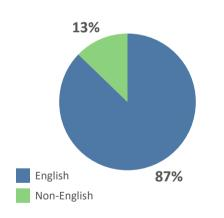


Data in this report represent estimates of service delivery units and summary counts. All the service delivery units speak to efforts made in July 2021 unless otherwise specified. Actual counts may vary from 0% to 5% from similarly published reports.



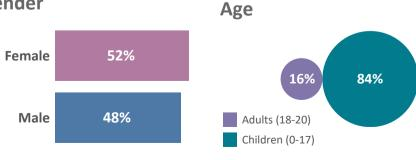






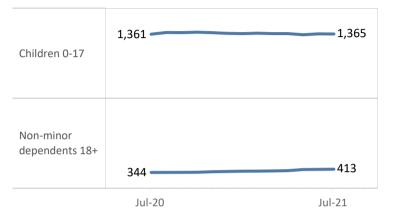
| English | 87.2% | |
|-------------|-------------|-------|
| Non-English | Spanish | 11.0% |
| | Other | 1.1% |
| | Chinese | 0.5% |
| | Farsi | 0.1% |
| | Vietnamese | 0.1% |
| | Other Asian | 0.1% |

Gender

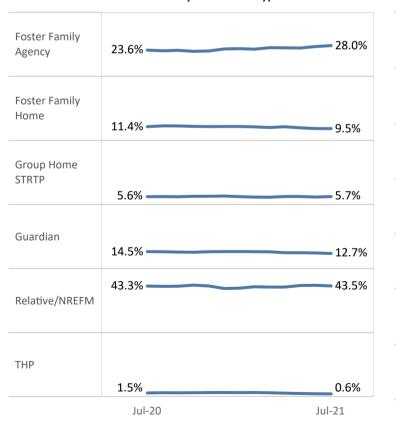


Child Welfare (CW) provides services to improve the lives of children and families in Alameda County by serving children and youth who have experienced, or are at risk of experiencing, abuse or neglect.

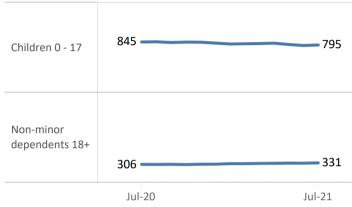
Child Welfare Children and Non-Minor Dependent Youth in Cases



Child Welfare Children 0 - 17 in Placement by Placement Type



Child Welfare Children and Non-Minor Dependents in Out-Of-Home Placements



AB 12: Child Welfare Non-Minor Dependent Youth 18+ in Placement by Placement Type

| Foster Family Agency | 4.6% | 4.0% |
|-------------------------|--------|--------|
| Foster Family Home | 1.3% | 1.2% |
| Group Home STRTP | 1.6% | 2.7% |
| Guardian | 6.2% | 4.6% |
| Relative/NREFM | 3.9% | 3.6% |
| SILP | 35.1% | 38.9% |
| THP | 47.2% | 45.0% |
| | Jul-20 | Jul-21 |

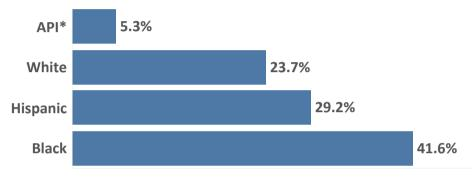
Definitions of terms appear on the last page *Asian/Pacific Islander

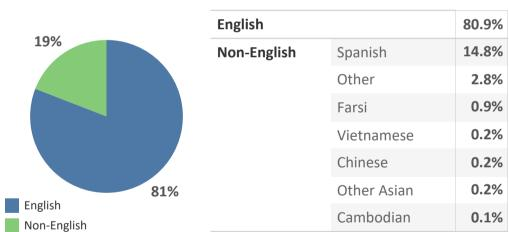
Page 1

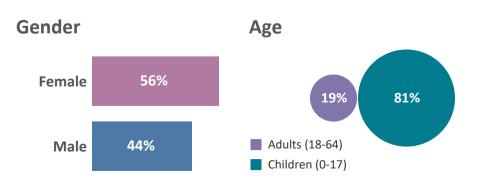


The California Work Opportunity and Responsibility to Kids (CalWORKs) Program provides time-limited cash aid, employment assistance and employment support services to eligible adults with children. Welfare to Work (WTW) is the mandatory employment and training program for CalWORKs adults. Clients must register for WTW unless exempted for a condition that prevents them from working.

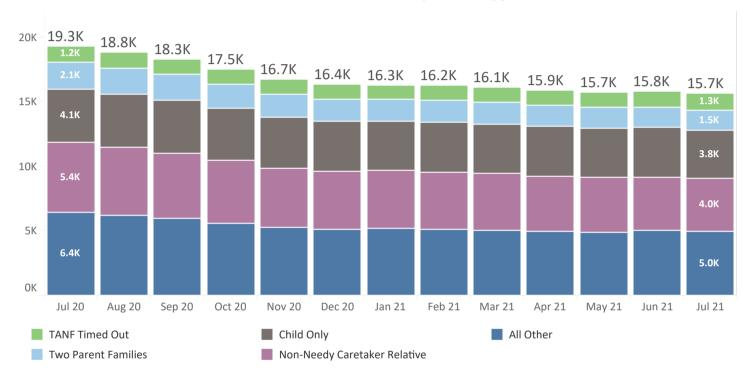
Ethnicity and Language



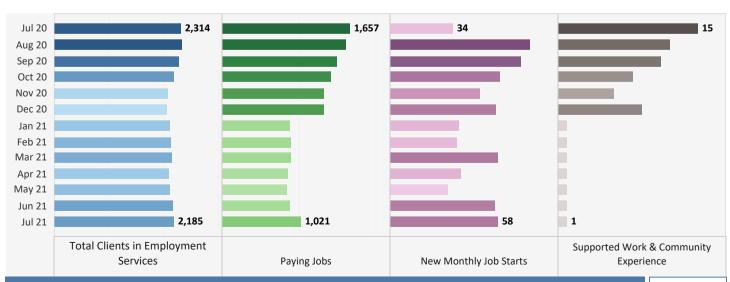




CalWORKs Individuals by Case Type




Welfare to Work Individuals

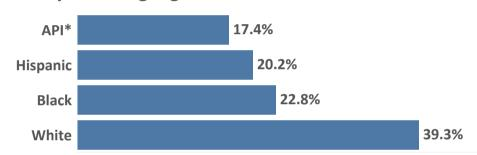


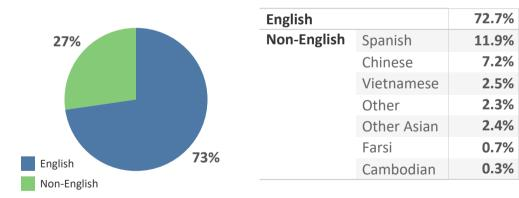
Definitions of terms appear on the last page *Asian/Pacific Islander

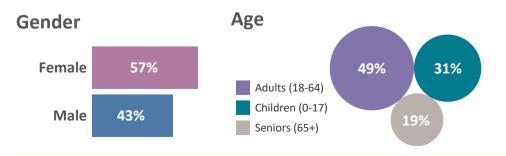
| CalFresh | Caseload | | % Difference |
|----------|----------|-------|--------------|
| 2020 | July | 83.9K | |
| 2021 | July | 78.6K | -6.3% |
| | | | |



Ethnicity and Language

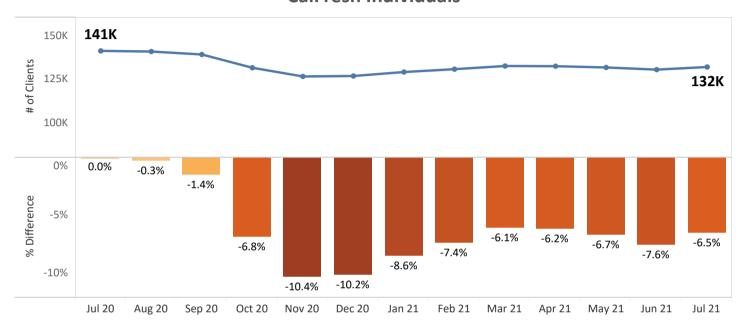




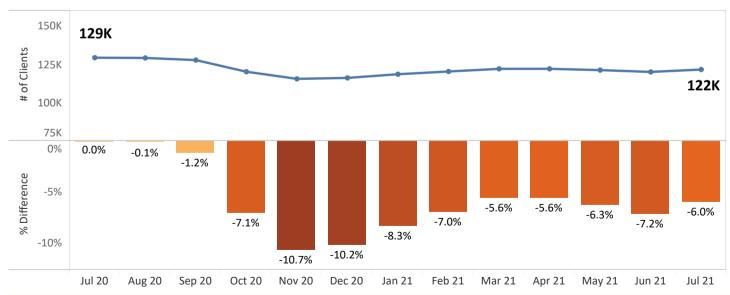


CalFresh (formerly known as Food Stamps) is California's version of the federal Supplemental Nutrition Assistance Program (SNAP). The CalFresh program helps to improve the health and well-being of qualified households and individuals by providing them a means to meet their nutritional needs.

CalFresh Individuals



Non-Assistance (NA) CalFresh Individuals



% change/difference is calculated relative to the first month in the observed year.

Ethnicity and Language

Black

API*

Hispanic

35%

English

Non-English

White



14.7%

English

65%

Non-English

22.3%

Spanish

Chinese

Other

Farsi

Other Asian

Vietnamese

Cambodian

30.7%

32.3%

65.4%

21.4%

5.6%

2.8%

2.2%

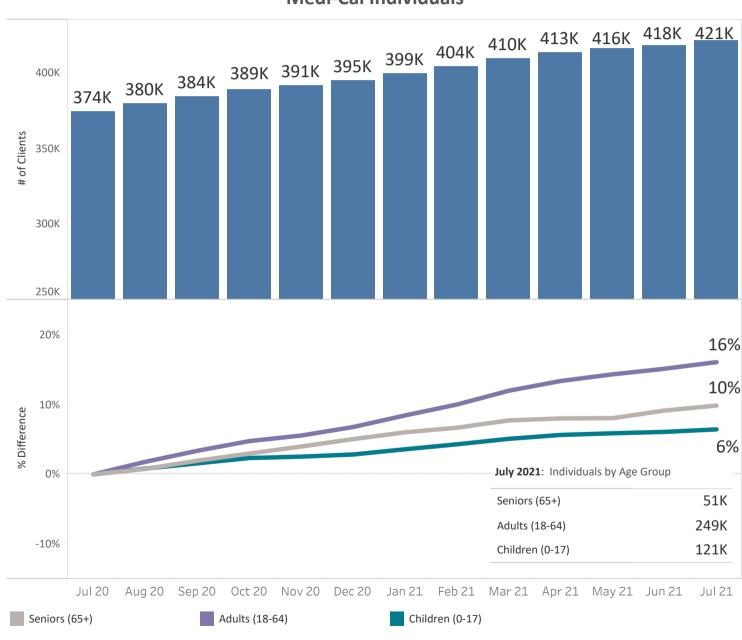
2.1%

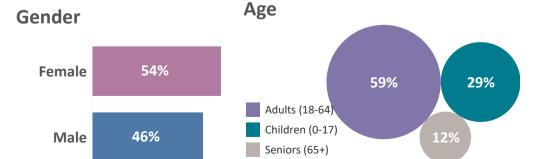
0.4%

0.1%

Medi-Cal is a public health insurance program which provides needed health care services for low-income individuals including families with children, seniors, persons with disabilities, foster care, pregnant women, and low income people with specific diseases such as tuberculosis, breast cancer, or HIV/AIDS. Medi-Cal is financed equally by the state and federal government

Medi-Cal Individuals

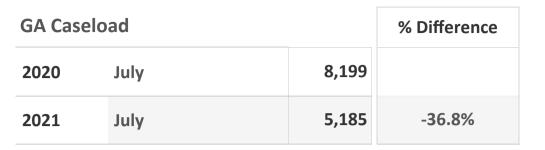




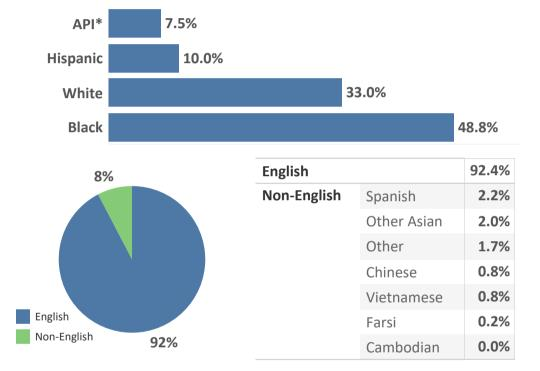
Data in this report represent estimates of service delivery units and summary counts. Actual counts may vary from 0% to 5% from similarly published reports. Reported numbers and percents shown here correspond to Medi-Cal clients enrolled by SSA.

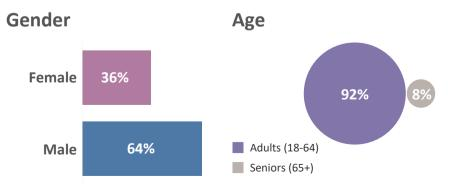
Definitions of terms appear on the last page *Asian/Pacific Islander

% change/difference is calculated relative to the first month in the observed year.



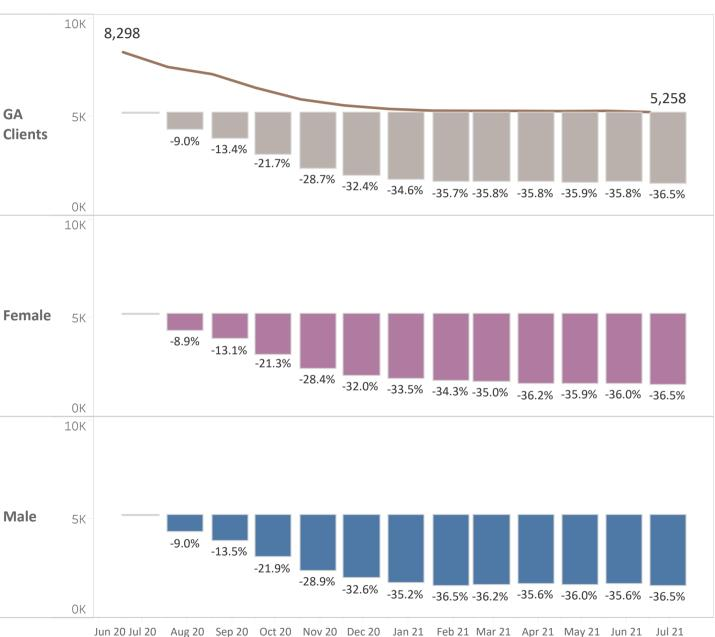
Ethnicity and Language





General Assistance (GA) provides cash aid to indigent adults and emancipated minors who are legal residents of Alameda County and who have no other means of support.

General Assistance Individuals



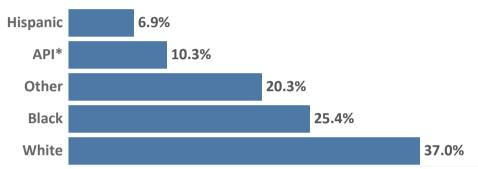
% change/difference is calculated relative to the first month in the observed year.

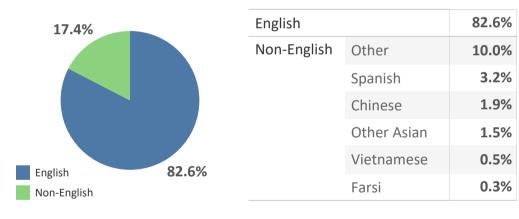
Definitions of terms appear on the last page *Asian/Pacific Islander

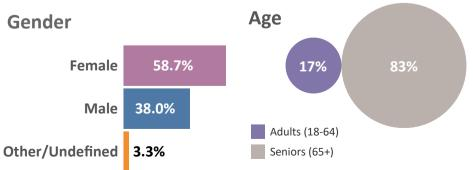
Data in this report represent estimates of service delivery units and summary counts. Actual counts may vary from 0% to 5% from similarly published reports.







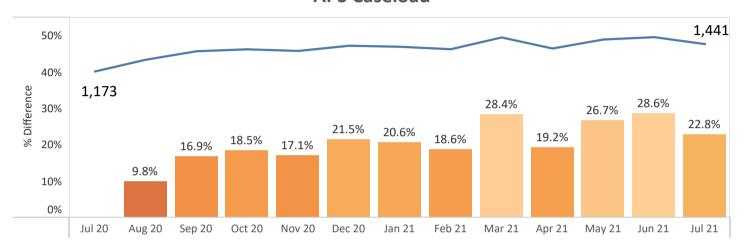




Data in this report represent estimates of service delivery units and summary counts. Actual counts may vary from 0% to 5% from similarly published reports.

Alameda County Division of Adult Protection (DAP) consists of Adult Protective Services (APS), Office of the Public Guardian-Conservator (PG/PC), and the Public Administrator's Office (PA). Together these programs provide a continuum of services that form a safety net for vulnerable adults.

APS Caseload



APS Referrals




% change/difference is calculated relative to the first month in the observed year.

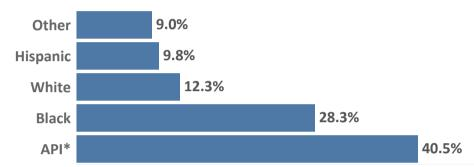
Definitions of terms appear on the last page *Asian/Pacific Islander

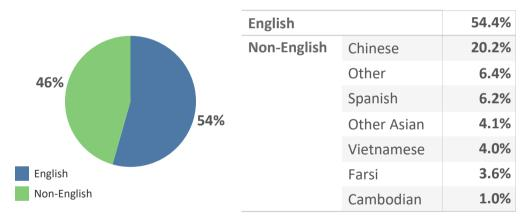
Page 6

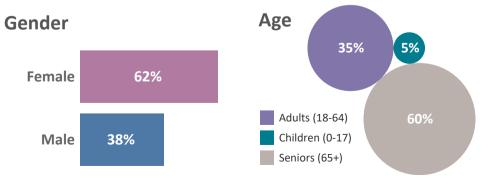
In-Home Supportive Services



Ethnicity and Language



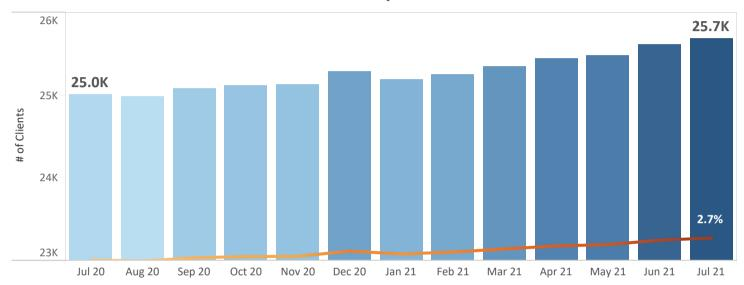




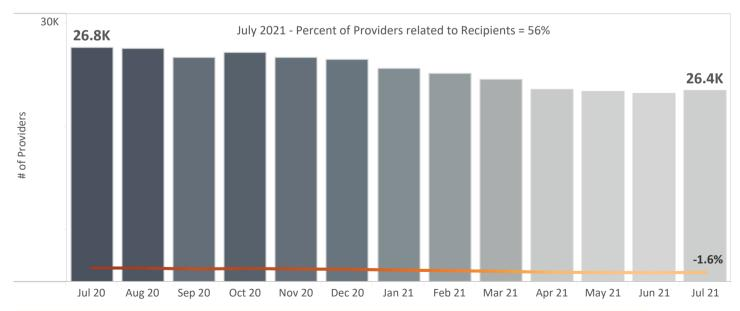
Data in this report represent estimates of service delivery units and summary counts. Actual counts may vary from 0% to 5% from similarly published reports.

IHSS provides in-home care for the elderly and persons with disabilities to support them in their own homes and communities, rather than placing them in more restrictive and expensive institutional care settings.

IHSS Recipients



IHSS Providers

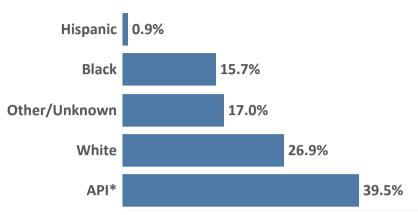


% change/difference is calculated relative to the first month in the observed year.

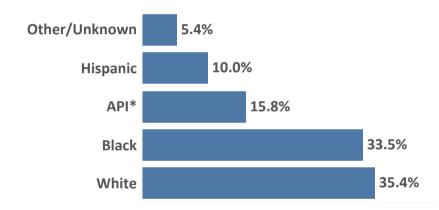
Definitions of terms appear on the last page *Asian/Pacific Islander

Page 7

Ethnicity - Congregate Meals



Ethnicity - Home Delivered Meals



Gender - Congregate Meals



Gender - Home Delivered Meals

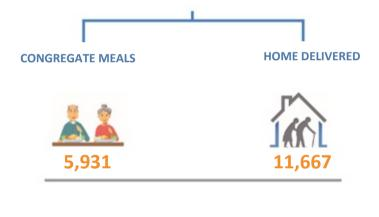


The Alameda County Area Agency on Aging (AAA) prevents isolation, premature institutionalization, abuse, and negative health outcomes for seniors. In partnership with County-based adult services programs and a wide network of community-based organizations, the AAA provides a continuum of care that is both responsive to seniors' needs and flexible in design.

Access to Nutritious Food

Congregate and home delivered meals are provided to Alameda County seniors who cannot prepare or obtain nutritionally adequate meals for themselves. These meals assist clients in maintaining a nutritious diet.

Total Individuals Served: 17,598



Total Meals Served: 97,639





Child care subsidies are made available to eligible families on a time-limited basis. These subsidies are vital to finding and maintaining employment, education, and training for families and providing an opportunity to support a child's development.

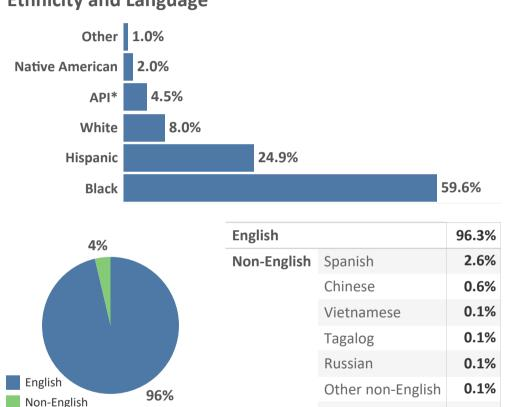
1,007 Children July 2021

82% CalWORKs Stage 1

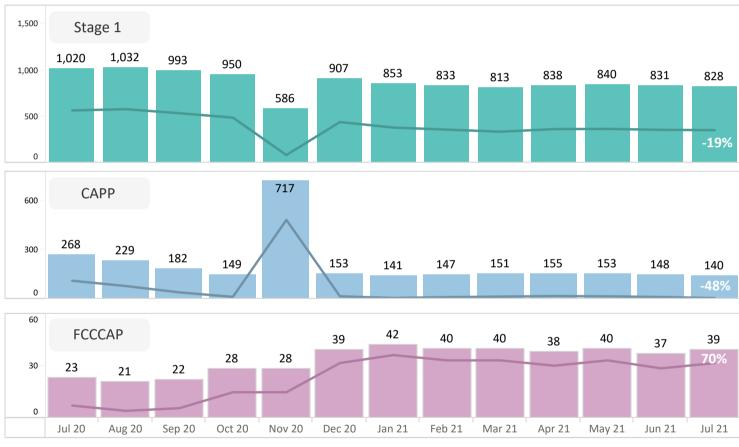
14% California Alternative Payment Program (CAPP)

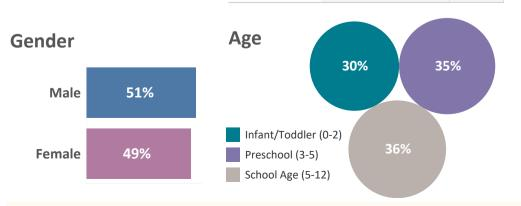
4% Foster Care Child Care Allowance Program (FCCCAP)

Ethnicity and Language




Child Care Individuals





French

0.1%





Demographics by Program - Individuals

| | | Medi | i-Cal | CalFr | esh | CalW | ORKs | General Assistance | | IHSS | | APS | | Child Welfare | | Child Care | |
|-------------------------------------|-----------|---------|--------|---------|------------------------|--------|--------|--------------------|---------------|--------|--------------|-------|--------|---------------|--------|------------|--------|
| Total Persons | | 420,818 | 100.0% | 131,815 | 5 100.0% 15,655 100.0% | | 5,258 | 100.0% | 25,681 100.0% | | 1,441 100.0% | | 1,778 | 100.0% | 1,007 | 100.0% | |
| Seniors (65+) Child Care (5-12) | Female | 29,859 | 7.1% | 15,406 | 11.7% | 1 | 0.0% | 245 | 4.7% | 9,467 | 36.9% | 725 | 50.3% | 0 | 0.0% | 177 | 17.6% |
| | Male | 20,779 | 4.9% | 10,007 | 7.6% | 3 | 0.0% | 152 | 2.9% | 4,271 | 16.6% | 436 | 30.3% | 0 | 0.0% | 180 | 17.9% |
| | Undefined | 3 | 0.0% | 1 | 0.0% | 0 | 0.0% | 0 | 0.0% | 0 | 0.0% | 40 | 2.8% | 0 | 0.0% | 0 | 0.0% |
| | Female | 135,994 | 32.3% | 38,586 | 29.3% | 2,380 | 15.2% | 1,669 | 31.7% | 5,981 | 23.3% | 121 | 8.4% | 248 | 13.9% | 157 | 15.6% |
| Adults (18-64) Child Care (3-5) | Male | 112,906 | 26.8% | 26,413 | 20.0% | 645 | 4.1% | 3,192 | 60.7% | 4,437 | 17.3% | 112 | 7.8% | 165 | 9.3% | 191 | 19.0% |
| | Undefined | 14 | 0.0% | 7 | 0.0% | 0 | 0.0% | 0 | 0.0% | 0 | 0.0% | 7 | 0.5% | 0 | 0.0% | 0 | 0.0% |
| | Female | 59,577 | 14.2% | 20,528 | 15.6% | 6,360 | 40.6% | 0 | 0.0% | 498 | 1.9% | 0 | 0.0% | 670 | 37.7% | 156 | 15.5% |
| Children (0-17) Child Care (0-2) | Male | 61,685 | 14.7% | 20,867 | 15.8% | 6,266 | 40.0% | 0 | 0.0% | 1,027 | 4.0% | 0 | 0.0% | 694 | 39.0% | 146 | 14.5% |
| , , | Undefined | 1 | 0.0% | 0 | 0.0% | 0 | 0.0% | 0 | 0.0% | 0 | 0.0% | 0 | 0.0% | 1 | 0.1% | 0 | 0.0% |
| Ethnicity | | 420,818 | 100.0% | 131,815 | 100.0% | 15,655 | 100.0% | 5,258 | 100.0% | 25,681 | 100.0% | 1,441 | 100.0% | 1,778 | 100.0% | 1,007 | 100.0% |
| API* | | 93,405 | 22.2% | 22,952 | 17.4% | 831 | 5.3% | 394 | 7.5% | 10,411 | 40.5% | 149 | 10.3% | 115 | 6.5% | 18 | 1.8% |
| Black | | 61,832 | 14.7% | 30,104 | 22.8% | 6,511 | 41.6% | 2,567 | 48.8% | 7,270 | 28.3% | 366 | 25.4% | 770 | 43.3% | 434 | 43.1% |
| Hispanic | | 128,791 | 30.6% | 26,684 | 20.2% | 4,572 | 29.2% | 526 | 10.0% | 2,525 | 9.8% | 100 | 6.9% | 621 | 34.9% | 254 | 25.2% |
| Native American | | 934 | 0.2% | 299 | 0.2% | 32 | 0.2% | 32 | 0.6% | 66 | 0.3% | 8 | 0.6% | 15 | 0.8% | 7 | 0.7% |
| White | | 135,697 | 32.2% | 51,767 | 39.3% | 3,709 | 23.7% | 1,737 | 33.0% | 3,166 | 12.3% | 533 | 37.0% | 232 | 13.0% | 42 | 4.2% |
| Other | | 159 | 0.0% | 9 | 0.0% | 0 | 0.0% | 2 | 0.0% | 2,243 | 8.7% | 285 | 19.8% | 25 | 1.4% | 252 | 25.0% |
| Language | | 420,818 | 100.0% | 131,815 | 100.0% | 15,655 | 100.0% | 5,258 | 100.0% | 25,681 | 100.0% | 1,441 | 100.0% | 1,778 | 100.0% | 1,007 | 100.0% |
| English | | 275,142 | 65.4% | 95,850 | 72.7% | 12,663 | 80.9% | 4,856 | 92.4% | 13,977 | 54.4% | 1,190 | 82.6% | 1,551 | 87.2% | 977 | 97.0% |
| Cambodian | | 534 | 0.1% | 373 | 0.3% | 12 | 0.1% | 2 | 0.0% | 254 | 1.0% | 3 | 0.2% | 0 | 0.0% | 0 | 0.0% |
| Chinese | | 31,665 | 7.5% | 11,482 | 8.7% | 50 | 0.3% | 115 | 2.2% | 5,196 | 20.2% | 27 | 1.9% | 9 | 0.5% | 6 | 0.6% |
| Farsi | | 1,715 | 0.4% | 986 | 0.7% | 136 | 0.9% | 10 | 0.2% | 924 | 3.6% | 5 | 0.3% | 2 | 0.1% | 0 | 0.0% |
| Other | | 9,395 | 2.2% | 3,069 | 2.3% | 432 | 2.8% | 88 | 1.7% | 1,647 | 6.4% | 144 | 10.0% | 18 | 1.0% | 4 | 0.4% |
| Other Asian | | 3,838 | 0.9% | 1,118 | 0.8% | 11 | 0.1% | 30 | 0.6% | 1,054 | 4.1% | 19 | 1.3% | 2 | 0.1% | 0 | 0.0% |
| Spanish | | 89,876 | 21.4% | 15,652 | 11.9% | 2,312 | 14.8% | 116 | 2.2% | 1,591 | 6.2% | 46 | 3.2% | 195 | 11.0% | 19 | 1.9% |
| Vietnamese | | 8,653 | 2.1% | 3,285 | 2.5% | 39 | 0.2% | 41 | 0.8% | 1,038 | 4.0% | 7 | 0.5% | 1 | 0.1% | 1 | 0.1% |

| | | Med | i-Cal | CalF | resh | CalW | ORKs | General A | ssistance | IHSS APS | | Child Welfare | | Child Care | | | |
|----------------------|---------------|---------|--------|---------|--------|--------|--------|-----------|-----------|----------|--------|---------------|--------|------------|--------|-------|--------|
| Total Persons | | 420,818 | 100.0% | 131,815 | 100.0% | 15,655 | 100.0% | 5,258 | 100.0% | 25,681 | 100.0% | 1,441 | 100.0% | 1,778 | 100.0% | 1,007 | 100.0% |
| North County | Alameda | 14,736 | 3.5% | 4,733 | 3.6% | 407 | 2.6% | 109 | 2.1% | 994 | 3.9% | 73 | 5.1% | 50 | 2.8% | 15 | 1.5% |
| | Albany | 3,055 | 0.7% | 604 | 0.5% | 83 | 0.5% | 9 | 0.2% | 77 | 0.3% | 12 | 0.8% | 4 | 0.2% | 1 | 0.1% |
| | Berkeley | 16,016 | 3.8% | 6,733 | 5.1% | 442 | 2.8% | 316 | 6.0% | 1,244 | 4.8% | 126 | 8.7% | 46 | 2.6% | 24 | 2.4% |
| | Emeryville | 2,866 | 0.7% | 1,088 | 0.8% | 117 | 0.7% | 52 | 1.0% | 220 | 0.9% | 12 | 0.8% | 10 | 0.6% | 8 | 0.8% |
| | Oakland | 158,843 | 37.7% | 62,044 | 47.1% | 8,620 | 55.1% | 3,235 | 61.5% | 11,134 | 43.4% | 554 | 38.4% | 661 | 37.2% | 475 | 47.2% |
| | Piedmont | 578 | 0.1% | 118 | 0.1% | | | 5 | 0.1% | 35 | 0.1% | 10 | 0.7% | 1 | 0.1% | 0 | 0.0% |
| Tri-City | Fremont | 36,767 | 8.7% | 8,920 | 6.8% | 787 | 5.0% | 228 | 4.3% | 2,520 | 9.8% | 98 | 6.8% | 85 | 4.8% | 56 | 5.6% |
| | Newark | 9,868 | 2.3% | 2,246 | 1.7% | 203 | 1.3% | 44 | 0.8% | 640 | 2.5% | 22 | 1.5% | 31 | 1.7% | 17 | 1.7% |
| | Union City | 17,232 | 4.1% | 4,441 | 3.4% | 389 | 2.5% | 94 | 1.8% | 1,272 | 5.0% | 42 | 2.9% | 31 | 1.7% | 37 | 3.7% |
| Central | Castro Valley | 10,648 | 2.5% | 2,443 | 1.9% | 212 | 1.4% | 63 | 1.2% | 544 | 2.1% | 42 | 2.9% | 27 | 1.5% | 13 | 1.3% |
| County | Hayward | 65,332 | 15.5% | 16,799 | 12.7% | 2,077 | 13.3% | 581 | 11.0% | 3,051 | 11.9% | 189 | 13.1% | 178 | 10.0% | 181 | 18.0% |
| | San Leandro | 36,799 | 8.7% | 11,011 | 8.4% | 1,183 | 7.6% | 229 | 4.4% | 1,999 | 7.8% | 113 | 7.8% | 100 | 5.6% | 64 | 6.4% |
| | San Lorenzo | 8,534 | 2.0% | 2,279 | 1.7% | 206 | 1.3% | 60 | 1.1% | 455 | 1.8% | 27 | 1.9% | 13 | 0.7% | 22 | 2.2% |
| Tri-Valley | Dublin | 7,405 | 1.8% | 1,833 | 1.4% | 157 | 1.0% | 24 | 0.5% | 526 | 2.0% | 18 | 1.2% | 16 | 0.9% | 27 | 2.7% |
| | Livermore | 13,607 | 3.2% | 3,163 | 2.4% | 371 | 2.4% | 102 | 1.9% | 488 | 1.9% | 51 | 3.5% | 32 | 1.8% | 45 | 4.5% |
| | Pleasanton | 7,457 | 1.8% | 1,527 | 1.2% | 133 | 0.8% | 30 | 0.6% | 423 | 1.6% | 41 | 2.8% | 21 | 1.2% | 5 | 0.5% |
| Other | Other | 11,075 | 2.6% | 1,833 | 1.4% | 268 | 1.7% | 77 | 1.5% | 58 | 0.2% | 11 | 0.8% | 472 | 26.5% | | |
| | SAN RAMON | | | | | | | | | 1 | 0.0% | | | | | | |
| Other | Other | | | | | | | | | | | | | | | 17 | 1.7% |

Definition of Terms

CalWORKs

Two Parent Families: Families with children living in the home with two non-disabled, natural or adoptive parents.

Non-Needy Caretaker Relative: Families with children living in the home whose natural or adoptive parents are ineligible or excluded from receiving assistance.

Temporary Assistance for Needy Families (TANF) Timed-Out: Families with children living in the home whose parents are ineligible to receive assistance because an adult head-of-household or spouse of a head-of-household has received federal TANF assistance for a total of 48 cumulative months.

Child-Only: Families with children living in the home whose parents are ineligible to receive assistance.

Total Clients in Welfare to Work: All active CalWORKs adults who have been registered into the Welfare to Work (WTW) program. WTW is the mandatory employment and training program for CalWORKs adults. Clients must register for WTW unless exempted for a condition that prevents them from working. Not all registered WTW clients are actively engaged in the program, as they may be scheduled for activities that have not yet begun, between activities, or non-compliant prior to sanction.

Subsidized Work and Community Experience: Includes public or private sector employment under the close supervision of the activity provider that helps provide basic job skills and can help lead to eventual unsubsidized employment.

Paying Jobs: Includes unsubsidized and subsidized, public and private sector jobs and self-employment.

CalFresh

Non-Assistance CalFresh Individuals: Client receives CalFresh assistance but does not receive a monthly cash grant under the California Work Opportunity and Responsibility to Kids (CalWORKs) program or other state-funded program.

All CalFresh Individuals: All clients receiving CalFresh.

Non-Assistance CalFresh Caseloads: Non-Assistance CalFresh recipients are those who get CalFresh each month, but do not receive a monthly cash grant under the California Work Opportunity and Responsibility to Kids (CalWORKs) program.

All CalFresh Caseloads: All cases receiving CalFresh.

Child Welfare

THP+FC: Transitional Housing Program plus Foster Care, which provides supportive housing for older teens and non-minor dependents.

Non-Minor Dependents: Youth ages 18-20 in Extended Foster Care under AB12.

SILP: Supervised Independent Living Placement.

Guardian Home: Placement with court-appointed legal guardian.

Relative/NREFM: Relative/Non-Relative Extended Family Member.

Group Home: 24-Hour staffed residential and/or treatment facility for foster youth.

Foster Family Home: County licensed foster care home.

Foster Family Agency Home: Foster home certified by a Foster Family Agency.

STRTP: Short Term Residential Therapeutic Program.

Child Care

CalWORKs Stage One: Supports a family's access to immediate and continuous child care as parents/caregivers participate in their welfare-to-work activities.

California Alternative Payment Program (CAPP): Provides child care to low to moderate income families. Families must be working, enrolled in training towards a vocational goal, physically or mentally incapacitated, or seeking employment.

Foster Care Child Care Allowance Program (FCCCAP): Provides a time limited "bridge" to longer term child care solutions used at the time of placement to stabilize children in the best possible setting.

Single Parent: Sole parent/caretaker who lives with and is legally/financially responsible for the child.

Licensed Family Child Care (FCC): A business which provides child care in an individual's private home. FCCs vary widely and can care for a few children to a large family child care home that cares for up to 14 children.

Center-Based Program: (also known as "Child Care Center" or "Day Care Center") Any child care facility of any capacity, other than a family child care home as defined in Education Code - Section 102352f.(1).

License-Exempt: Child care providers who can operate legally without a license.