### **ALAMEDA COUNTY**

# **Social Services Agency**

June 2022 MONTHLY REPORT



### **Our Mission**

To promote the economic and social well-being of individuals, families, neighborhoods and communities.

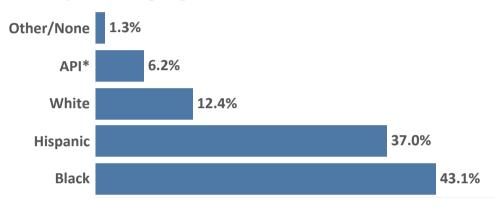
Our agency serves one in four Alameda County residents, totaling approximately 484,000 people. We work collectively and in partnership with over 150 organizations to serve the needs of the community.

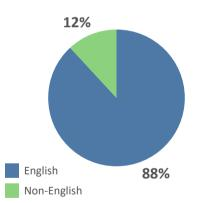


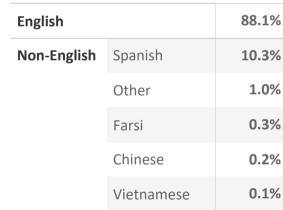


Data in this report represent estimates of service delivery units and summary counts. All the service delivery units speak to efforts made in May 2022 unless otherwise specified. Actual counts may vary from 0% to 5% from similarly published reports.

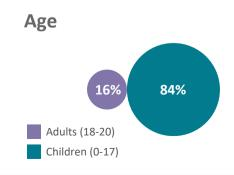






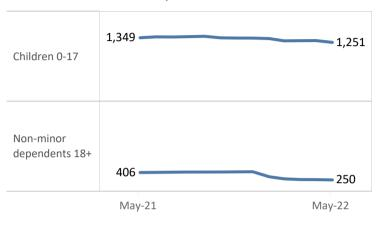


### Gender

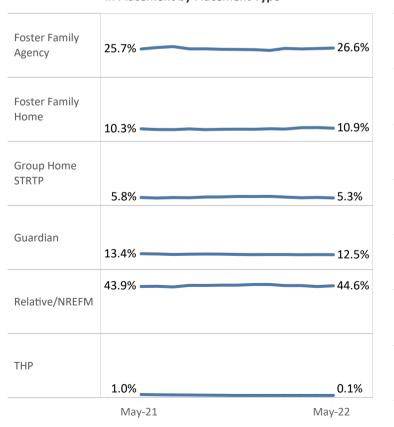


Child Welfare (CW) provides services to improve the lives of children and families in Alameda County by serving children and youth who have experienced, or are at risk of experiencing, abuse or neglect.

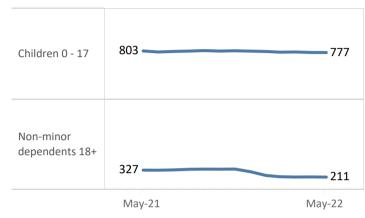
# Child Welfare Children and Non-Minor Dependent Youth in Cases



# Child Welfare Children 0 - 17 in Placement by Placement Type



### Child Welfare Children and Non-Minor Dependents in Out-Of-Home Placements



AB 12: Child Welfare Non-Minor Dependent Youth 18+ in Placement by Placement Type

Foster Family Agency	3.4%	4.7%
Foster Family Home	1.5%	2.4%
Group Home STRTP	2.8%	3.8%
Guardian	7.1%	8.5%
Relative/NREFM	3.1%	9.0%
SILP	36.7%	29.9%
THP	45.4%	41.7%
	May-21	May-22

Definitions of terms appear on the last page \*Asian/Pacific Islander

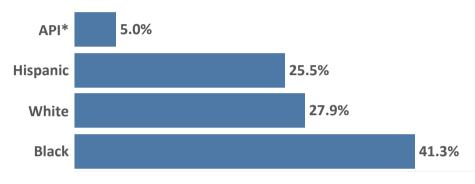
 CalWORKs Caseload
 % Difference

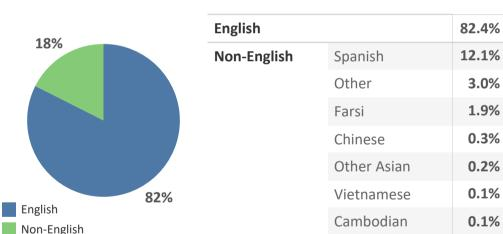
 2021
 May
 7,054

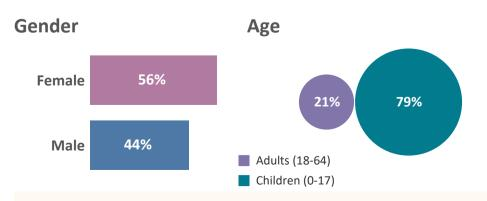
 2022
 May
 7,703
 +9.2%

The California Work Opportunity and Responsibility to Kids (CalWORKs) Program provides time-limited cash aid, employment assistance and employment support services to eligible adults with children. Welfare to Work (WTW) is the mandatory employment and training program for CalWORKs adults. Clients must register for WTW unless exempted for a condition that prevents them from working.

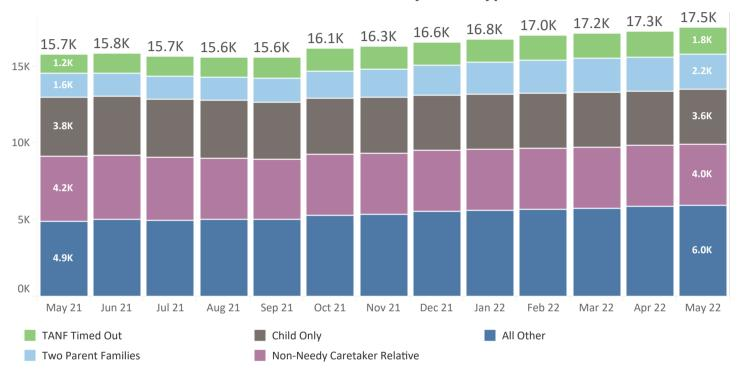
## **Ethnicity and Language**



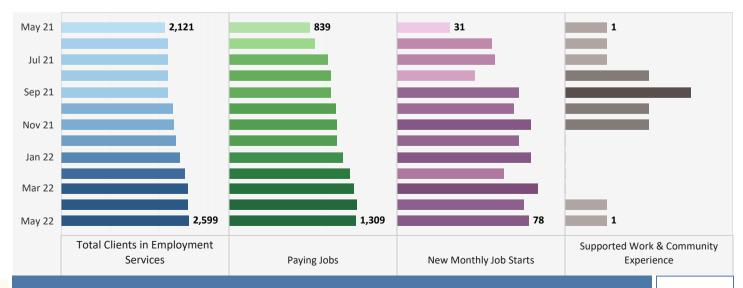




## **CalWORKs Individuals by Case Type**



### Welfare to Work Individuals

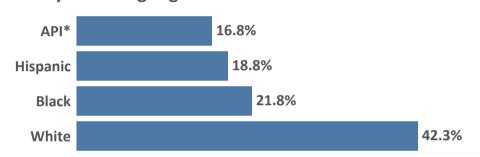


Definitions of terms appear on the last page \*Asian/Pacific Islander

CalFresh	% Difference		
2021	May	79.0K	
2022	May	88.9K	+12.6%
NA CalFr	esh Caseload		% Difference
2021	May	75.3K	

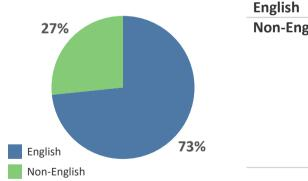
May

2022

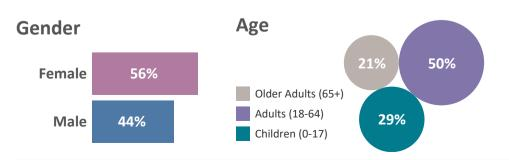


85.1K

+13.0%

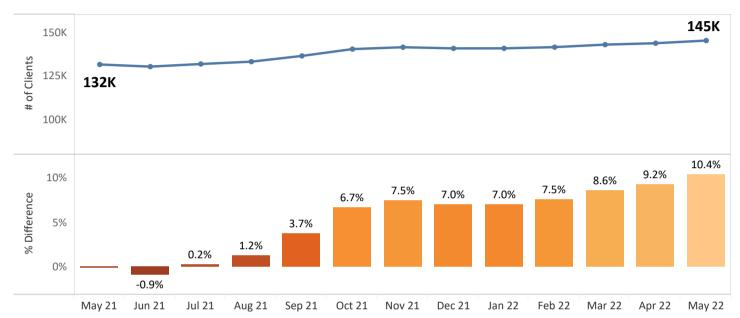


English		73.4%
Non-English	Spanish	11.1%
	Chinese	7.2%
	Other Asian	2.5%
	Vietnamese	2.4%
	Other	2.3%
	Farsi	0.9%
	Cambodian	0.3%

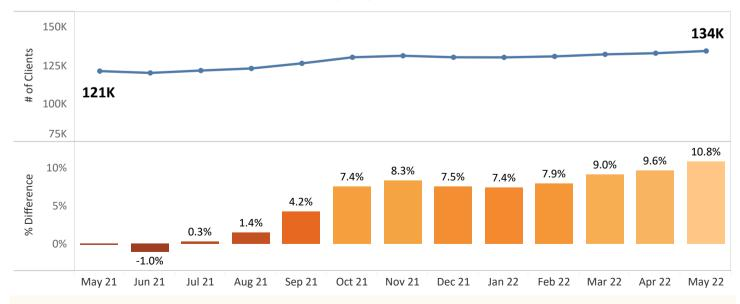


CalFresh (formerly known as Food Stamps) is California's version of the federal Supplemental Nutrition Assistance Program (SNAP). The CalFresh program helps to improve the health and well-being of qualified households and individuals by providing them a means to meet their nutritional needs.

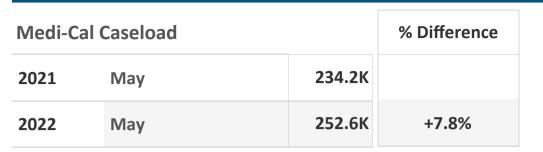
### **CalFresh Individuals**



# Non-Assistance (NA) CalFresh Individuals

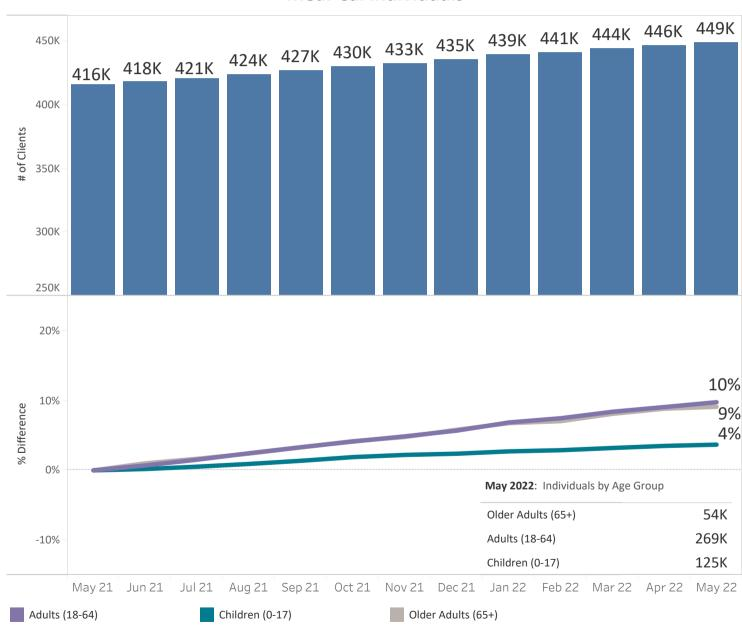


% change/difference is calculated relative to the first month in the observed year.



Medi-Cal is a public health insurance program which provides needed health care services for low-income individuals including families with children, older adults, persons with disabilities, foster care, pregnant women, and low income people with specific diseases such as tuberculosis, breast cancer, or HIV/AIDS. Medi-Cal is financed equally by the state and federal government

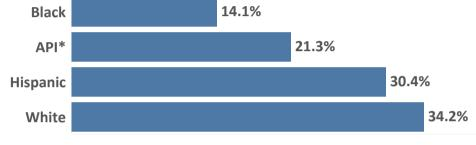
## Medi-Cal Individuals




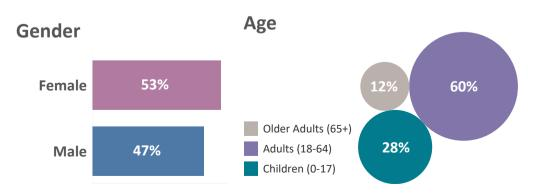
% change/difference is calculated relative to the first month in the observed year.

Definitions of terms appear on the last page \*Asian/Pacific Islander

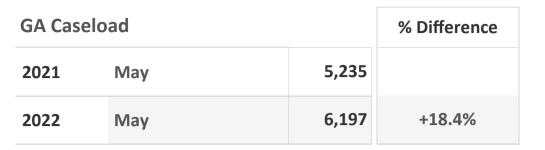


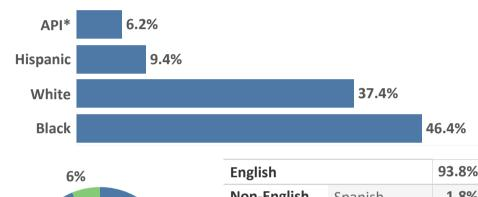





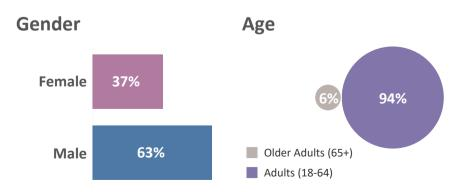


Data in this report represent estimates of service delivery units and summary counts. Actual counts may vary from 0% to 5% from similarly published reports. Reported numbers and percents shown here correspond to Medi-Cal clients enrolled by SSA.



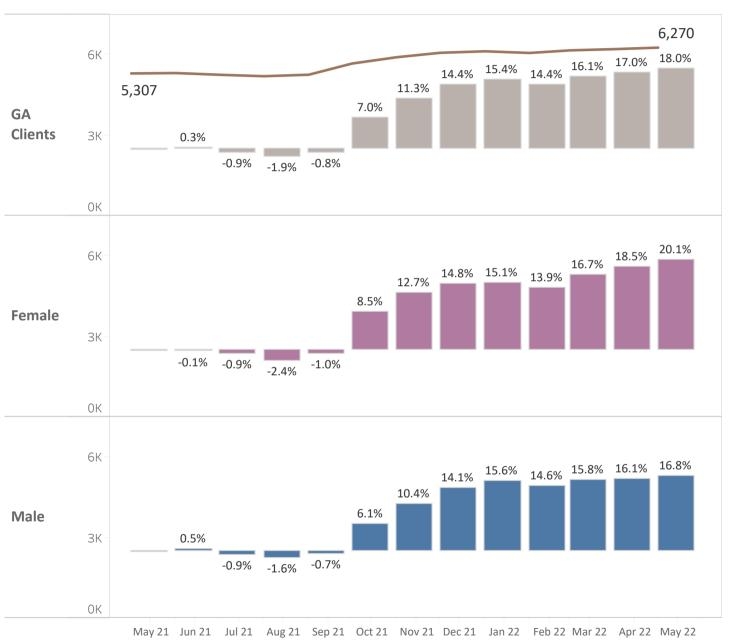






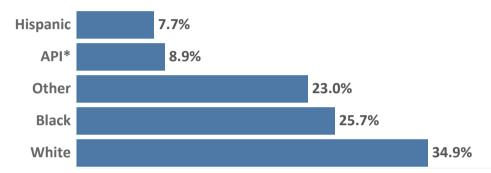
General Assistance (GA) provides cash aid to indigent adults and emancipated minors who are legal residents of Alameda County and who have no other means of support.

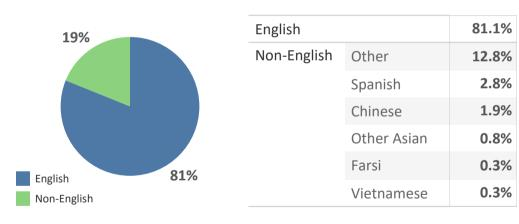
### **General Assistance Individuals**

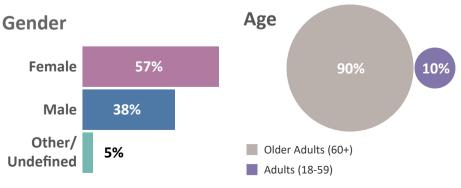


% change/difference is calculated relative to the first month in the observed year.





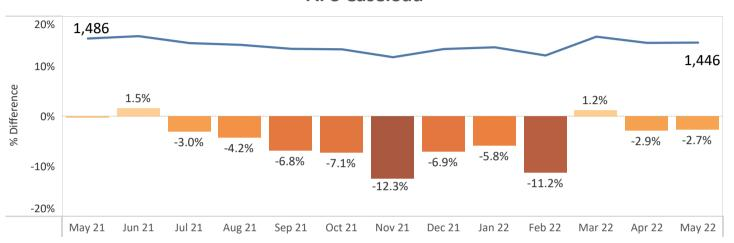




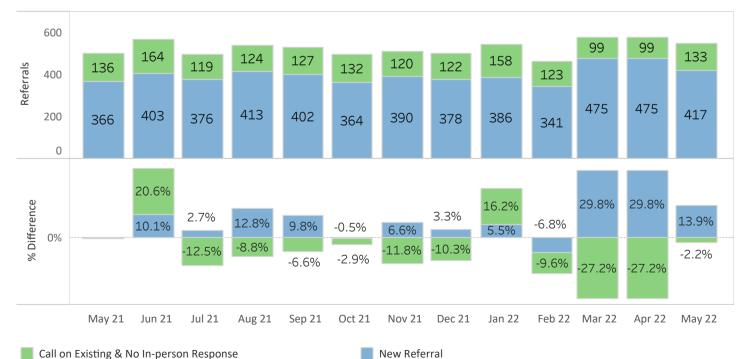
Data in this report represent estimates of service delivery units and summary counts. Actual counts may vary from 0% to 5% from similarly published reports.

Alameda County Division of Adult Protection (DAP) consists of Adult Protective Services (APS), Office of the Public Guardian-Conservator (PG/PC), and the Public Administrator's Office (PA). Together these programs provide a continuum of services that form a safety net for vulnerable adults.

### **APS Caseload**



### **APS Referrals**




% change/difference is calculated relative to the first month in the observed year.

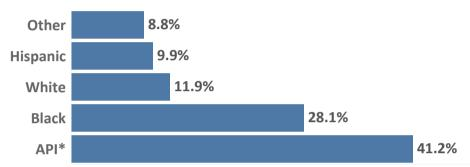
Definitions of terms appear on the last page \*Asian/Pacific Islander

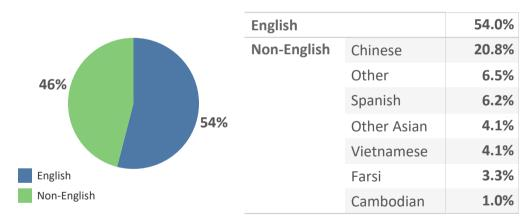
Page 6

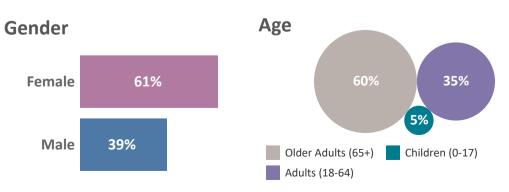
# **In-Home Supportive Services**



# **Ethnicity and Language**



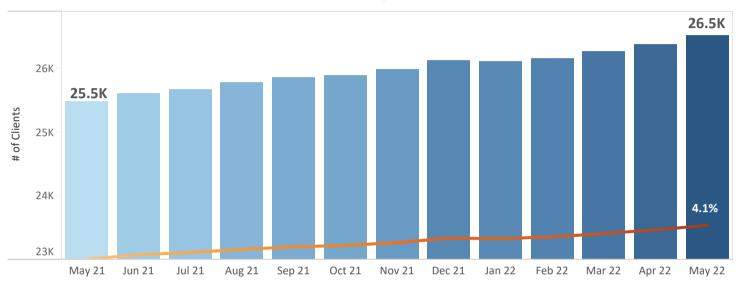




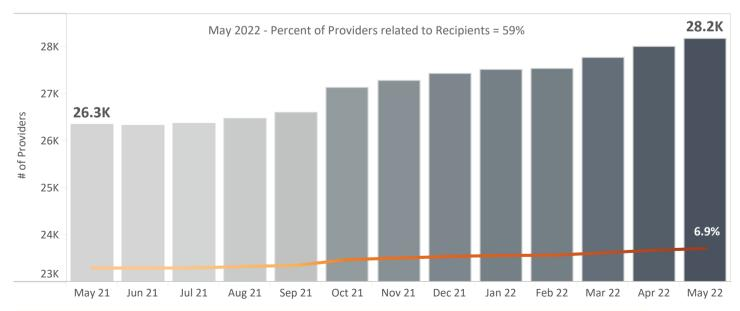
Data in this report represent estimates of service delivery units and summary counts. Actual counts may vary from 0% to 5% from similarly published reports.

IHSS provides in-home care for the elderly and persons with disabilities to support them in their own homes and communities, rather than placing them in more restrictive and expensive institutional care settings.

## **IHSS Recipients**



### **IHSS Providers**

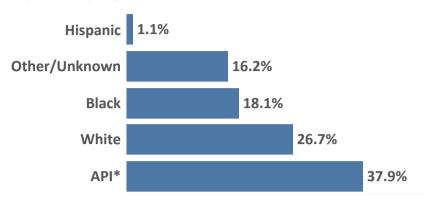


% change/difference is calculated relative to the first month in the observed year.

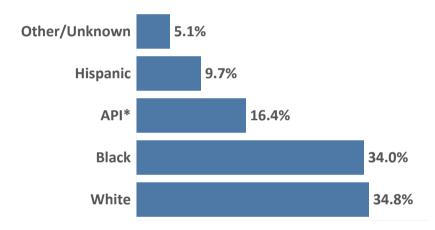
Definitions of terms appear on the last page \*Asian/Pacific Islander

Page 7

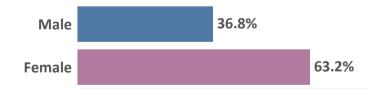
## **Ethnicity - Congregate Meals**




### **Ethnicity - Home Delivered Meals**



### **Gender - Congregate Meals**



### **Gender - Home Delivered Meals**



The Alameda County Area Agency on Aging (AAA) prevents isolation, premature institutionalization, abuse, and negative health outcomes for older adults. In partnership with County-based adult services programs and a wide network of community-based organizations, the AAA provides a continuum of care that is both responsive to older adults' needs and flexible in design.

### **Access to Nutritious Food**

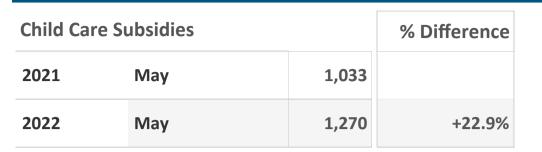
Congregate and home delivered meals are provided to Alameda County older adults who cannot prepare or obtain nutritionally adequate meals for themselves. These meals assist clients in maintaining a nutritious diet.

# Total Individuals Served: 19,143



# Total Meals Served: 108,159





Child care subsidies are made available to eligible families on a time-limited basis. These subsidies are vital to finding and maintaining employment, education, and training for families and providing an opportunity to support a child's development.

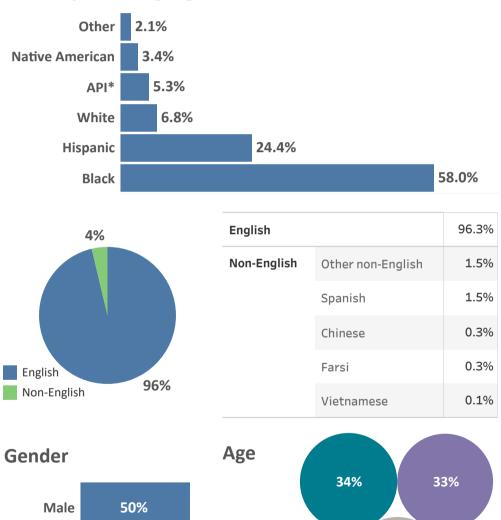
**1,270**Children May 2022

81%
CalWORKs Stage 1

15%
California Alternative
Payment Program (CAPP)

4%
Foster Care Child Care
Allowance Program (FCCCAP)

## **Ethnicity and Language**



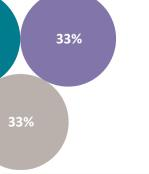
Infant/Toddler (0-2)

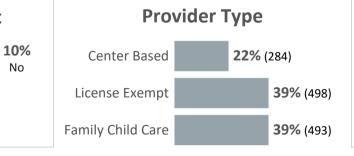
Preschool (3-5)

School Age (5-12)

### Child Care Individuals









Data in this report represent estimates of service delivery units and summary counts. Actual counts may vary from 0% to 5% from similarly published reports.

50%

Female

90%

Yes

**Single Parent** 

		Medi	i-Cal	al CalFresh		CalWORKs		General Assistance		IHSS		APS**		Child Welfare		Child Care	
Total Persons		448,507	100.0%	145,205	100.0%	17,496	100.0%	6,270	100.0%	26,519	100.0%	1,446	100.0%	1,501	100.0%	1,270	100.0%
	Female	31,804	7.1%	18,096	12.5%	1	0.0%	241	3.8%	9,452	35.6%	752	52.0%	0	0.0%	201	15.8%
Older Adults (65+) Child Care (5-12)	Male	22,537	5.0%	12,018	8.3%	9	0.1%	150	2.4%	4,358	16.4%	494	34.2%	0	0.0%	219	17.2%
, ,	Undefined	6	0.0%	2	0.0%	0	0.0%	0	0.0%	0	0.0%	60	4.1%	0	0.0%	0	0.0%
	Female	146,108	32.6%	42,595	29.3%	2,863	16.4%	2,083	33.2%	6,296	23.7%	70	4.8%	135	9.0%	213	16.8%
Adults (18-64) Child Care (3-5)	Male	122,973	27.4%	29,822	20.5%	855	4.9%	3,796	60.5%	4,690	17.7%	62	4.3%	115	7.7%	205	16.1%
	Undefined	12	0.0%	5	0.0%	0	0.0%	0	0.0%	0	0.0%	8	0.6%	0	0.0%	0	0.0%
	Female	61,321	13.7%	21,061	14.5%	6,939	39.7%	0	0.0%	552	2.1%	0	0.0%	615	41.0%	216	17.0%
Children (0-17) Child Care (0-2)	Male	63,743	14.2%	21,604	14.9%	6,828	39.0%	0	0.0%	1,171	4.4%	0	0.0%	634	42.2%	216	17.0%
	Undefined	3	0.0%	2	0.0%	1	0.0%	0	0.0%	0	0.0%	0	0.0%	2	0.1%	0	0.0%
Ethnicity		448,507	100.0%	145,205	100.0%	17,496	100.0%	6,270	100.0%	26,519	100.0%	1,446	100.0%	1,501	100.0%	1,270	100.0%
API*		95,321	21.3%	24,448	16.8%	880	5.0%	386	6.2%	10,933	41.2%	128	8.9%	92	6.1%	68	5.4%
Black		63,059	14.1%	31,662	21.8%	7,224	41.3%	2,912	46.4%	7,457	28.1%	371	25.7%	642	42.8%	741	58.3%
Hispanic		136,185	30.4%	27,281	18.8%	4,461	25.5%	589	9.4%	2,632	9.9%	111	7.7%	550	36.6%	304	23.9%
Native American		995	0.2%	340	0.2%	45	0.3%	41	0.7%	74	0.3%	10	0.7%	13	0.9%	44	3.5%
White		152,796	34.1%	61,464	42.3%	4,886	27.9%	2,342	37.4%	3,152	11.9%	504	34.9%	184	12.3%	86	6.8%
Other		151	0.0%	10	0.0%	0	0.0%	0	0.0%	2,271	8.6%	322	22.3%	20	1.3%	27	2.1%
Language		448,507	100.0%	145,205	100.0%	17,496	100.0%	6,270	100.0%	26,519	100.0%	1,446	100.0%	1,501	100.0%	1,270	100.0%
English		294,021	65.6%	106,549	73.4%	14,423	82.4%	5,883	93.8%	14,326	54.0%	1,173	81.1%	1,322	88.1%	1,223	96.3%
Cambodian		530	0.1%	404	0.3%	9	0.1%	4	0.1%	268	1.0%	2	0.1%	0	0.0%	0	0.0%
Chinese		32,784	7.3%	12,849	8.8%	66	0.4%	106	1.7%	5,505	20.8%	28	1.9%	3	0.2%	4	0.3%
Farsi		2,082	0.5%	1,361	0.9%	328	1.9%	10	0.2%	882	3.3%	4	0.3%	5	0.3%	4	0.3%
Other		9,736	2.2%	3,302	2.3%	518	3.0%	81	1.3%	1,732	6.5%	185	12.8%	13	0.9%	19	1.5%
Other Asian		3,941	0.9%	1,277	0.9%	13	0.1%	29	0.5%	1,076	4.1%	10	0.7%	2	0.1%	0	0.0%
Spanish		96,794	21.6%	16,048	11.1%	2,114	12.1%	114	1.8%	1,648	6.2%	40	2.8%	155	10.3%	19	1.5%
Vietnamese		8,619	1.9%	3,415	2.4%	25	0.1%	43	0.7%	1,082	4.1%	4	0.3%	1	0.1%	1	0.1%

<sup>\*</sup>Asian/Pacific Islander

<sup>\*\*</sup> as of January 2022, APS Age Groups are Adults (18-59) and Older Adults (60+)

		Medi-Cal		CalFresh		CalWORKs		General Assistance		IHSS		APS		Child Welfare		Child Care	
Total Persons		448,507	100.0%	145,205	100.0%	17,496	100.0%	6,270	100.0%	26,519	100.0%	1,446	100.0%	1,501	100.0%	1,270	100.0%
North County	Alameda	15,671	3.5%	5,290	3.6%	571	3.3%	138	2.2%	1,048	4.0%	67	4.6%	43	2.9%	18	1.4%
	Albany	3,283	0.7%	720	0.5%	78	0.4%	13	0.2%	74	0.3%	15	1.0%	6	0.4%	7	0.6%
	Berkeley	17,196	3.8%	8,856	6.1%	469	2.7%	381	6.1%	1,252	4.7%	154	10.7%	32	2.1%	32	2.5%
	Emeryville	3,167	0.7%	1,185	0.8%	143	0.8%	59	0.9%	236	0.9%	22	1.5%	6	0.4%	25	2.0%
	Oakland	167,368	37.3%	65,317	45.0%	9,136	52.2%	3,734	59.6%	11,452	43.2%	542	37.5%	478	31.8%	607	47.8%
	Piedmont	616	0.1%	127	0.1%	1	0.0%	4	0.1%	32	0.1%	9	0.6%	2	0.1%	0	0.0%
Tri-City	Fremont	39,714	8.9%	10,378	7.1%	1,136	6.5%	313	5.0%	2,611	9.8%	88	6.1%	56	3.7%	85	6.7%
	Newark	10,464	2.3%	2,502	1.7%	240	1.4%	64	1.0%	654	2.5%	34	2.4%	18	1.2%	12	0.9%
	Union City	17,938	4.0%	4,834	3.3%	484	2.8%	100	1.6%	1,285	4.8%	49	3.4%	25	1.7%	56	4.4%
Central	Castro Valley	11,261	2.5%	2,783	1.9%	220	1.3%	76	1.2%	560	2.1%	40	2.8%	32	2.1%	20	1.6%
County	Hayward	69,529	15.5%	18,833	13.0%	2,435	13.9%	725	11.6%	3,118	11.8%	154	10.7%	146	9.7%	204	16.1%
	San Leandro	39,608	8.8%	12,491	8.6%	1,287	7.4%	293	4.7%	2,120	8.0%	98	6.8%	78	5.2%	106	8.3%
	San Lorenzo	9,092	2.0%	2,381	1.6%	201	1.1%	73	1.2%	466	1.8%	18	1.2%	26	1.7%	12	0.9%
Tri-Valley	Dublin	8,167	1.8%	2,147	1.5%	176	1.0%	42	0.7%	568	2.1%	29	2.0%	16	1.1%	21	1.7%
	Livermore	14,517	3.2%	3,454	2.4%	392	2.2%	133	2.1%	518	2.0%	50	3.5%	50	3.3%	39	3.1%
	Pleasanton	8,108	1.8%	1,763	1.2%	163	0.9%	30	0.5%	437	1.6%	59	4.1%	14	0.9%	6	0.5%
Other	Other	12,808	2.9%	2,144	1.5%	364	2.1%	92	1.5%	88	0.3%	18	1.2%	473	31.5%	20	1.6%

		Medi	-Cal	CalFr	esh	CalWORKs		General Assistance		IHSS		APS		Child Welfare		Child Care	
<b>Total Cases</b>		252,590	100.0%	88,927	100.0%	7,703	100.0%	6,197	100.0%	26,519	100.0%	1,446	100.0%	1,501	100.0%	1,270	100.0%
North County	Alameda	9,008	3.6%	3,124	3.5%	234	3.0%	134	2.2%	1,048	4.0%	67	4.6%	43	2.9%	18	1.4%
	Albany	1,799	0.7%	429	0.5%	28	0.4%	13	0.2%	74	0.3%	15	1.0%	6	0.4%	7	0.6%
	Berkeley	12,394	4.9%	7,393	8.3%	215	2.8%	381	6.1%	1,252	4.7%	154	10.7%	32	2.1%	32	2.5%
	Emeryville	2,102	0.8%	813	0.9%	58	0.8%	59	1.0%	236	0.9%	22	1.5%	6	0.4%	25	2.0%
	Oakland	94,224	37.3%	40,157	45.2%	4,213	54.7%	3,716	60.0%	11,452	43.2%	542	37.5%	478	31.8%	607	47.8%
	Piedmont	451	0.2%	98	0.1%	1	0.0%	4	0.1%	32	0.1%	9	0.6%	2	0.1%	0	0.0%
Tri-City	Fremont	22,143	8.8%	5,918	6.7%	436	5.7%	299	4.8%	2,611	9.8%	88	6.1%	56	3.7%	85	6.7%
	Newark	5,627	2.2%	1,500	1.7%	106	1.4%	62	1.0%	654	2.5%	34	2.4%	18	1.2%	12	0.9%
	Union City	9,861	3.9%	2,748	3.1%	194	2.5%	97	1.6%	1,285	4.8%	49	3.4%	25	1.7%	56	4.4%
<b>Central County</b>	Castro Valley	6,275	2.5%	1,666	1.9%	105	1.4%	74	1.2%	560	2.1%	40	2.8%	32	2.1%	20	1.6%
	Hayward	36,360	14.4%	10,850	12.2%	999	13.0%	712	11.5%	3,118	11.8%	154	10.7%	146	9.7%	204	16.1%
	San Leandro	21,011	8.3%	7,107	8.0%	584	7.6%	292	4.7%	2,120	8.0%	98	6.8%	78	5.2%	106	8.3%
	San Lorenzo	4,843	1.9%	1,422	1.6%	91	1.2%	69	1.1%	466	1.8%	18	1.2%	26	1.7%	12	0.9%
Tri-Valley	Dublin	4,570	1.8%	1,180	1.3%	61	0.8%	39	0.6%	568	2.1%	29	2.0%	16	1.1%	21	1.7%
	Livermore	7,919	3.1%	1,956	2.2%	169	2.2%	125	2.0%	518	2.0%	50	3.5%	50	3.3%	39	3.1%
	Pleasanton	4,753	1.9%	1,083	1.2%	66	0.9%	29	0.5%	437	1.6%	59	4.1%	14	0.9%	6	0.5%
Other	Other	9,250	3.7%	1,483	1.7%	143	1.9%	92	1.5%	88	0.3%	18	1.2%	473	31.5%	20	1.6%

# **Definition of Terms**

#### **CalWORKs**

**Two Parent Families:** Families with children living in the home with two non-disabled, natural or adoptive parents.

**Non-Needy Caretaker Relative:** Families with children living in the home whose natural or adoptive parents are ineligible or excluded from receiving assistance.

**Temporary Assistance for Needy Families (TANF) Timed-Out:** Families with children living in the home whose parents are ineligible to receive assistance because an adult head-of-household or spouse of a head-of-household has received federal TANF assistance for a total of 48 cumulative months.

**Child-Only:** Families with children living in the home whose parents are ineligible to receive assistance.

Total Clients in Welfare to Work: All active CalWORKs adults who have been registered into the Welfare to Work (WTW) program. WTW is the mandatory employment and training program for CalWORKs adults. Clients must register for WTW unless exempted for a condition that prevents them from working. Not all registered WTW clients are actively engaged in the program, as they may be scheduled for activities that have not yet begun, between activities, or non-compliant prior to sanction.

**Subsidized Work and Community Experience:** Includes public or private sector employment under the close supervision of the activity provider that helps provide basic job skills and can help lead to eventual unsubsidized employment.

**Paying Jobs:** Includes unsubsidized and subsidized, public and private sector jobs and self-employment.

### **CalFresh**

**Non-Assistance CalFresh Individuals:** Client receives CalFresh assistance but does not receive a monthly cash grant under the California Work Opportunity and Responsibility to Kids (CalWORKs) program or other state-funded program.

All CalFresh Individuals: All clients receiving CalFresh.

**Non-Assistance CalFresh Caseloads:** Non-Assistance CalFresh recipients are those who get CalFresh each month, but do not receive a monthly cash grant under the California Work Opportunity and Responsibility to Kids (CalWORKs) program.

All CalFresh Caseloads: All cases receiving CalFresh.

### **Child Welfare**

Non-Minor Dependents: Youth ages 18-20 in Extended Foster Care under AB12.

**SILP:** Supervised Independent Living Placement.

**Guardian Home:** Placement with court-appointed legal guardian.

Relative/NREFM: Relative/Non-Relative Extended Family Member.

**Group Home:** 24-Hour staffed residential and/or treatment facility for foster youth.

Foster Family Home: County licensed foster care home.

Foster Family Agency Home: Foster home certified by a Foster Family Agency.

**STRTP**: Short Term Residential Therapeutic Program.

**THP+FC:** Transitional Housing Program plus Foster Care, which provides supportive housing for older teens and non-minor dependents.

### **Child Care**

**CalWORKs Stage One:** Supports a family's access to immediate and continuous child care as parents/caregivers participate in their welfare-to-work activities.

**California Alternative Payment Program (CAPP):** Provides child care to low to moderate income families. Families must be working, enrolled in training towards a vocational goal, physically or mentally incapacitated, or seeking employment.

**Foster Care Child Care Allowance Program (FCCCAP):** Provides a time limited "bridge" to longer term child care solutions. The program is used at the time of placement to stabilize children in the best possible setting.

**Single Parent**: Sole parent/caretaker who lives with and is legally/financially responsible for the child.

**Licensed Family Child Care (FCC):** A business which provides child care in an individual's private home. FCCs vary widely from a home that can care for a few children up to a large family child care home that cares for up to 14 children.

Center-Based Program (also known as "Child Care Center" or "Day Care Center"): Any child care facility of any capacity, other than a family child care home as defined in Education Code Section 102352f.(1).

**License-Exempt:** Child care providers who can operate legally without a license.