#### **ALAMEDA COUNTY**

# **Social Services Agency**

October 2022 MONTHLY REPORT



#### **Our Mission**

To promote the economic and social well-being of individuals, families, neighborhoods and communities.

Our agency serves one in four Alameda County residents, totaling approximately 496,000 people. We work collectively and in partnership with over 150 organizations to serve the needs of the community.

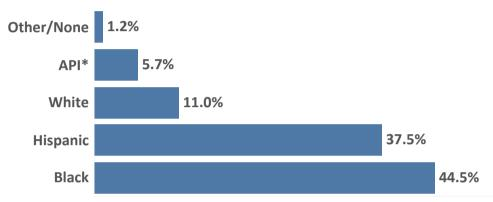


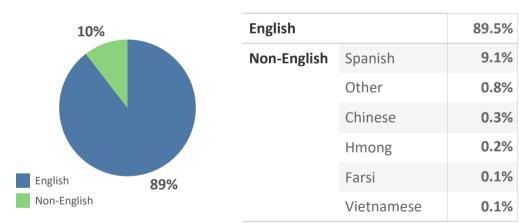


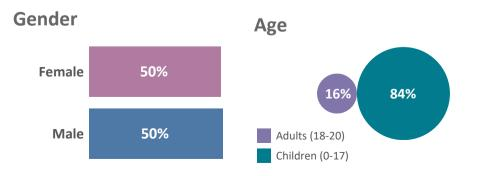
Data in this report represent estimates of service delivery units and summary counts. All the service delivery units speak to efforts made in September 2022 unless otherwise specified. Actual counts may vary from 0% to 5% from similarly published reports.











Data in this report represent estimates of service delivery units and summary counts. Actual counts may vary from 0% to 5% from similarly published reports.

Child Welfare (CW) provides services to improve the lives of children and families in Alameda County by serving children and youth who have experienced, or are at risk of experiencing, abuse or neglect.

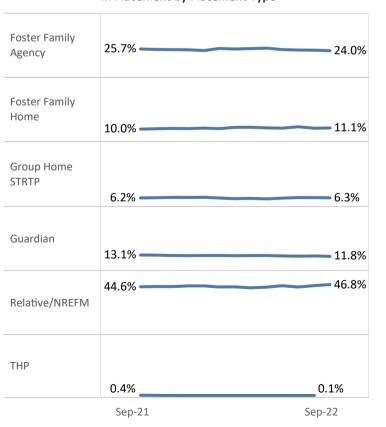
Sep-22

# Non-Minor Dependent Youth in Cases 1,380 1,213 Non-minor dependents 18+ 364 243

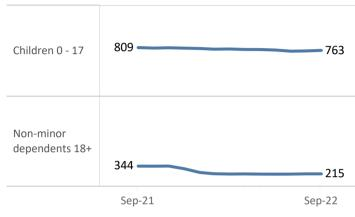
Child Welfare Children and

Child Welfare Children 0 - 17 in Placement by Placement Type

Sep-21



Child Welfare Children and Non-Minor Dependents in Out-Of-Home Placements



AB 12: Child Welfare Non-Minor Dependent Youth 18+ in Placement by Placement Type

	10. III i lacellicht by i la	cement type
Foster Family Agency	3.2%	4.7%
Foster Family Home	1.2%	0.9%
Group Home STRTP	2.3%	2.8%
Guardian	4.9%	7.9%
Relative/NREFM	4.7%	6.5%
SILP	40.1%	31.6%
THP	43.6%	45.6%
	Sep-21	Sep-22

Definitions of terms appear on the last page \*Asian/Pacific Islander

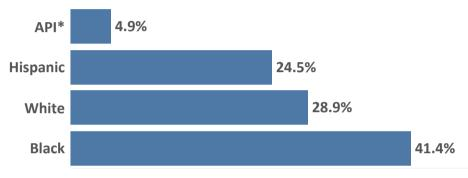
Page 1

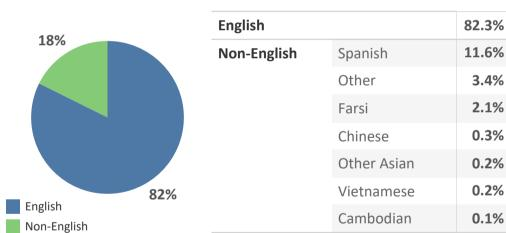
CalWORKs Caseload % Difference

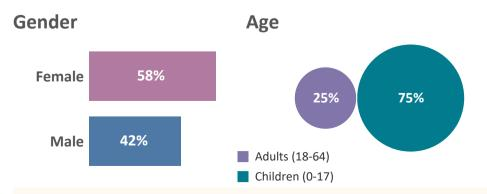
2021 September 6,932

2022 September 7,885 +13.7%



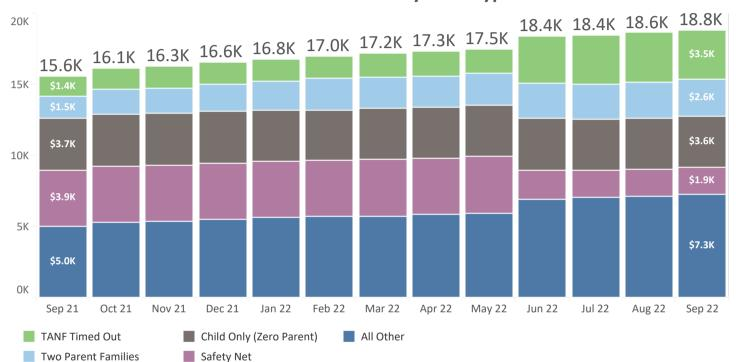






The California Work Opportunity and Responsibility to Kids (CalWORKs) Program provides time-limited cash aid, employment assistance and employment support services to eligible adults with children. Welfare to Work (WTW) is the mandatory employment and training program for CalWORKs adults. Clients must register for WTW unless exempted for a condition that prevents them from working.

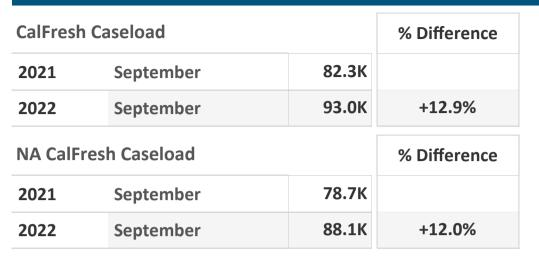
## **CalWORKs Individuals by Case Type**

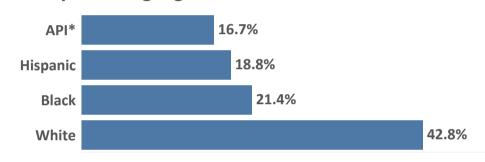


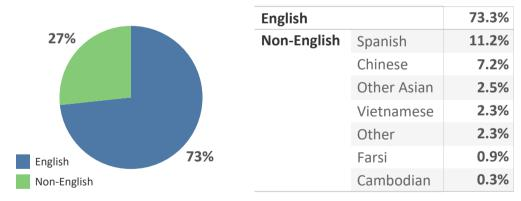
#### Welfare to Work Individuals

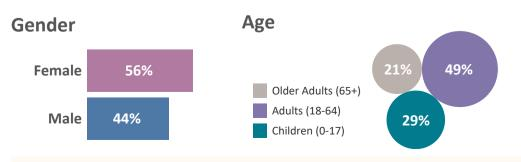


Definitions of terms appear on the last page \*Asian/Pacific Islander



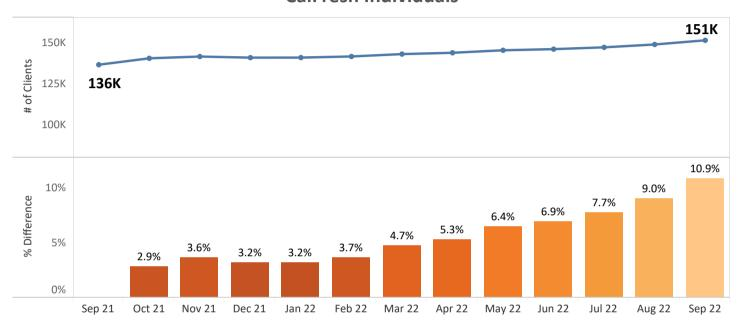




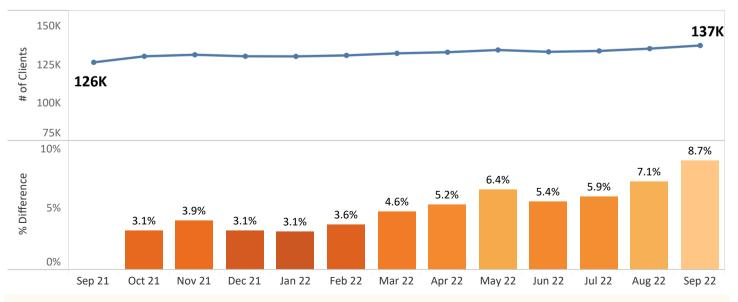


CalFresh (formerly known as Food Stamps) is California's version of the federal Supplemental Nutrition Assistance Program (SNAP). The CalFresh program helps to improve the health and well-being of qualified households and individuals by providing them a means to meet their nutritional needs.

#### **CalFresh Individuals**



# Non-Assistance (NA) CalFresh Individuals



% change/difference is calculated relative to the first month in the observed year.

**Black** 

API\*

Hispanic

35%

English

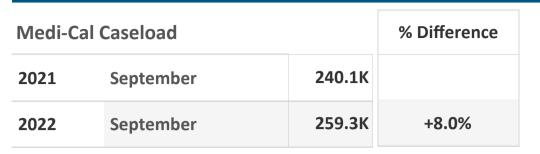
Gender

**Female** 

Male

Non-English

White



13.8%

**English** 

65%

53%

47%

Non-English

21.0%

30.4%

Spanish

Chinese

Other

Farsi

Other Asian

Vietnamese

Cambodian

**12**%

27%

34.8%

65.4%

21.8%

5.4%

2.7%

2.2%

1.9%

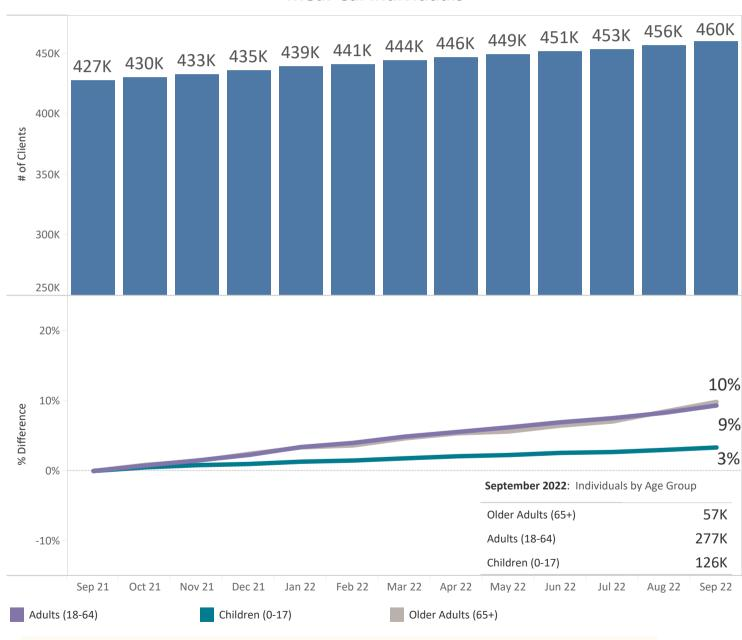
0.5%

0.1%

60%

Medi-Cal is a public health insurance program which provides needed health care services for low-income individuals including families with children, older adults, persons with disabilities, foster care, pregnant women, and low income people with specific diseases such as tuberculosis, breast cancer, or HIV/AIDS. Medi-Cal is financed equally by the state and federal government

## Medi-Cal Individuals





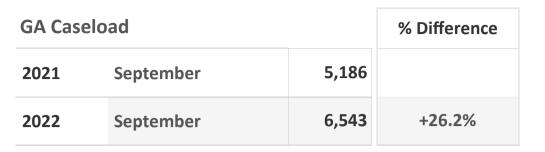
Age

Older Adults (65+) Adults (18-64)

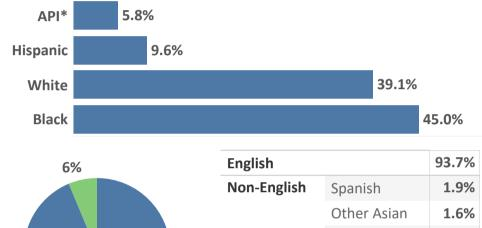
Children (0-17)

Definitions of terms appear on the last page \*Asian/Pacific Islander

% change/difference is calculated relative to the first month in the observed year.



Non-English



Other

Chinese Farsi

Vietnamese

Cambodian

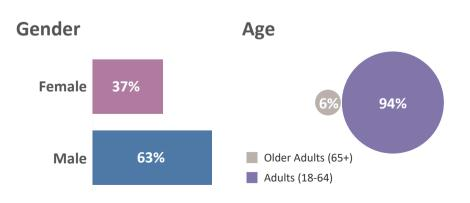
1.4%

0.6%

0.5%

0.2%

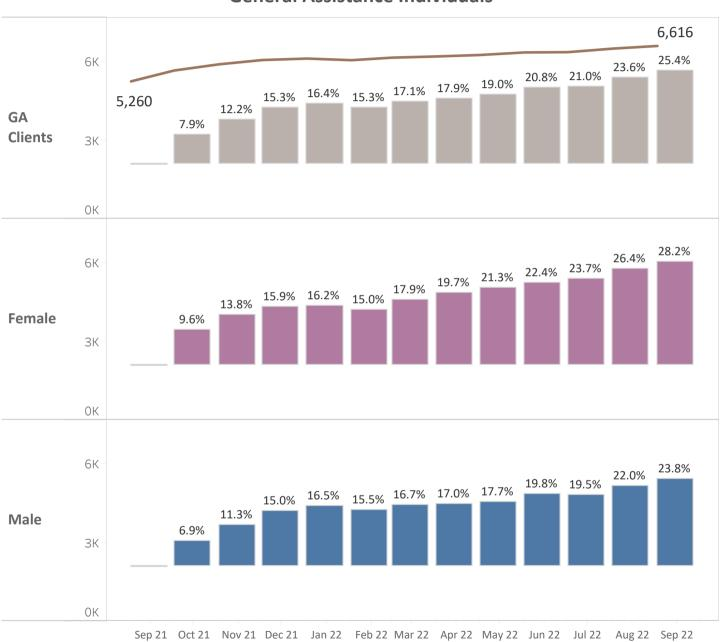
0.1%



94%

General Assistance (GA) provides cash aid to indigent adults and emancipated minors who are legal residents of Alameda County and who have no other means of support.

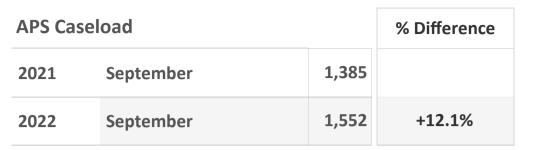
#### **General Assistance Individuals**

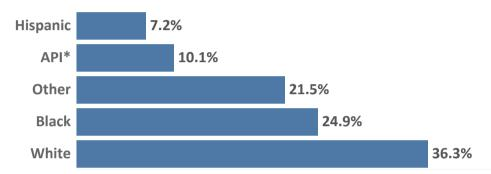


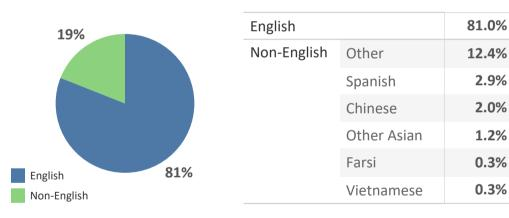
% change/difference is calculated relative to the first month in the observed year.

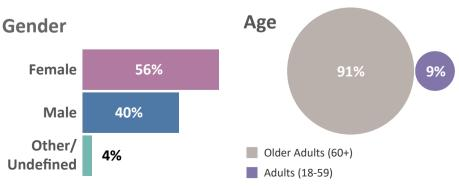
Definitions of terms appear on the last page \*Asian/Pacific Islander

Data in this report represent estimates of service delivery units and summary counts. Actual counts may vary from 0% to 5% from similarly published reports.





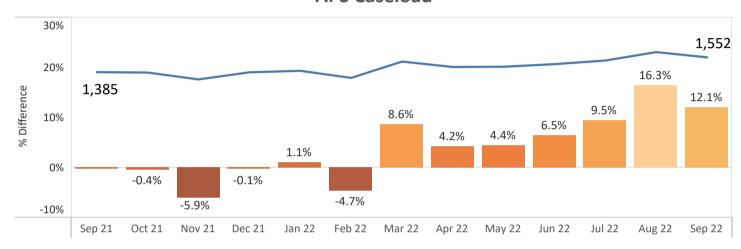




Data in this report represent estimates of service delivery units and summary counts. Actual counts may vary from 0% to 5% from similarly published reports.

Alameda County Division of Adult Protection (DAP) consists of Adult Protective Services (APS), Office of the Public Guardian-Conservator (PG/PC), and the Public Administrator's Office (PA). Together these programs provide a continuum of services that form a safety net for vulnerable adults.

#### **APS Caseload**



#### **APS Referrals**

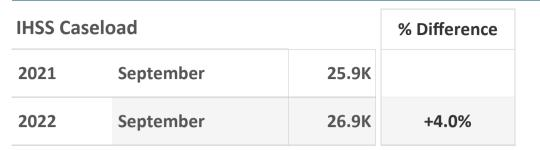


% change/difference is calculated relative to the first month in the observed year.

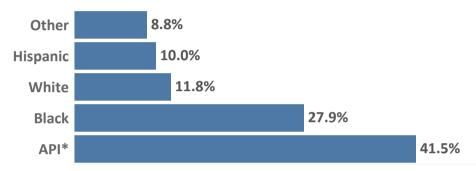
Definitions of terms appear on the last page

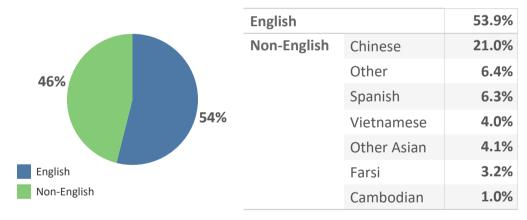
\*Asian/Pacific Islander

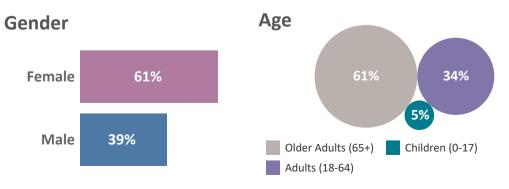
# In-Home Supportive Services



# **Ethnicity and Language**



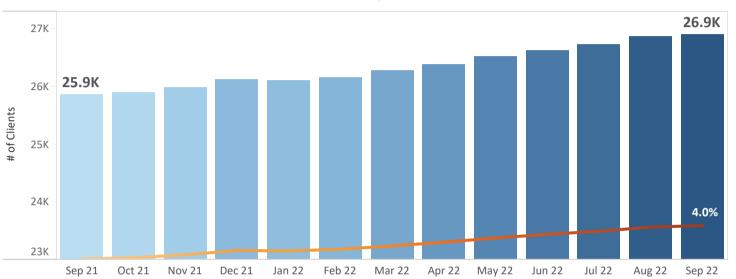




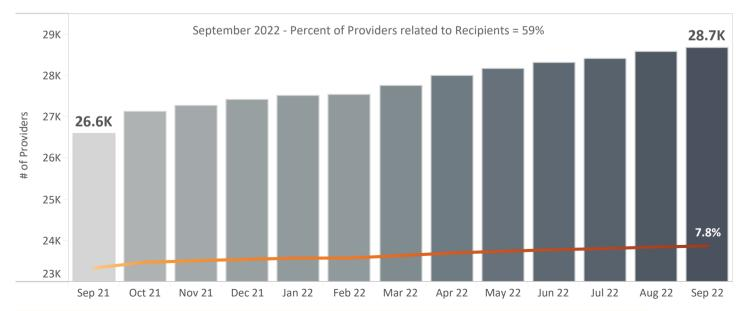
Data in this report represent estimates of service delivery units and summary counts. Actual counts may vary from 0% to 5% from similarly published reports.

IHSS provides in-home care for the elderly and persons with disabilities to support them in their own homes and communities, rather than placing them in more restrictive and expensive institutional care settings.

# **IHSS Recipients**



## **IHSS Providers**

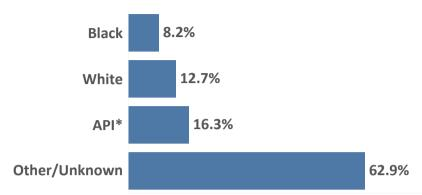


% change/difference is calculated relative to the first month in the observed year.

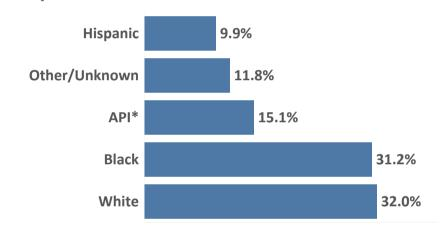
Definitions of terms appear on the last page \*Asian/Pacific Islander

Page 7

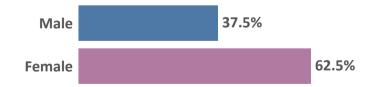
# **Ethnicity - Congregate Meals**



# **Ethnicity - Home Delivered Meals**



#### **Gender - Congregate Meals**



## **Gender - Home Delivered Meals**




The Alameda County Area Agency on Aging (AAA) prevents isolation, premature institutionalization, abuse, and negative health outcomes for older adults. In partnership with County-based adult services programs and a wide network of community-based organizations, the AAA provides a continuum of care that is both responsive to older adults' needs and flexible in design.

#### **Access to Nutritious Food**

Congregate and home delivered meals are provided to Alameda County older adults who cannot prepare or obtain nutritionally adequate meals for themselves. These meals assist clients in maintaining a nutritious diet.

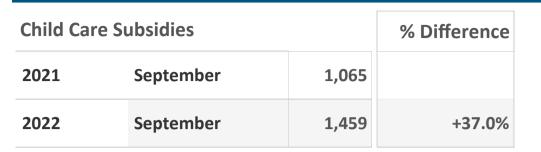
# Total Individuals Served: 17,801



# Total Meals Served: 88,532



Data in this report represent estimates of service delivery units and summary counts. Actual counts may vary from 0% to 5% from similarly published reports.



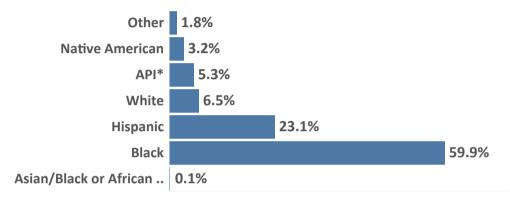
Child care subsidies are made available to eligible families on a time-limited basis. These subsidies are vital to finding and maintaining employment, education, and training for families and providing an opportunity to support a child's development.

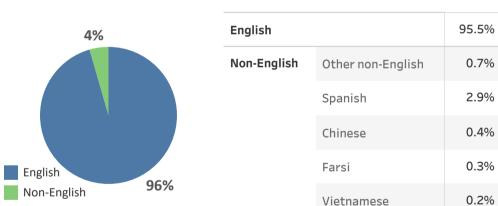
1,459
Children September 2022

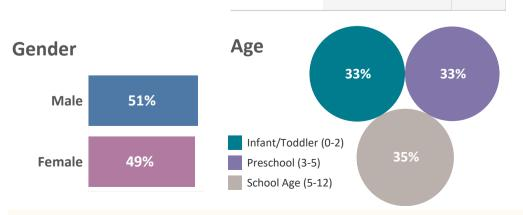
80% CalWORKs Stage 1 17%
California Alternative
Payment Program (CAPP)

3%
Foster Care Child Care
Allowance Program (FCCCAP)

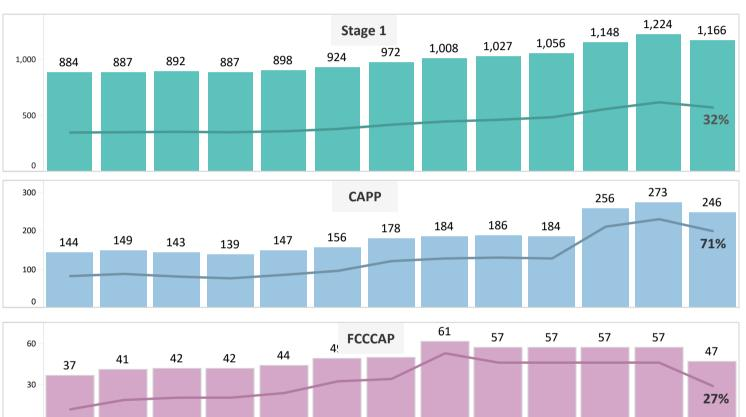
## **Ethnicity and Language**







#### **Child Care Individuals**



Mar 22

Feb 22

Apr 22

May 22

Jun 22



Jan 22

Dec 21

Nov 21



Aug 22

Sep 22

Jul 22

Oct 21

Sep 21

		Medi	-Cal	CalFr	esh	CalW	<b>DRKs</b>	General A	ssistance	IHS	SS	APS	**	Child W	'elfare	Child	Care
<b>Grand Tota</b>	Grand Total		100.0%	151,244	100.0%	18,797	100.0%	6,616	100.0%	26,905	100.0%	1,552	100.0%	1,456	100.0%	1,459	100.0%
Older Adults (65+)	Female	32,952	7.2%	19,221	12.7%	2	0.0%	250	3.8%	9,466	35.2%	780	50.3%	0	0.0%	231	15.8%
(05+)	Male	23,566	5.1%	12,864	8.5%	10	0.1%	168	2.5%	4,420	16.4%	551	35.5%	0	0.0%	272	18.6%
	Undefined	5	0.0%	3	0.0%	0	0.0%	0	0.0%	0	0.0%	64	4.1%	0	0.0%	0	0.0%
Adults (18-64)	Female	150,064	32.6%	43,968	29.1%	3,804	20.2%	2,210	33.4%	6,434	23.9%	79	5.1%	135	9.3%	252	17.3%
(10-04)	Male	126,911	27.6%	30,837	20.4%	895	4.8%	3,988	60.3%	4,769	17.7%	73	4.7%	108	7.4%	221	15.1%
	Undefined	14	0.0%	7	0.0%	1	0.0%	0	0.0%	0	0.0%	5	0.3%	0	0.0%	0	0.0%
Children (0-17)	Female	61,943	13.5%	21,867	14.5%	7,100	37.8%	0	0.0%	592	2.2%	0	0.0%	587	40.3%	236	16.2%
(0-17)	Male	64,437	14.0%	22,475	14.9%	6,984	37.2%	0	0.0%	1,224	4.5%	0	0.0%	625	42.9%	247	16.9%
	Undefined	3	0.0%	2	0.0%	1	0.0%	0	0.0%	0	0.0%	0	0.0%	1	0.1%	0	0.0%
Ethnicity		459,895	100.0%	151,244	100.0%	18,797	100.0%	6,616	100.0%	26,905	100.0%	1,552	100.0%	1,456	100.0%	1,459	100.0%
API*		96,325	20.9%	25,199	16.7%	927	4.9%	384	5.8%	11,153	41.5%	170	11.0%	83	5.7%	78	5.3%
Black		63,457	13.8%	32,421	21.4%	7,777	41.4%	2,979	45.0%	7,518	27.9%	371	23.9%	645	44.3%	877	60.1%
Hispanic		139,387	30.3%	28,491	18.8%	4,611	24.5%	634	9.6%	2,690	10.0%	114	7.3%	544	37.4%	336	23.0%
Native Americ	can	979	0.2%	369	0.2%	47	0.3%	35	0.5%	72	0.3%	13	0.8%	9	0.6%	47	3.2%
White		159,593	34.7%	64,751	42.8%	5,435	28.9%	2,584	39.1%	3,168	11.8%	567	36.5%	160	11.0%	94	6.4%
Other		154	0.0%	13	0.0%	0	0.0%	0	0.0%	2,304	8.6%	317	20.4%	15	1.0%	27	1.9%
Language		459,895	100.0%	151,244	100.0%	18,797	100.0%	6,616	100.0%	26,905	100.0%	1,552	100.0%	1,456	100.0%	1,459	100.0%
English		300,867	65.4%	110,887	73.3%	15,476	82.3%	6,200	93.7%	14,496	53.9%	1,243	80.1%	1,303	89.5%	1,394	95.5%
Cambodian		524	0.1%	415	0.3%	10	0.1%	4	0.1%	269	1.0%	1	0.1%	0	0.0%	0	0.0%
Chinese		33,208	7.2%	13,347	8.8%	67	0.4%	112	1.7%	5,655	21.0%	36	2.3%	4	0.3%	6	0.4%
Farsi		2,189	0.5%	1,380	0.9%	386	2.1%	11	0.2%	867	3.2%	3	0.2%	2	0.1%	4	0.3%
Other		10,129	2.2%	3,537	2.3%	643	3.4%	90	1.4%	1,758	6.5%	205	13.2%	14	1.0%	10	0.7%
Other Asian		3,979	0.9%	1,321	0.9%	13	0.1%	32	0.5%	1,093	4.1%	16	1.0%	0	0.0%	0	0.0%
Spanish		100,352	21.8%	16,943	11.2%	2,172	11.6%	127	1.9%	1,684	6.3%	43	2.8%	132	9.1%	42	2.9%
Vietnamese		8,647	1.9%	3,414	2.3%	30	0.2%	40	0.6%	1,083	4.0%	5	0.3%	1	0.1%	3	0.2%

Data in this report represent estimates of service delivery units and summary counts. Actual counts may vary from 0% to 5% from similarly published reports.

Definitions of terms appear on the last page

<sup>\*</sup>Asian/Pacific Islander

<sup>\*\*</sup> as of January 2022, APS Age Groups are Adults (18-59) and Older Adults (60+)

		Med	i-Cal	CalFr	esh	CalWORKs		General A	General Assistance		IHSS		PS	Child Welfare		Child Care	
<b>Total Persons</b>		459,895	100.0%	151,244	100.0%	18,797	100.0%	6,616	100.0%	26,905	100.0%	1,552	100.0%	1,468	100.0%	1,459	100.0%
North County	Alameda	15,945	3.5%	5,528	3.7%	628	3.3%	129	1.9%	1,075	4.0%	75	4.8%	48	3.3%	32	2.2%
	Albany	3,363	0.7%	695	0.5%	74	0.4%	11	0.2%	77	0.3%	14	0.9%	5	0.3%	7	0.5%
	Berkeley	17,420	3.8%	9,258	6.1%	451	2.4%	363	5.5%	1,263	4.7%	147	9.5%	47	3.2%	42	2.9%
	Emeryville	3,237	0.7%	1,204	0.8%	161	0.9%	61	0.9%	242	0.9%	25	1.6%	7	0.5%	32	2.2%
	Oakland	171,015	37.2%	67,884	44.9%	9,867	52.5%	3,990	60.3%	11,594	43.1%	558	36.0%	455	31.0%	708	48.5%
	Piedmont	638	0.1%	130	0.1%	3	0.0%	5	0.1%	31	0.1%	8	0.5%	1	0.1%	0	0.0%
Tri-City	Fremont	40,931	8.9%	10,740	7.1%	1,189	6.3%	358	5.4%	2,650	9.8%	118	7.6%	43	2.9%	82	5.6%
	Newark	10,701	2.3%	2,649	1.8%	250	1.3%	68	1.0%	658	2.4%	31	2.0%	15	1.0%	11	0.8%
	Union City	18,301	4.0%	4,993	3.3%	516	2.7%	104	1.6%	1,286	4.8%	52	3.4%	21	1.4%	51	3.5%
Central	Castro Valley	11,546	2.5%	2,999	2.0%	239	1.3%	81	1.2%	565	2.1%	62	4.0%	28	1.9%	20	1.4%
County	Hayward	71,484	15.5%	19,604	13.0%	2,557	13.6%	751	11.4%	3,141	11.7%	171	11.0%	120	8.2%	210	14.4%
	San Leandro	40,649	8.8%	12,913	8.5%	1,408	7.5%	308	4.7%	2,189	8.1%	112	7.2%	87	5.9%	127	8.7%
	San Lorenzo	9,301	2.0%	2,457	1.6%	220	1.2%	71	1.1%	471	1.8%	23	1.5%	21	1.4%	23	1.6%
Tri-Valley	Dublin	8,471	1.8%	2,238	1.5%	190	1.0%	42	0.6%	581	2.2%	25	1.6%	20	1.4%	14	1.0%
	Livermore	14,873	3.2%	3,676	2.4%	407	2.2%	151	2.3%	534	2.0%	67	4.3%	42	2.9%	56	3.8%
	Pleasanton	8,328	1.8%	1,826	1.2%	172	0.9%	35	0.5%	457	1.7%	46	3.0%	17	1.2%	16	1.1%
Other	Other	13,692	3.0%	2,450	1.6%	465	2.5%	88	1.3%	91	0.3%	18	1.2%	491	33.4%	28	1.9%

		Medi	i-Cal	CalF	resh	CalWORKs		General Assistance		IHSS		APS		Child Welfare		Child Care	
Total Cases		259,292	100.0%	92,955	100.0%	7,885	100.0%	6,543	100.0%	26,905	100.0%	1,552	100.0%	1,468	100.0%	1,459	100.0%
North County	Alameda	9,199	3.5%	3,296	3.5%	244	3.1%	128	2.0%	1,075	4.0%	75	4.8%	48	3.3%	32	2.2%
	Albany	1,837	0.7%	419	0.5%	22	0.3%	11	0.2%	77	0.3%	14	0.9%	5	0.3%	7	0.5%
	Berkeley	12,606	4.9%	7,838	8.4%	203	2.6%	363	5.5%	1,263	4.7%	147	9.5%	47	3.2%	42	2.9%
	Emeryville	2,143	0.8%	828	0.9%	65	0.8%	61	0.9%	242	0.9%	25	1.6%	7	0.5%	32	2.2%
	Oakland	96,389	37.2%	41,780	44.9%	4,291	54.4%	3,972	60.7%	11,594	43.1%	558	36.0%	455	31.0%	708	48.5%
	Piedmont	467	0.2%	99	0.1%	2	0.0%	5	0.1%	31	0.1%	8	0.5%	1	0.1%	0	0.0%
Tri-City	Fremont	22,759	8.8%	6,131	6.6%	442	5.6%	345	5.3%	2,650	9.8%	118	7.6%	43	2.9%	82	5.6%
	Newark	5,779	2.2%	1,572	1.7%	106	1.3%	65	1.0%	658	2.4%	31	2.0%	15	1.0%	11	0.8%
	Union City	10,073	3.9%	2,851	3.1%	200	2.5%	101	1.5%	1,286	4.8%	52	3.4%	21	1.4%	51	3.5%
Central County	Castro Valley	6,408	2.5%	1,765	1.9%	103	1.3%	77	1.2%	565	2.1%	62	4.0%	28	1.9%	20	1.4%
	Hayward	37,541	14.5%	11,369	12.2%	1,030	13.1%	739	11.3%	3,141	11.7%	171	11.0%	120	8.2%	210	14.4%
	San Leandro	21,602	8.3%	7,371	7.9%	598	7.6%	307	4.7%	2,189	8.1%	112	7.2%	87	5.9%	127	8.7%
	San Lorenzo	4,985	1.9%	1,500	1.6%	95	1.2%	67	1.0%	471	1.8%	23	1.5%	21	1.4%	23	1.6%
Tri-Valley	Dublin	4,746	1.8%	1,227	1.3%	65	0.8%	40	0.6%	581	2.2%	25	1.6%	20	1.4%	14	1.0%
	Livermore	8,127	3.1%	2,107	2.3%	170	2.2%	141	2.2%	534	2.0%	67	4.3%	42	2.9%	56	3.8%
	Pleasanton	4,876	1.9%	1,139	1.2%	66	0.8%	33	0.5%	457	1.7%	46	3.0%	17	1.2%	16	1.1%
Other	Other	9,755	3.8%	1,663	1.8%	183	2.3%	88	1.3%	91	0.3%	18	1.2%	491	33.4%	28	1.9%

# **Definition of Terms**

#### **CalWORKs**

**Two Parent Families:** Families with children living in the home with two non-disabled, natural or adoptive parents.

**Safety Net:** Families with children living in the home whose natural or adoptive parents are ineligible or excluded from receiving assistance.

**Temporary Assistance for Needy Families (TANF) Timed-Out:** Families with children living in the home whose parents are ineligible to receive assistance because an adult head-of-household or spouse of a head-of-household has received federal TANF assistance for a total of 48 cumulative months.

**Child-Only (Zero Parent):** Families with children living in the home whose parents are ineligible to receive assistance.

**Total Clients in Welfare to Work:** All active CalWORKs adults who have been registered into the Welfare to Work (WTW) program. WTW is the mandatory employment and training program for CalWORKs adults. Clients must register for WTW unless exempted for a condition that prevents them from working. Not all registered WTW clients are actively engaged in the program, as they may be scheduled for activities that have not yet begun, between activities, or non-compliant prior to sanction.

**Subsidized Work and Community Experience:** Includes public or private sector employment under the close supervision of the activity provider that helps provide basic job skills and can help lead to eventual unsubsidized employment.

**Paying Jobs:** Includes unsubsidized and subsidized, public and private sector jobs and self-employment.

#### **CalFresh**

**Non-Assistance CalFresh Individuals:** Client receives CalFresh assistance but does not receive a monthly cash grant under the California Work Opportunity and Responsibility to Kids (CalWORKs) program or other state-funded program.

All CalFresh Individuals: All clients receiving CalFresh.

**Non-Assistance CalFresh Caseloads:** Non-Assistance CalFresh recipients are those who get CalFresh each month, but do not receive a monthly cash grant under the California Work Opportunity and Responsibility to Kids (CalWORKs) program.

All CalFresh Caseloads: All cases receiving CalFresh.

#### **Child Welfare**

Non-Minor Dependents: Youth ages 18-20 in Extended Foster Care under AB12.

**SILP:** Supervised Independent Living Placement.

**Guardian Home:** Placement with court-appointed legal guardian.

Relative/NREFM: Relative/Non-Relative Extended Family Member.

**Group Home:** 24-Hour staffed residential and/or treatment facility for foster youth.

Foster Family Home: County licensed foster care home.

Foster Family Agency Home: Foster home certified by a Foster Family Agency.

**STRTP**: Short Term Residential Therapeutic Program.

**THP+FC:** Transitional Housing Program plus Foster Care, which provides supportive housing for older teens and non-minor dependents.

#### **Child Care**

**CalWORKs Stage One:** Supports a family's access to immediate and continuous child care as parents/caregivers participate in their welfare-to-work activities.

**California Alternative Payment Program (CAPP):** Provides child care to low to moderate income families. Families must be working, enrolled in training towards a vocational goal, physically or mentally incapacitated, or seeking employment.

**Foster Care Child Care Allowance Program (FCCCAP):** Provides a time limited "bridge" to longer term child care solutions. The program is used at the time of placement to stabilize children in the best possible setting.

**Single Parent**: Sole parent/caretaker who lives with and is legally/financially responsible for the child.

**Licensed Family Child Care (FCC):** A business which provides child care in an individual's private home. FCCs vary widely from a home that can care for a few children up to a large family child care home that cares for up to 14 children.

Center-Based Program (also known as "Child Care Center" or "Day Care Center"): Any child care facility of any capacity, other than a family child care home as defined in Education Code Section 102352f.(1).

**License-Exempt:** Child care providers who can operate legally without a license.