#### ALAMEDA COUNTY

# Y

# Social Services Agency

October 2018 MONTHLY REPORT

#### **Our Mission**

To promote the economic and social well-being of individuals, families, neighborhoods and communities.

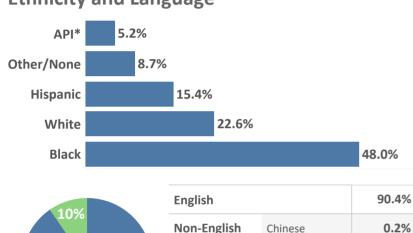
Our agency serves one in four Alameda County residents, totaling approximately 391,000 people. We work collectively and in partnership with over 150 organizations to serve the needs of the community.

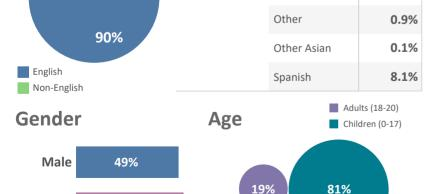




Data in this report represent estimates of service delivery units and summary counts. All the service delivery units speak to efforts made in September 2018 unless otherwise specified. Actual counts may vary from 0% to 5% from similarly published reports.







Farsi

Data in this report represent estimates of service delivery units and summary counts. Actual counts may vary from 0% to 5% from similarly published reports.

51%

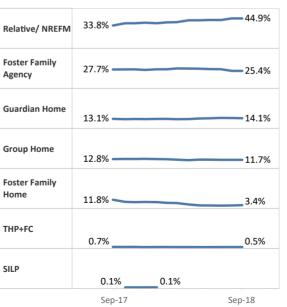
**Female** 

Child Welfare (CW) provides services to improve the lives of children and families in Alameda County by serving children and youth who have experienced, or are at risk of experiencing, abuse or neglect.

#### Child Welfare Children and Non-Minor Dependent Youth in Cases



Child Welfare Children 0 - 17 in Placement by Placement Type



Child Welfare Children and Non-Minor Dependents Out-Of-Home Placements



# AB 12: Child Welfare Non-Minor Dependent Youth 18+ in Placement by Placement Type

	r lacellient by r lacell	ient Type
Relative/ NREFM	4.2%	3.2%
Foster Family Agency	8.3%	7.7%
Foster Family Home	0.3%	0.3%
Guardian Home	6.6%	5.8%
Group Home	5.6%	
THP+FC	45.1%	46.6%
SILP	29.9%	31.2%
	Sep-17	Sep-18

Definitions of terms appear on the last page \*Asian/Pacific Islander

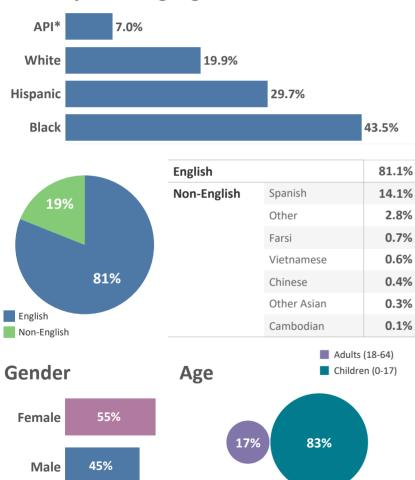
0.3%

Page 1

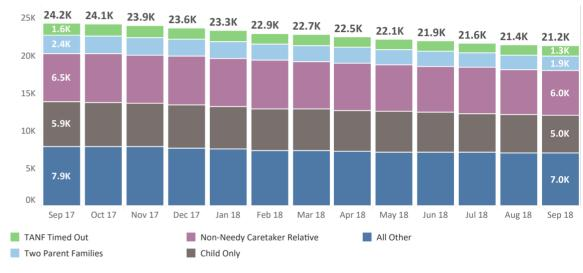
CalWC	RKs Caseload	% Difference	
2017	September	11.6K	-11.9%
2018	September	10.2K	-11.9%

The California Work Opportunity and Responsibility to Kids (CalWORKs) Program provides time-limited cash aid, employment assistance and employment support services to eligible adults with children. Welfare to Work (WTW) is the mandatory employment and training program for CalWORKs adults. Clients must register for WTW unless exempted for a condition that prevents them from working.

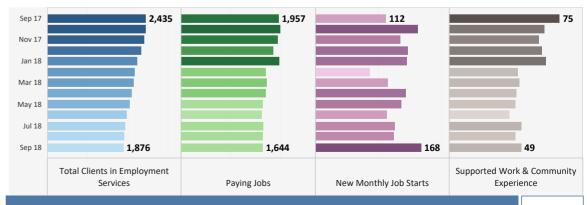
#### **Ethnicity and Language**

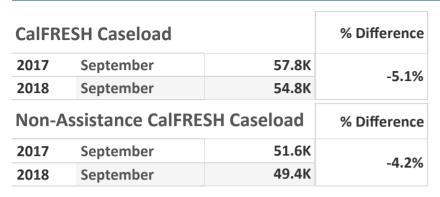


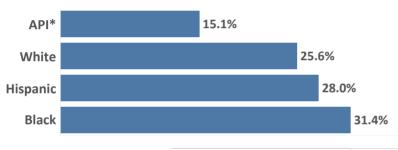
## **CalWORKs Individuals by Case Type**



#### Welfare to Work Individuals





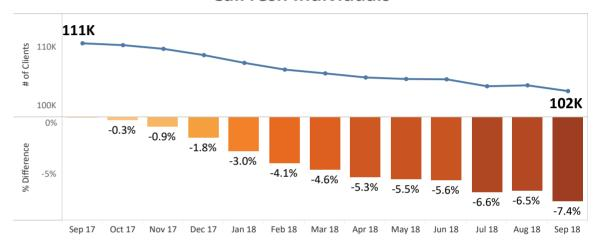




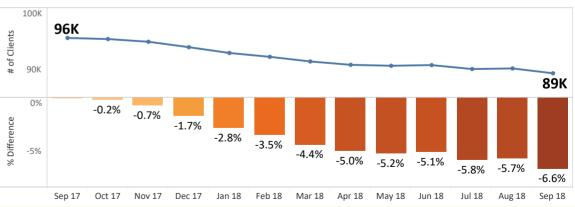


CalFresh (formerly known as Food Stamps) is California's version of the federal Supplemental Nutrition Assistance Program (SNAP). The CalFresh Program helps to improve the health and well-being of qualified households and individuals by providing them a means to meet their nutritional needs.

#### **CalFresh Individuals**




## Non-Assistance (NA) CalFresh Individuals



% change/difference is calculated relative to the first month in the observed year.

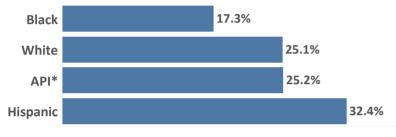
Definitions of terms appear on the last page. \*Asian/Pacific Islander


Data in this report represent estimates of service delivery units and summary counts. Actual counts may vary from 0% to 5% from similarly published reports.

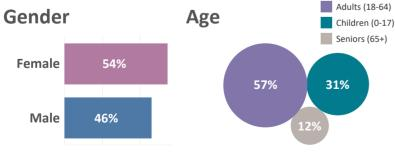


Medi-Cal provides coverage for comprehensive medical services for low-income children, families, seniors, and persons with disabilities.

# **Ethnicity and Language**

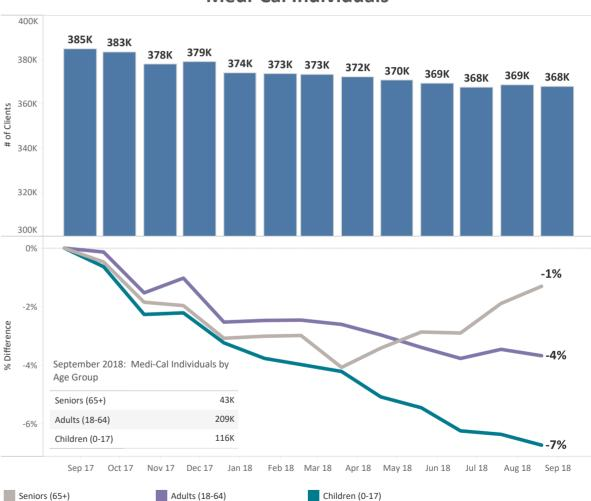






Data in this report represent estimates of service delivery units and summary counts. Actual counts may vary from 0% to 5% from similarly published reports. Reported numbers and percents shown here correspond to Medi-Cal clients enrolled by SSA.

#### **Medi-Cal Individuals**



% change/difference is calculated relative to the first month in the observed year.

Definitions of terms appear on the last page \*Asian/Pacific Islander

Page 4

93%

39%

API\*

Hispanic

White

Black

English

Non-English

Gender

Female

8.6%

10.5%

GA Ca	seload		% Difference
2017	September	9.1K	+0.9%
2018	September	9.2K	+0.9%

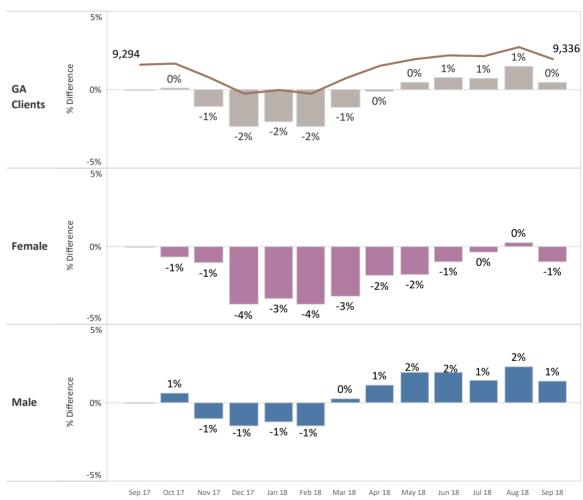
29.1%


English
Non-English

Age

General Assistance (GA) provides cash aid to indigent adults and emancipated minors who are legal residents of Alameda County and who have no other means of support.

# General Assistance Individuals





Adults (18-64)

Seniors (65+)

51.8%

Other Asian

Spanish

Chinese

Vietnamese

Cambodian

Other

Farsi

93%

92.6%

2.0%

1.6%

1.6%

1.0%

0.7%

0.3%

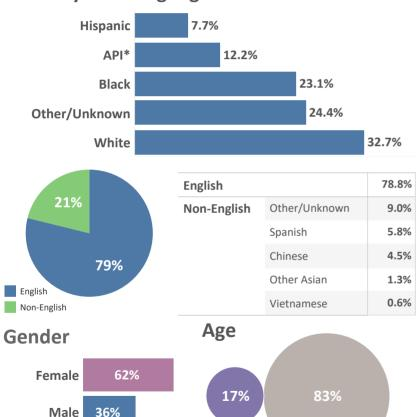
0.2%

% change/difference is calculated relative to the first month in the observed year.

Definitions of terms appear on the last page \*Asian/Pacific Islander

Data in this report represent estimates of service delivery units and summary counts. Actual counts may vary from 0% to 5% from similarly published reports.





Adults (18-64)
Seniors (65+)

Data in this report represent estimates of service delivery units and summary counts. Actual counts may vary from 0% to 5% from similarly published reports.

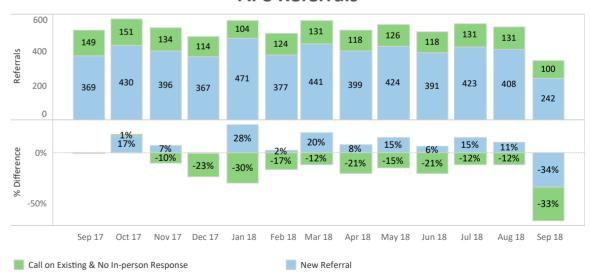
Other

Alameda County Division of Adult Protection (DAP) consists of Adult Protective Services (APS), Office of the Public Guardian-Conservator (PG/PC), and the Public Administrator's Office (PA). Together these program provide a continuum of services that form a safety net for vulnerable adults.

#### **APS Caseload**



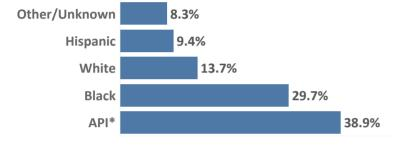
#### **APS Referrals**




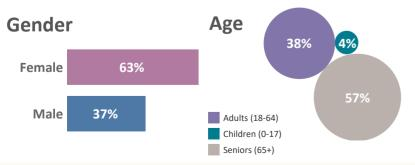
% change/difference is calculated relative to the first month in the observed year.







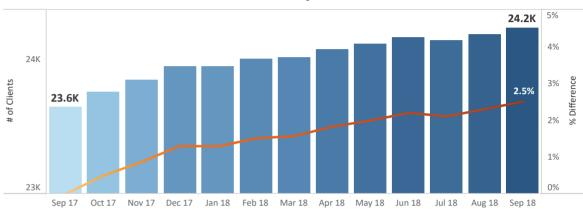




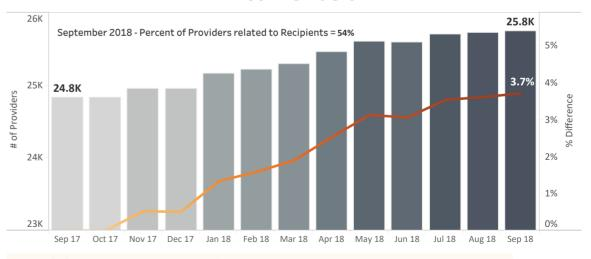
Data in this report represent estimates of service delivery units and summary counts. Actual counts may vary from 0% to 5% from similarly published reports.

IHSS provides homecare for the elderly and persons with disabilities to support them in their own homes and communities, rather than placing them in more restrictive and expensive institutional care settings.

## **IHSS Recipients**

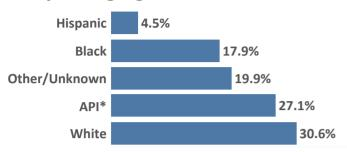


#### **IHSS Providers**

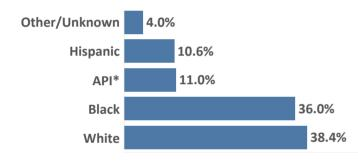


% change/difference is calculated relative to the first month in the observed year.

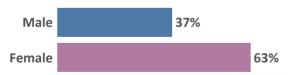
#### **Ethnicity - Congregate Meals**



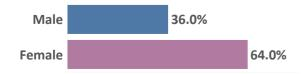
### **Ethnicity - Home Delivered Meals**



#### **Gender - Congregate Meals**



#### **Gender - Home Delivered Meals**



The Alameda County Area Agency on Aging (AAA) prevents isolation, premature institutionalization, abuse, and negative health outcomes for seniors. In partnership with County-based adult services programs and a wide network of community-based organizations, the AAA provides a continuum of care that is both responsive to seniors' needs and flexible in design.

#### **Access to Nutritious Food**

Congregate and home delivered meals are provided to Alameda County seniors who cannot prepare or obtain nutritionally adequate meals for themselves. These meals assist clients in maintaining a nutritious diet.

## Total Individuals Served: 4,071



#### Total Meals Served: 57,291



		Medi-	-Cal	CalFr	esh	CalWo	ORKs	Gene Assist		IHS	S APS (New C		/ Cases)	Cases) Child Welfare (All Cases)		Child Welfare (Placement)	
Total Per	rsons	367,825	100.0%	102,470	100.0%	21,497	100.0%	9,336	100.0%	24,233	100.0%	156	100.0%	1,827	100.0%	1,261	100.0%
Cominus	Female	25,591	7.0%	4,341	4.2%	4	0.0%	394	4.2%	9,583	39.5%	81	51.9%	0	0.0%	0	0.0%
Seniors (65+)	Male	17,346	4.7%	2,933	2.9%	10	0.0%	226	2.4%	4,327	17.9%	46	29.5%	0	0.0%	0	0.0%
,	Undefined	0	0.0%	0	0.0%	0	0.0%	0	0.0%	0	0.0%	2	1.3%	0	0.0%	0	0.0%
Adults	Female	116,521	31.7%	31,136	30.4%	2,845	13.2%	3,288	35.2%	5,256	21.7%	16	10.3%	222	12.2%	220	17.4%
(18-64)	Male	92,856	25.2%	20,440	19.9%	716	3.3%	5,428	58.1%	4,060	16.8%	10	6.4%	134	7.3%	125	9.9%
	Undefined	8	0.0%	2	0.0%	0	0.0%	0	0.0%	0	0.0%	1	0.6%	0	0.0%	0	0.0%
Children	Female	56,865	15.5%	21,856	21.3%	8,983	41.8%	0	0.0%	321	1.3%	0	0.0%	713	39.0%	426	33.8%
(0-17)	Male	58,636	15.9%	21,762	21.2%	8,939	41.6%	0	0.0%	686	2.8%	0	0.0%	757	41.4%	490	38.9%
	Undefined	2	0.0%	0	0.0%	0	0.0%	0	0.0%	0	0.0%	0	0.0%	1	0.1%	0	0.0%
Ethnicity	•	367,825	100.0%	102,470	100.0%	21,497	100.0%	9,336	100.0%	24,233	100.0%	156	100.0%	1,827	100.0%	1,261 100.0%	
API*		92,336	25.1%	15,395	15.0%	1,495	7.0%	794	8.5%	9,427	38.9%	19	12.2%	95	5.2%	2% 57 4	
Black		63,397	17.2%	32,034	31.3%	9,319	43.4%	4,812	51.5%	7,202	29.7%	36	23.1%	876	47.9%	646	51.2%
Hispanic		118,922	32.3%	28,568	27.9%	6,359	29.6%	974	10.4%	2,290	9.4%	12	7.7%	281	15.4%	141	11.2%
Native An	nerican	935	0.3%	363	0.4%	64	0.3%	54	0.6%	65	0.3%			26	1.4%	14	1.1%
White		92,012	25.0%	26,101	25.5%	4,260	19.8%	2,701	28.9%	3,314	13.7%	51	32.7%	413	22.6%	302	23.9%
Other		223	0.1%	9	0.0%	0	0.0%	1	0.0%	1,935	8.0%	38	24.4%	136	7.4%	101	8.0%
Language	<b>e</b>	367,825	100.0%	102,470	100.0%	21,497	100.0%	9,336	100.0%	24,233	100.0%	156	100.0%	1,827	100.0%	1,261	100.0%
English		232,944	63.3%	75,693	73.9%	17,424	81.1%	8,647	92.6%	13,364	55.1%	123	78.8%	1,651	90.4%	1,156	91.7%
Cambodia	ın	567	0.2%	143	0.1%	29	0.1%	15	0.2%	247	1.0%	0	0.0%	0	0.0%	0	0.0%
Chinese		30,142	8.2%	4,599	4.5%	95	0.4%	239	2.6%	4,615	19.0%	7	4.5%	4	0.2%	2	0.2%
Farsi		1,740	0.5%	592	0.6%	149	0.7%	26	0.3%	1,009	4.2%	0	0.0%		0.3%	4	0.3%
Other		9,879	2.7%	2,788	2.7%	602	2.8%	146	1.6%	1,576	6.5%	14	9.0%	17	0.9%	12	1.0%
Other Asia	an	4,107	1.1%	597	0.6%	35	0.2%	47	0.5%	1,025	4.2%	2	1.3%	2	0.1%	2	0.2%
Spanish		79,744	21.7%	15,821	15.4%	3,040	14.1%	153	1.6%	1,460	6.0%	9	5.8%	148	8.1%	85	6.7%
Vietname	se	8,702	2.4%	2,237	2.2%	123	0.6%	63	0.7%	937	3.9%	1	0.6%	0	0.0%	0	0.0%

		Medi-Cal CalFresh		CalWORKs		General Assistance		IHSS		Child Welfare			
		# of Clients	% of Clients	# of Clients	% of Clients	# of Clients	% of Clients	# of Clients	% of Clients	# of Clients	% of Clients	# of Clients	% of Clients
Total Persons		367,825	100.0%	102,470	100.0%	21,497	100.0%	9,336	100.0%	24,233	100.0%	1,822	100.0%
North	Alameda	13,269	3.6%	3,209	3.1%	537	2.5%	186	2.0%	882	3.6%	45	2.5%
County	Albany	2,742	0.7%	547	0.5%	92	0.4%	12	0.1%	72	0.3%	3	0.2%
	Berkeley	14,203	3.9%	4,563	4.5%	518	2.4%	479	5.1%	1,265	5.2%	33	1.8%
	Emeryville	2,366	0.6%	635	0.6%	122	0.6%	57	0.6%	195	0.8%	6	0.3%
	Oakland	143,828	39.1%	50,822	49.6%	11,770	54.8%	5,797	62.1%	10,805	44.6%	509	27.9%
	Piedmont	488	0.1%	63	0.1%	8	0.0%	8	0.1%	40	0.2%	5	0.3%
Tri-City	Fremont	31,672	8.6%	6,256	6.1%	1,038	4.8%	468	5.0%	2,424	10.0%	61	3.3%
	Newark	8,935	2.4%	1,802	1.8%	352	1.6%	81	0.9%	589	2.4%	20	1.1%
	Union City	15,457	4.2%	2,950	2.9%	567	2.6%	131	1.4%	1,201	5.0%	30	1.6%
Central	Castro Valley	8,629	2.3%	1,820	1.8%	323	1.5%	88	0.9%	490	2.0%	34	1.9%
County	Hayward	56,632	15.4%	14,341	14.0%	3,115	14.5%	1,193	12.8%	2,867	11.8%	175	9.6%
	San Leandro	31,048	8.4%	7,855	7.7%	1,543	7.2%	368	3.9%	1,750	7.2%	80	4.4%
	San Lorenzo	7,015	1.9%	1,606	1.6%	258	1.2%	86	0.9%	394	1.6%	25	1.4%
Tri-Valley	Dublin	5,604	1.5%	1,114	1.1%	227	1.1%	46	0.5%	414	1.7%	13	0.7%
	Livermore	11,293	3.1%	2,464	2.4%	456	2.1%	185	2.0%	443	1.8%	36	2.0%
	Pleasanton	5,859	1.6%	884	0.9%	150	0.7%	56	0.6%	330	1.4%	21	1.2%
Other	Other	8,785	2.4%	1,539	1.5%	421	2.0%	95	1.0%	72	0.3%	726	39.8%

# **Definition of Terms**

#### **CalWORKs**

**Two Parent Families:** Families with children living in the home with two non-disabled, natural or adoptive parents.

**Non-Needy Caretaker:** Families with children living in the home whose natural or adoptive parents are ineligible or excluded from receiving assistance.

**Temporary Assistance for Needy Families (TANF) Timed-Out:** Families with children living in the home whose parents are ineligible to receive assistance because an adult head-of-household or spouse of a head-of-household has received federal TANF assistance for total of 48 cumulative months.

**Child-Only:** Families with children living in home whose parents are ineligible to receive assistance.

**Total Clients in Welfare to Work:** All active CalWORKs adults who have been registered into the Welfare to Work (WTW) program. WTW is the mandatory employment and training program for CalWORKs adults. Clients must register for WTW unless exempted for a condition that prevents them from working. Not all registered WTW clients are actively engaged in the program, as they may be scheduled for activities that have not yet begun, between activities, or non-compliant prior to sanction.

**Subsidized Work and Community Experience:** Includes public or private sector employment under the close supervision of the activity provider that helps provide basic job skills and can help lead to eventual unsubsidized employment.

**Paying Jobs:** Includes unsubsidized and subsidized self-employment, public and private sector jobs.

#### **CalFresh**

**Non Assistance CalFresh Individuals:** Client receives CalFresh assistance but does not receive a monthly cash grant under the California Work Opportunity and Responsibility to Kids (CalWORKs) program or other state-funded program.

All CalFresh Individuals: All clients receiving CalFresh.

**Non Assistance CalFresh Caseloads:** Cases where the household receives CalFresh only and will not receive CalWORKs or General Assistance.

All CalFresh Caseloads: All cases receiving CalFresh.

#### **Child Welfare**

**THP+FC:** Transitional Housing Program plus Foster Care which provides supportive housing for older teens and non-minor dependents.

Non-Minor Dependents: Youth ages 18-20 in Extended Foster Care under AB12.

**SILP:** Supervised Independent Living Placement

**Guardian Home:** Placement with court appointed legal guardian

Relative/NREFM: Relative/Non-Relative Extended Family Member

Group Home: 24-Hour staffed residential and/or treatment facility for foster youth

Foster Family Home: County licensed foster care home

Foster Family Agency Home: Foster home certified by a Foster Family Agency.