#### **ALAMEDA COUNTY**

# **Social Services Agency**

October 2020 MONTHLY REPORT



#### **Our Mission**

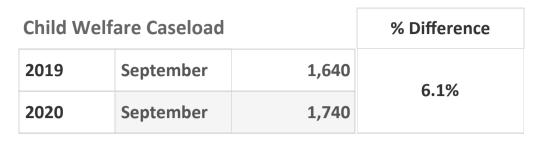
To promote the economic and social well-being of individuals, families, neighborhoods and communities.

Our agency serves one in four Alameda County residents, totaling approximately 421,000 people. We work collectively and in partnership with over 150 organizations to serve the needs of the community.

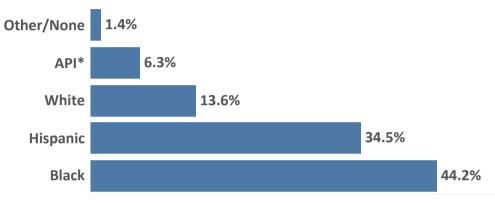


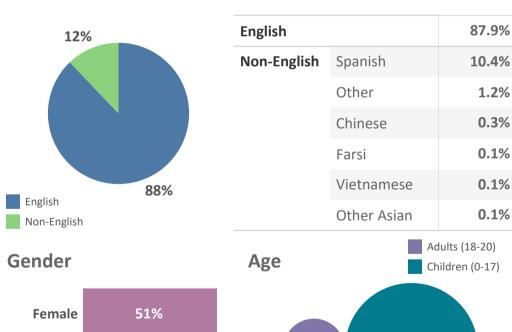


Data in this report represent estimates of service delivery units and summary counts. All the service delivery units speak to efforts made in September 2020 unless otherwise specified. Actual counts may vary from 0% to 5% from similarly published reports.









18%

82%

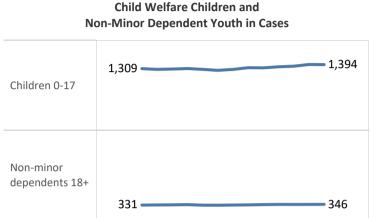
Data in this report represent estimates of service delivery units and summary counts. Actual counts may vary from 0% to 5% from similarly published reports.

49%

Male

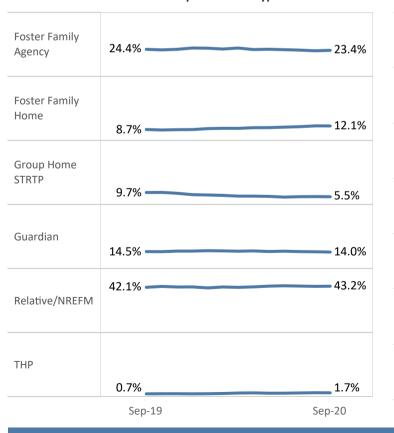
Child Welfare (CW) provides services to improve the lives of children and families in Alameda County by serving children and youth who have experienced, or are at risk of experiencing, abuse or neglect.

Sep-20

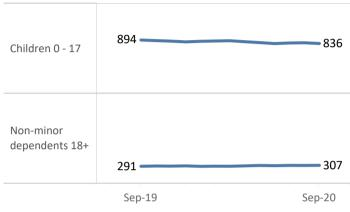


Child Welfare Children 0 - 17 in Placement by Placement Type

Sep-19



Child Welfare Children and Non-Minor Dependents in Out-Of-Home Placements

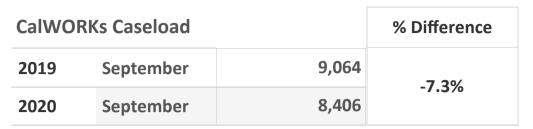


AB 12: Child Welfare Non-Minor Dependent Youth 18+ in Placement by Placement Type

Foster Family Agency	5.5%	4.2%
Foster Family Home	2.4%	1.3%
Group Home STRTP	3.4%	1.3%
Guardian	5.8%	5.9%
Relative/NREFM	3.8%	3.6%
SILP	34.4%	35.3%
THP	44.7%	48.4%
	Sep-19	Sep-20

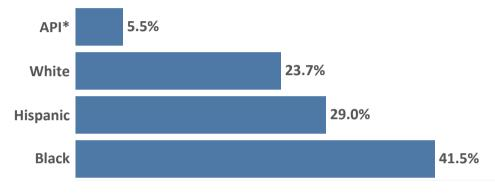
Definitions of terms appear on the last page \*Asian/Pacific Islander

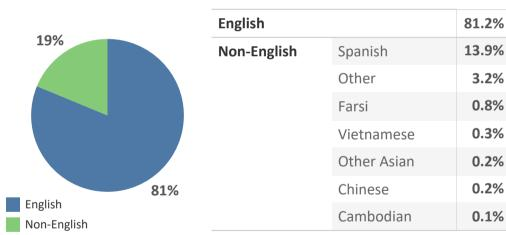
Page 1

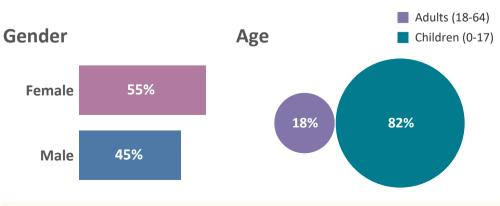


The California Work Opportunity and Responsibility to Kids (CalWORKs) Program provides time-limited cash aid, employment assistance and employment support services to eligible adults with children. Welfare to Work (WTW) is the mandatory employment and training program for CalWORKs adults. Clients must register for WTW unless exempted for a condition that prevents them from working.

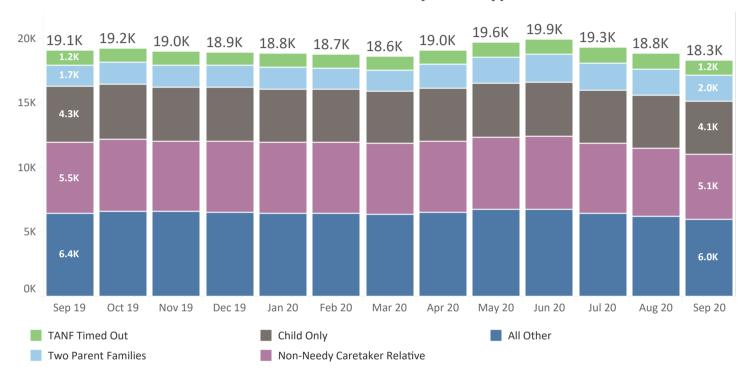
# **Ethnicity and Language**



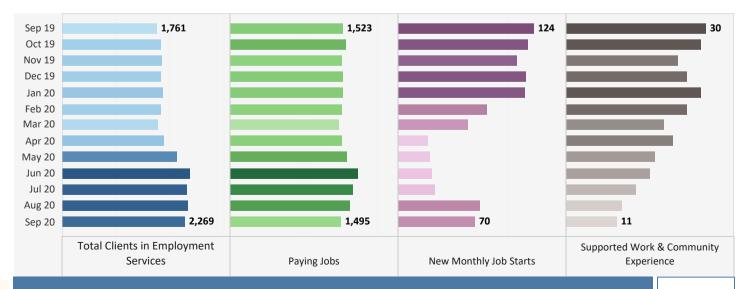




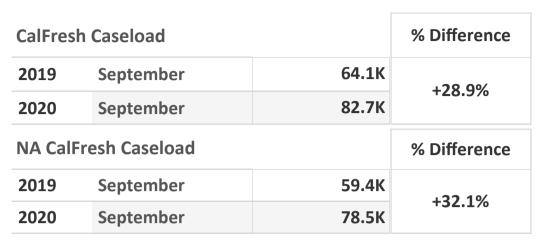
### **CalWORKs Individuals by Case Type**



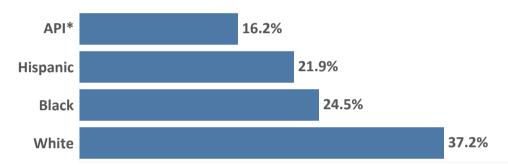
#### **Welfare to Work Individuals**




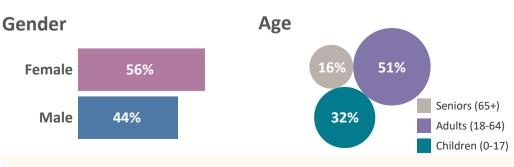
Definitions of terms appear on the last page \*Asian/Pacific Islander



### **Ethnicity and Language**

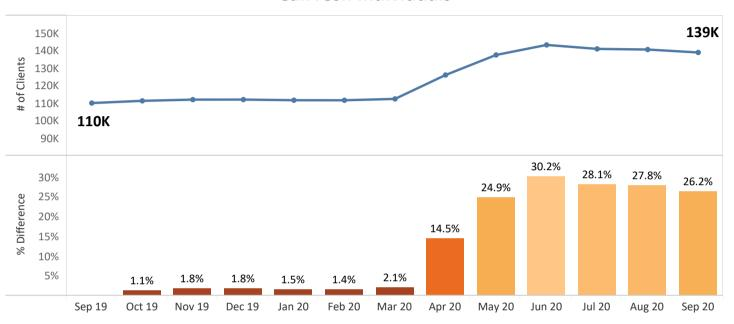




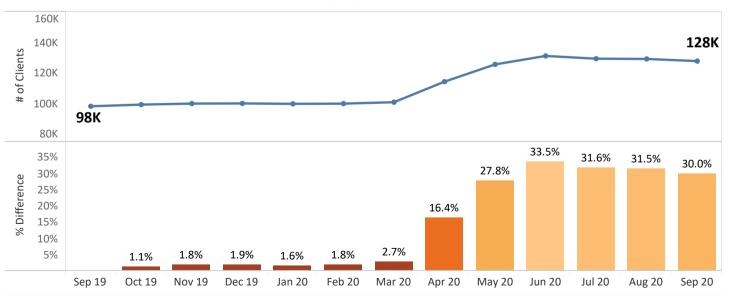


CalFresh (formerly known as Food Stamps) is California's version of the federal Supplemental Nutrition Assistance Program (SNAP). The CalFresh program helps to improve the health and well-being of qualified households and individuals by providing them a means to meet their nutritional needs.

#### **CalFresh Individuals**



# Non-Assistance (NA) CalFresh Individuals

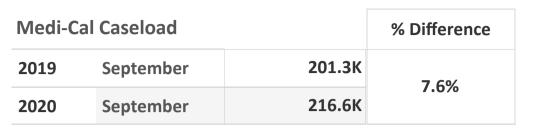


% change/difference is calculated relative to the first month in the observed year.

Definitions of terms appear on the last page. \*Asian/Pacific Islander

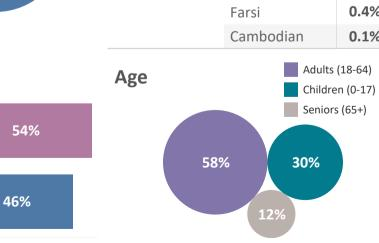
**Female** 

Male



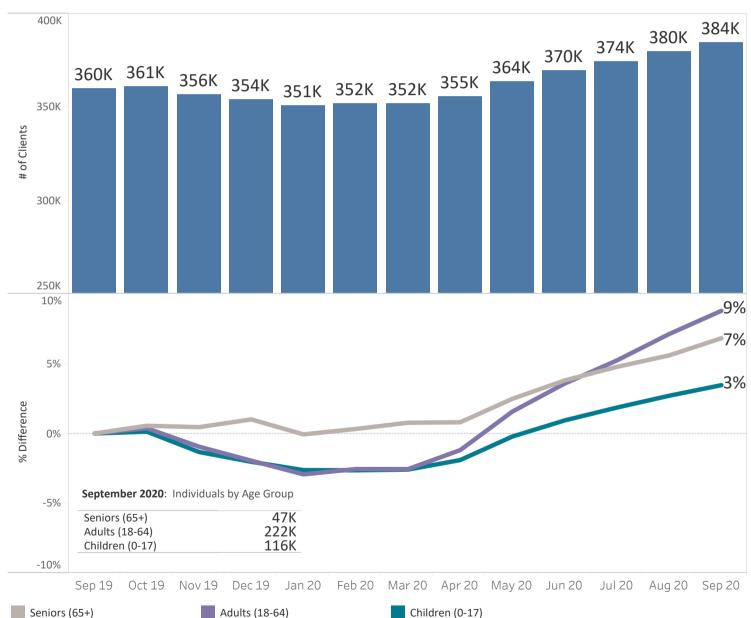
Medi-Cal is a public health insurance program which provides needed health care services for low-income individuals including families with children, seniors, persons with disabilities, foster care, pregnant women, and low income people with specific diseases such as tuberculosis, breast cancer, or HIV/AIDS. Medi-Cal is financed equally by the state and federal government

#### **Ethnicity and Language Black** 15.7% API\* 23.2% 29.7% White 31.4% Hispanic **English** 64.5% Non-English 21.5% Spanish 35% Chinese 6.0% 2.9% Other Asian Other 2.4% 65% Vietnamese 2.2% Farsi 0.4% English Cambodian 0.1% Non-English Gender



# Data in this report represent estimates of service delivery units and summary counts. Actual counts may vary from 0% to 5% from similarly published reports. Reported numbers and percents shown here correspond to Medi-Cal clients enrolled by SSA.

#### **Medi-Cal Individuals**

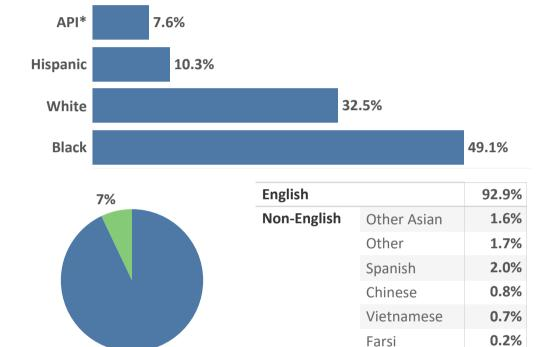


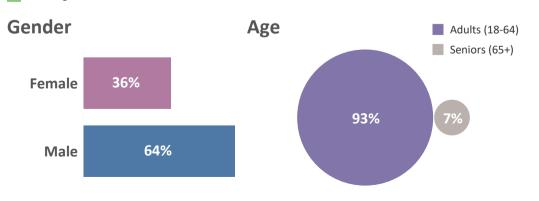
% change/difference is calculated relative to the first month in the observed year.

Definitions of terms appear on the last page \*Asian/Pacific Islander



### **Ethnicity and Language**



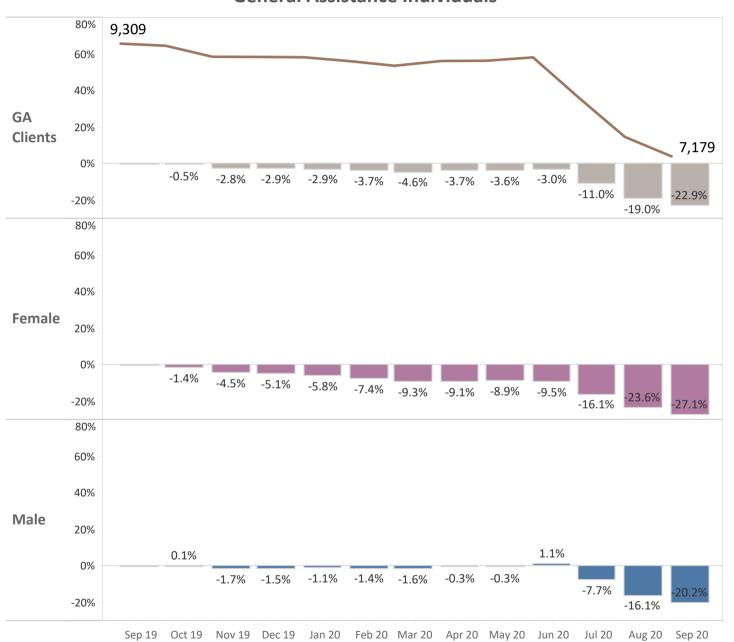


Cambodian

0.1%

General Assistance (GA) provides cash aid to indigent adults and emancipated minors who are legal residents of Alameda County and who have no other means of support.

#### **General Assistance Individuals**



% change/difference is calculated relative to the first month in the observed year.

Definitions of terms appear on the last page

\*Asian/Pacific Islander

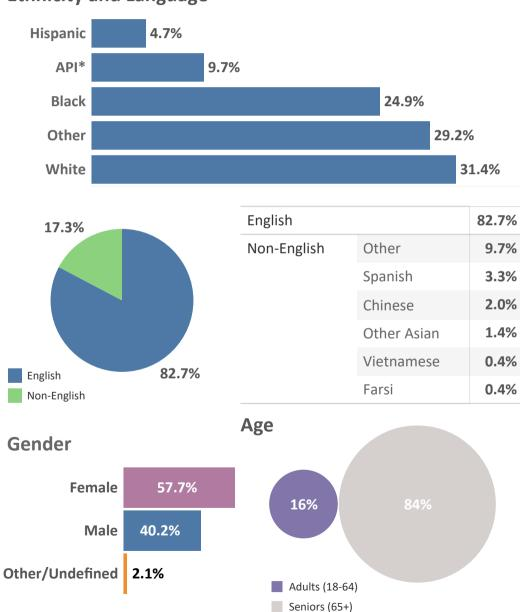
Data in this report represent estimates of service delivery units and summary counts. Actual counts may vary from 0% to 5% from similarly published reports.

93%

Non-English







Data in this report represent estimates of service delivery units and summary counts. Actual counts may vary from 0% to 5% from similarly published reports.

Alameda County Division of Adult Protection (DAP) consists of Adult Protective Services (APS), Office of the Public Guardian-Conservator (PG/PC), and the Public Administrator's Office (PA). Together these programs provide a continuum of services that form a safety net for vulnerable adults.

#### **APS Caseload**



#### **APS Referrals**



New Referral

% change/difference is calculated relative to the first month in the observed year.

Definitions of terms appear on the last page

Call on Existing & No In-person Response

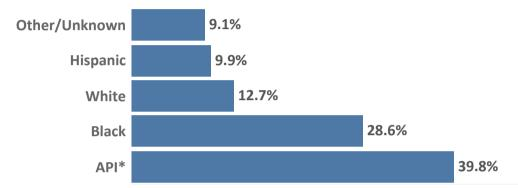
\*Asian/Pacific Islander

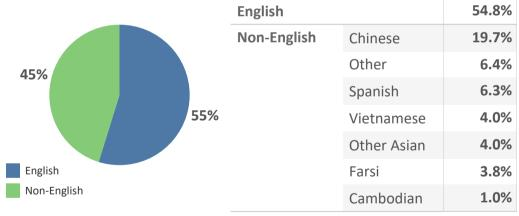
Page 6

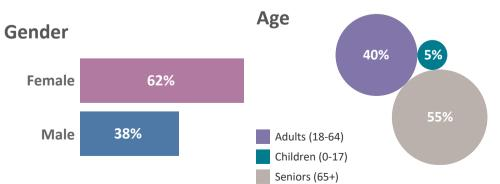
# **In-Home Supportive Services**







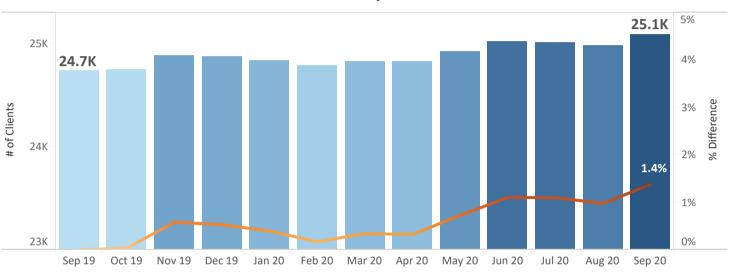




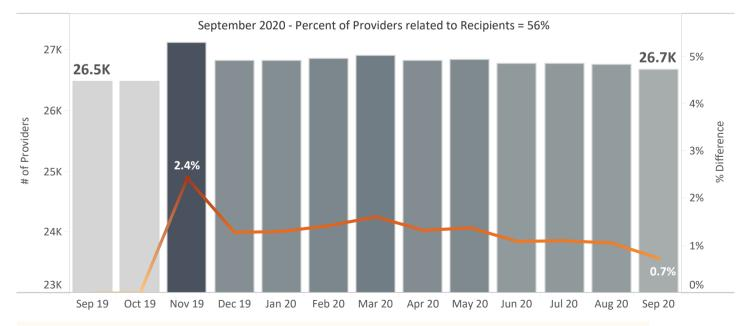
Data in this report represent estimates of service delivery units and summary counts. Actual counts may vary from 0% to 5% from similarly published reports.

IHSS provides in-home care for the elderly and persons with disabilities to support them in their own homes and communities, rather than placing them in more restrictive and expensive institutional care settings.

### **IHSS Recipients**



#### **IHSS Providers**



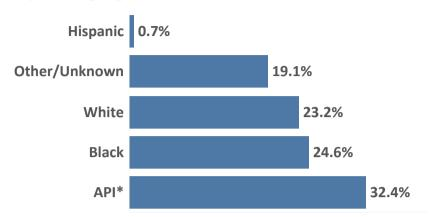
% change/difference is calculated relative to the first month in the observed year.

Definitions of terms appear on the last page

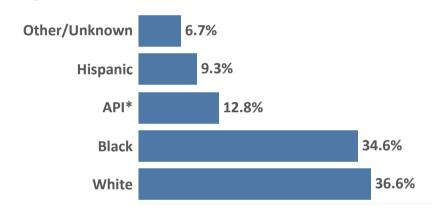
\*Asian/Pacific Islander

# **Area Agency on Aging**


### **Ethnicity - Congregate Meals**



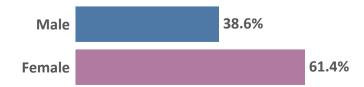
## **Ethnicity - Home Delivered Meals**



#### **Gender - Congregate Meals**



#### **Gender - Home Delivered Meals**



The Alameda County Area Agency on Aging (AAA) prevents isolation, premature institutionalization, abuse, and negative health outcomes for seniors. In partnership with County-based adult services programs and a wide network of community-based organizations, the AAA provides a continuum of care that is both responsive to seniors' needs and flexible in design.

#### **Access to Nutritious Food**

Congregate and home delivered meals are provided to Alameda County seniors who cannot prepare or obtain nutritionally adequate meals for themselves. These meals assist clients in maintaining a nutritious diet.

# Total Individuals Served: 17,899



# Total Meals Served: 98,129



# Demographics by Program - Individuals

		Medi	Medi-Cal CalFresh		CalWORKs		General Assistance		IHSS		APS		Child Welfare (Placement)		Child Welfare (All Cases)		
Total Persons		384,393	100.0%	138,971	100.0%	18,278	100.0%	7,179	100.0%	25,082	100.0%	1,371	100.0%	1,143	100.0%	1,740	100.0%
Seniors (65+)	Female	27,883	7.3%	13,818	9.9%	1	0.0%	297	4.1%	9,462	37.7%	422	30.8%	0	0.0%	0	0.0%
	Male	19,113	5.0%	9,058	6.5%	8	0.0%	183	2.5%	4,226	16.8%	264	19.3%	0	0.0%	0	0.0%
	Undefined	2	0.0%	0	0.0%	0	0.0%	0	0.0%	0	0.0%	462	33.7%	0	0.0%	0	0.0%
Adults (18-64)	Female	122,202	31.8%	42,004	30.2%	2,598	14.2%	2,323	32.4%	5,750	22.9%	62	4.5%	183	16.0%	203	11.7%
	Male	99,465	25.9%	29,492	21.2%	727	4.0%	4,376	61.0%	4,305	17.2%	68	5.0%	124	10.8%	143	8.2%
	Undefined	9	0.0%	7	0.0%	0	0.0%	0	0.0%	0	0.0%	93	6.8%	0	0.0%	0	0.0%
	Female	56,901	14.8%	21,998	15.8%	7,543	41.3%	0	0.0%	434	1.7%	0	0.0%	394	34.5%	677	38.9%
Children (0-17)	Male	58,817	15.3%	22,594	16.3%	7,401	40.5%	0	0.0%	905	3.6%	0	0.0%	442	38.7%	715	41.1%
	Undefined	1	0.0%	0	0.0%	0	0.0%	0	0.0%	0	0.0%	0	0.0%	0	0.0%	2	0.1%
Ethnicity		384,393	100.0%	138,971	100.0%	18,278	100.0%	7,179	100.0%	25,082	100.0%	1,371	100.0%	1,143	100.0%	1,740	100.0%
API*		88,892	23.1%	22,497	16.2%	1,009	5.5%	544	7.6%	9,986	39.8%	133	9.7%	61	5.3%	110	6.3%
Black		60,372	15.7%	33,998	24.5%	7,593	41.5%	3,526	49.1%	7,165	28.6%	342	24.9%	546	47.8%	766	44.0%
Hispanic		120,262	31.3%	30,463	21.9%	5,294	29.0%	740	10.3%	2,472	9.9%	65	4.7%	369	32.3%	598	34.4%
Native America	an	890	0.2%	344	0.2%	46	0.3%	36	0.5%	64	0.3%	10	0.7%	6	0.5%	11	0.6%
White		113,802	29.6%	51,657	37.2%	4,336	23.7%	2,331	32.5%	3,184	12.7%	431	31.4%	149	13.0%	235	13.5%
Other		175	0.0%	12	0.0%	0	0.0%	2	0.0%	2,211	8.8%	390	28.4%	12	1.0%	20	1.1%
Language		384,393	100.0%	138,971	100.0%	18,278	100.0%	7,179	100.0%	25,082	100.0%	1,371	100.0%	1,143	100.0%	1,740	100.0%
English		247,971	64.5%	102,899	74.0%	14,850	81.2%	6,672	92.9%	13,744	54.8%	1,134	82.7%	1,024	89.6%	1,529	87.9%
Cambodian		510	0.1%	363	0.3%	16	0.1%	4	0.1%	249	1.0%	1	0.1%	0	0.0%	0	0.0%
Chinese		30,176	7.9%	10,098	7.3%	68	0.4%	146	2.0%	4,931	19.7%	28	2.0%	3	0.3%	5	0.3%
Farsi		1,638	0.4%	949	0.7%	141	0.8%	12	0.2%	946	3.8%	6	0.4%	2	0.2%	2	0.1%
Other		9,271	2.4%	3,235	2.3%	582	3.2%	125	1.7%	1,616	6.4%	133	9.7%	8	0.7%	20	1.1%
Other Asian		3,738	1.0%	1,082	0.8%	18	0.1%	30	0.4%	998	4.0%	18	1.3%	2	0.2%	2	0.1%
Spanish		82,610	21.5%	17,221	12.4%	2,542	13.9%	140	2.0%	1,589	6.3%	45	3.3%	103	9.0%	181	10.4%
Vietnamese		8,479	2.2%	3,124	2.2%	61	0.3%	50	0.7%	1,009	4.0%	6	0.4%	1	0.1%	1	0.1%

		Medi-	-Cal	CalFr	CalFresh CalWORKs		General Assistance		IHSS		APS		Child Welfare		
Total Persons		384,393	100.0%	138,971	100.0%	18,278	100.0%	7,179	100.0%	25,082	100.0%	1,371	100.0%	1,740	100.0%
North County	Alameda	13,469	3.5%	4,779	3.4%	476	2.6%	131	1.8%	950	3.8%	51	3.7%	51	2.9%
	Albany	2,725	0.7%	661	0.5%	97	0.5%	13	0.2%	73	0.3%	10	0.7%	5	0.3%
	Berkeley	14,291	3.7%	7,089	5.1%	522	2.9%	356	5.0%	1,251	5.0%	128	9.3%	44	2.5%
	Emeryville	2,476	0.6%	1,169	0.8%	132	0.7%	61	0.8%	217	0.9%	8	0.6%	9	0.5%
	Oakland	147,806	38.5%	66,208	47.6%	9,738	53.3%	4,411	61.4%	10,965	43.7%	491	35.8%	567	32.6%
	Piedmont	485	0.1%	102	0.1%	2	0.0%	4	0.1%	35	0.1%	9	0.7%	0	0.0%
Tri-City	Fremont	32,837	8.5%	8,812	6.3%	886	4.8%	366	5.1%	2,482	9.9%	130	9.5%	83	4.8%
	Newark	9,039	2.4%	2,501	1.8%	316	1.7%	71	1.0%	618	2.5%	21	1.5%	28	1.6%
	Union City	15,863	4.1%	4,429	3.2%	490	2.7%	105	1.5%	1,238	4.9%	44	3.2%	24	1.4%
Central County	Castro Valley	9,537	2.5%	2,558	1.8%	249	1.4%	93	1.3%	519	2.1%	53	3.9%	22	1.3%
	Hayward	59,755	15.5%	18,399	13.2%	2,591	14.2%	920	12.8%	2,978	11.9%	163	11.9%	163	9.4%
	San Leandro	33,233	8.6%	11,314	8.1%	1,328	7.3%	294	4.1%	1,897	7.6%	105	7.7%	75	4.3%
	San Lorenzo	7,674	2.0%	2,303	1.7%	259	1.4%	62	0.9%	442	1.8%	31	2.3%	25	1.4%
Tri-Valley	Dublin	6,443	1.7%	1,755	1.3%	209	1.1%	34	0.5%	488	1.9%	16	1.2%	10	0.6%
	Livermore	12,046	3.1%	3,308	2.4%	453	2.5%	132	1.8%	465	1.9%	67	4.9%	34	2.0%
	Pleasanton	6,449	1.7%	1,541	1.1%	169	0.9%	42	0.6%	395	1.6%	39	2.8%	17	1.0%
Other	Other	10,265	2.7%	2,043	1.5%	361	2.0%	84	1.2%	69	0.3%	5	0.4%	583	33.5%

# **Definition of Terms**

#### **CalWORKs**

**Two Parent Families:** Families with children living in the home with two non-disabled, natural or adoptive parents.

**Non-Needy Caretaker Relative:** Families with children living in the home whose natural or adoptive parents are ineligible or excluded from receiving assistance.

Temporary Assistance for Needy Families (TANF) Timed-Out: Families with children living in the home whose parents are ineligible to receive assistance because an adult head-of-household or spouse of a head-of-household has received federal TANF assistance for a total of 48 cumulative months.

**Child-Only:** Families with children living in the home whose parents are ineligible to receive assistance.

**Total Clients in Welfare to Work:** All active CalWORKs adults who have been registered into the Welfare to Work (WTW) program. WTW is the mandatory employment and training program for CalWORKs adults. Clients must register for WTW unless exempted for a condition that prevents them from working. Not all registered WTW clients are actively engaged in the program, as they may be scheduled for activities that have not yet begun, between activities, or non-compliant prior to sanction.

**Subsidized Work and Community Experience:** Includes public or private sector employment under the close supervision of the activity provider that helps provide basic job skills and can help lead to eventual unsubsidized employment.

**Paying Jobs:** Includes unsubsidized and subsidized, public and private sector jobs and self-employment.

#### **CalFresh**

**Non-Assistance CalFresh Individuals:** Client receives CalFresh assistance but does not receive a monthly cash grant under the California Work Opportunity and Responsibility to Kids (CalWORKs) program or other state-funded program.

All CalFresh Individuals: All clients receiving CalFresh.

**Non-Assistance CalFresh Caseloads:** Non-Assistance CalFresh recipients are those who get CalFresh each month, but do not receive a monthly cash grant under the California Work Opportunity and Responsibility to Kids (CalWORKs) program.

**All CalFresh Caseloads:** All cases receiving CalFresh.

#### **Child Welfare**

**THP+FC:** Transitional Housing Program plus Foster Care, which provides supportive housing for older teens and non-minor dependents.

Non-Minor Dependents: Youth ages 18-20 in Extended Foster Care under AB12.

**SILP:** Supervised Independent Living Placement.

**Guardian Home:** Placement with court-appointed legal guardian.

**Relative/NREFM:** Relative/Non-Relative Extended Family Member.

**Group Home:** 24-Hour staffed residential and/or treatment facility for foster youth.

**Foster Family Home:** County licensed foster care home.

Foster Family Agency Home: Foster home certified by a Foster Family Agency.

**STRTP**: Short Term Residential Treatment Program.