ALAMEDA COUNTY Social Services Agency November 2020 MONTHLY REPORT



Our Mission

To promote the economic and social well-being of individuals, families, neighborhoods and communities.

Our agency serves one in four Alameda County residents, totaling approximately 422,000 people. We work collectively and in partnership with over 150 organizations to serve the needs of the community.



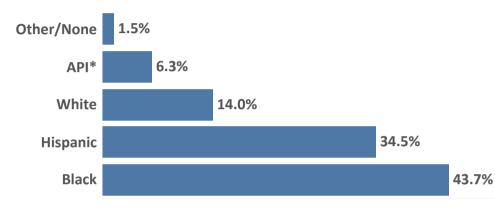


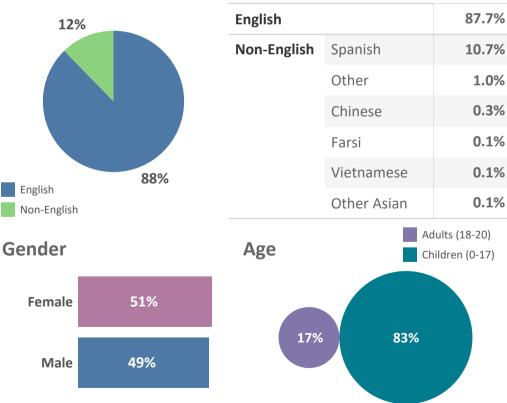
Data in this report represent estimates of service delivery units and summary counts. All the service delivery units speak to efforts made in October 2020 unless otherwise specified. Actual counts may vary from 0% to 5% from similarly published reports.

Child Welfare

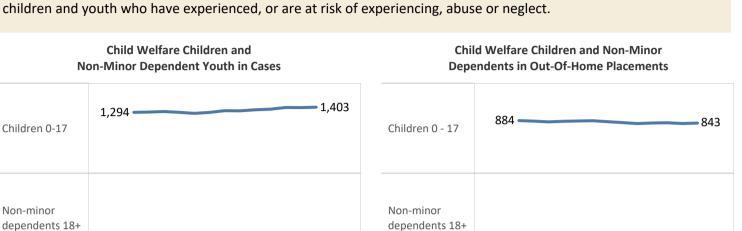
Child Wo	elfare Caseload	% Difference	
2019	October	1,628	7.6%
2020	October	1,751	1.0/0

Ethnicity and Language





Data in this report represent estimates of service delivery units and summary counts. Actual counts may vary from 0% to 5% from similarly published reports.



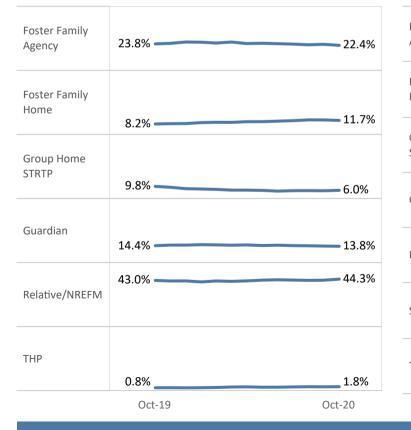
Child Welfare (CW) provides services to improve the lives of children and families in Alameda County by serving

- 348

Oct-20

Oct-19 Child Welfare Children 0 - 17 in Placement by Placement Type

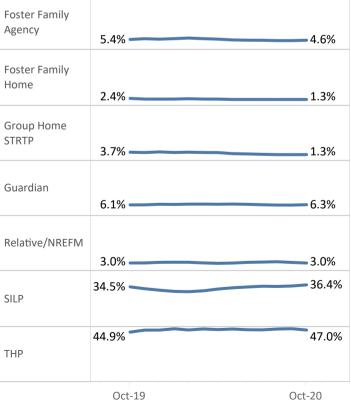
334 —



AB 12: Child Welfare Non-Minor Dependent Youth 18+ in Placement by Placement Type

296 -

Oct-19



Definitions of terms appear on the last page *Asian/Pacific Islander

- 303

Oct-20

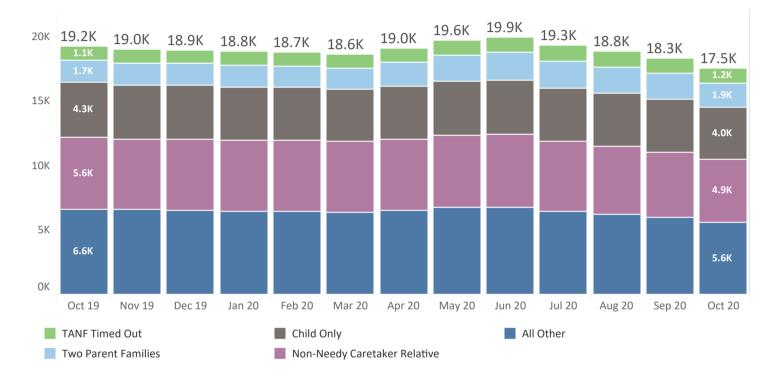
CalWORKs

November 2020

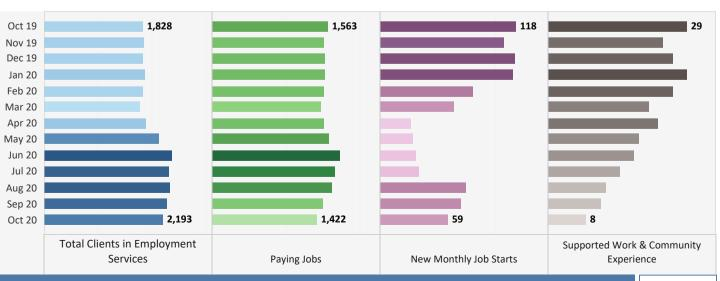
CalWOR	Ks Caseload	% Difference			
2019	October	9,099	-11.8%		
2020	October	8,023	-11.0%		

The California Work Opportunity and Responsibility to Kids (CalWORKs) Program provides time-limited cash aid, employment assistance and employment support services to eligible adults with children. Welfare to Work (WTW) is the mandatory employment and training program for CalWORKs adults. Clients must register for WTW unless exempted for a condition that prevents them from working.

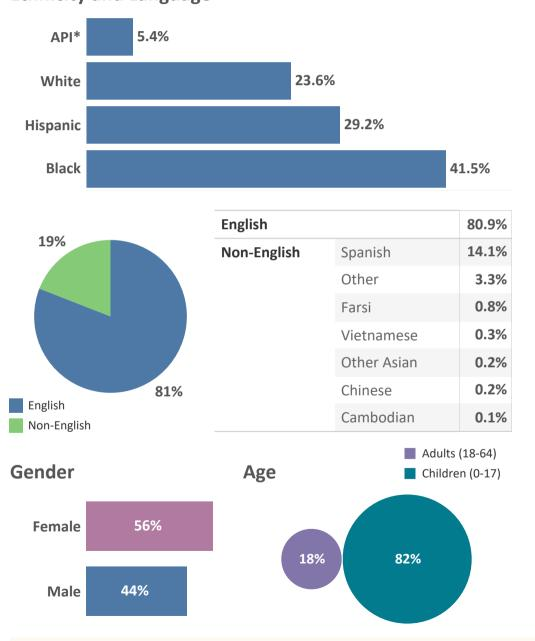
CalWORKs Individuals by Case Type



Welfare to Work Individuals



Ethnicity and Language



Data in this report represent estimates of service delivery units and summary counts. Actual counts may vary from 0% to 5% from similarly published reports.

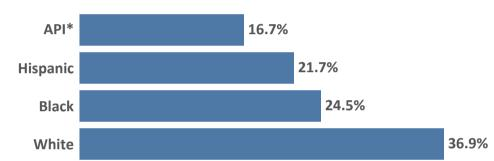
Definitions of terms appear on the last page

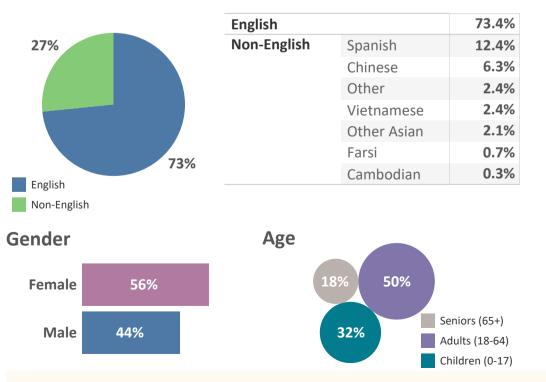
*Asian/Pacific Islander

CalFresh

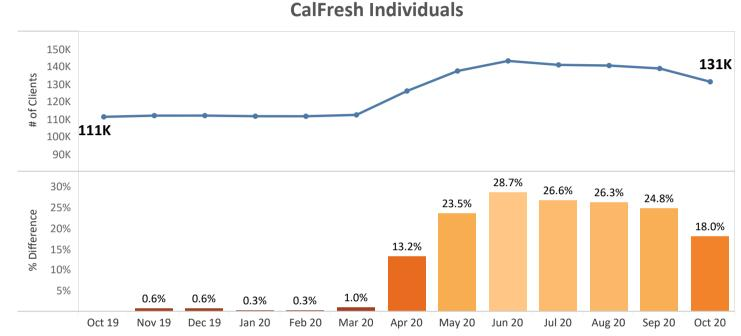
CalFresh	% Difference							
2019	+19.8%							
2020	October	78.0K	T13.0 /0					
NA CalFr	NA CalFresh Caseload							
2019	October	60.4K	+22.2%					
2020	October	73.8K	TZZ.Z7 0					

Ethnicity and Language

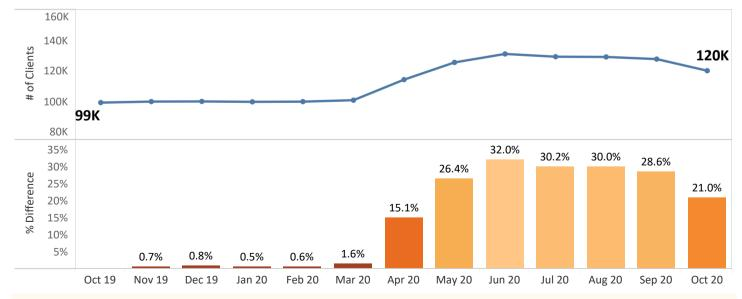




CalFresh (formerly known as Food Stamps) is California's version of the federal Supplemental Nutrition Assistance Program (SNAP). The CalFresh program helps to improve the health and well-being of qualified households and individuals by providing them a means to meet their nutritional needs.







% change/difference is calculated relative to the first month in the observed year.

Data in this report represent estimates of service delivery units and summary counts. Actual counts may vary from 0% to 5% from similarly published reports. Definitions of terms appear on the last page. *Asian/Pacific Islander

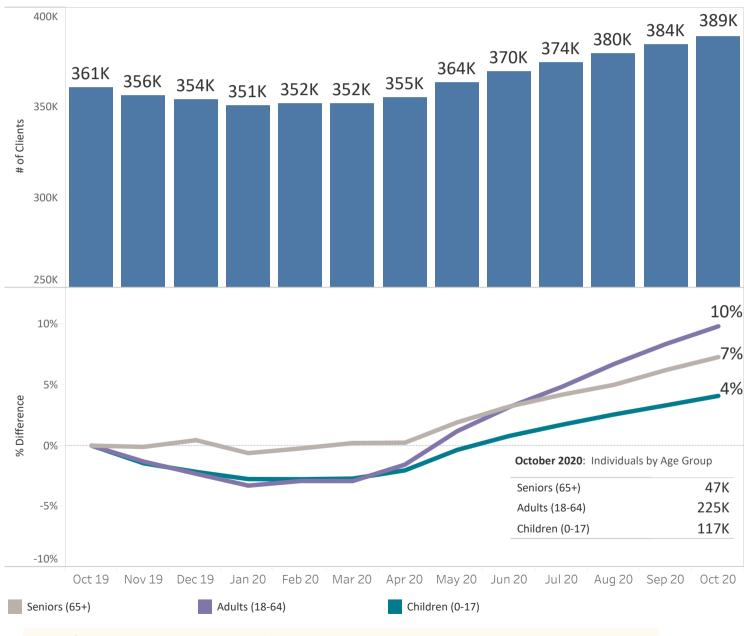
Medi-Cal

November 2020

Medi-Ca	l Caseload	% Difference				
2019	October	202.3K	8.3%			
2020	October	219.0K	0.3/0			

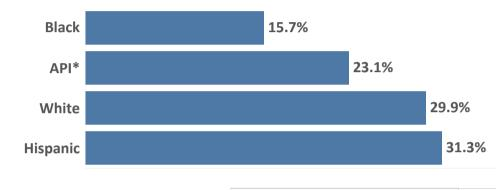
Medi-Cal is a public health insurance program which provides needed health care services for low-income individuals including families with children, seniors, persons with disabilities, foster care, pregnant women, and low income people with specific diseases such as tuberculosis, breast cancer, or HIV/AIDS. Medi-Cal is financed equally by the state and federal government


Medi-Cal Individuals

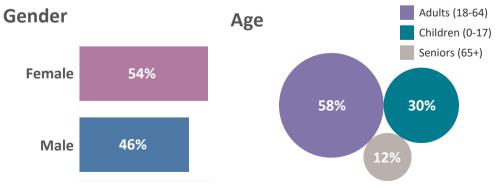


Data in this report represent estimates of service delivery units and summary counts. Actual counts may vary from 0% to 5% from similarly published reports. Reported numbers and percents shown here correspond to Medi-Cal clients enrolled by SSA.









% change/difference is calculated relative to the first month in the observed year.

Definitions of terms appear on the last page

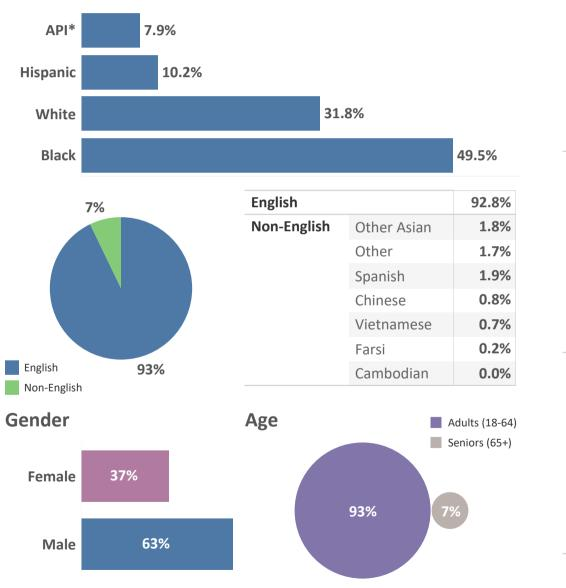
*Asian/Pacific Islander

Page 4

General Assistance

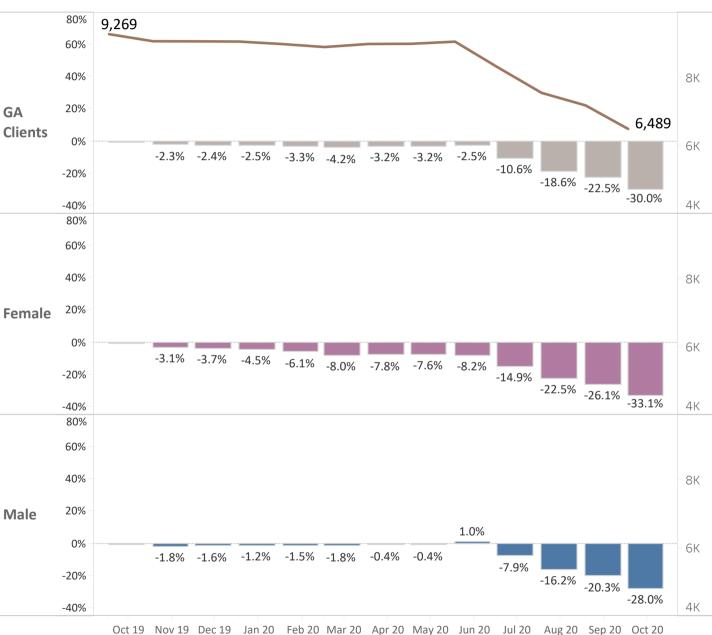
GA Case	load	% Difference			
2019	October	9,149	-30.0%		
2020	October	6,403	-30.076		

Ethnicity and Language



General Assistance (GA) provides cash aid to indigent adults and emancipated minors who are legal residents of Alameda County and who have no other means of support.

General Assistance Individuals



% change/difference is calculated relative to the first month in the observed year.

Data in this report represent estimates of service delivery units and summary counts. Actual counts may vary from 0% to 5% from similarly published reports.

Definitions of terms appear on the last page *Asian/Pacific Islander

GA

Adult Protective Services

Ethnicity and Language

5.2%

9.1%

Hispanic

API*

Black

Other

White

18.2%

APS Caseload	% Difference				
2019	October	1,407	-1.2%		
2020	October	1,390	-1.2/0		

24.5%

Other

Spanish

Chinese

29.6%

31.6%

81.8%

11.4%

2.9%

2.1%

1.2%

0.4%

0.2%

Alameda County Division of Adult Protection (DAP) consists of Adult Protective Services (APS), Office of the Public Guardian-Conservator (PG/PC), and the Public Administrator's Office (PA). Together these programs provide a continuum of services that form a safety net for vulnerable adults.





APS Referrals



Other Asian Farsi 81.8% English Vietnamese Non-English Age Gender 55.8% Female 15%

Male 40.2% Other/Undefined 4.0%

Adults (18-64)

Seniors (65+)

English

Non-English

Definitions of terms appear on the last page

*Asian/Pacific Islander

% change/difference is calculated relative to the first month in the observed year.

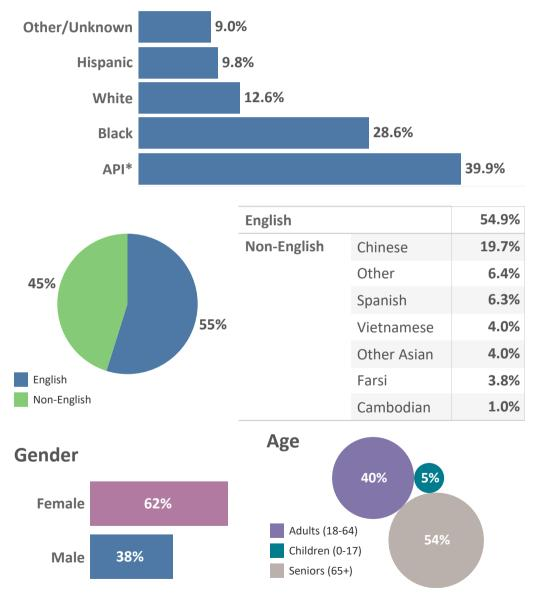
Data in this report represent estimates of service delivery units and summary counts. Actual counts may vary from 0% to 5% from similarly published reports.

Page 6

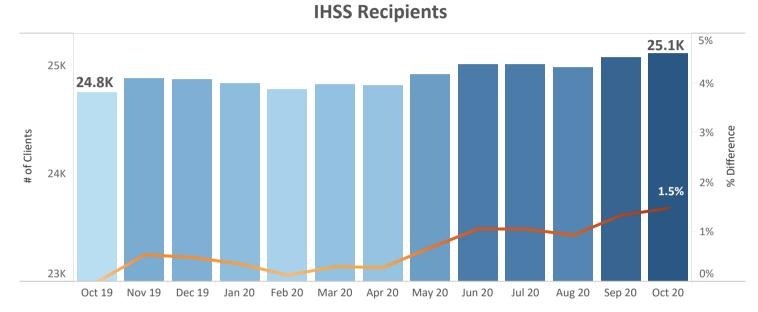
In-Home Supportive Services

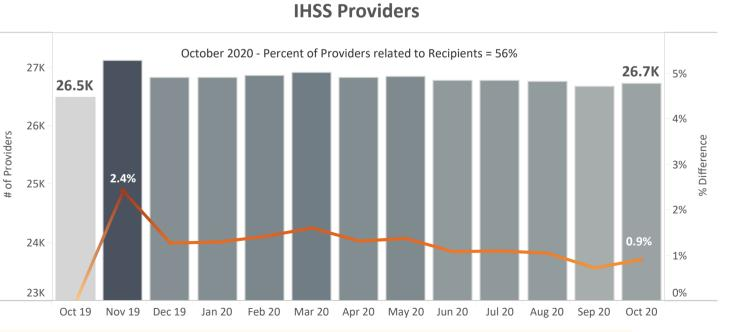
IHSS Caseload	% Difference		
2019	October	24.8K	+1.5%
2020	October	25.1 K	+1.5%

Ethnicity and Language



IHSS provides in-home care for the elderly and persons with disabilities to support them in their own homes and communities, rather than placing them in more restrictive and expensive institutional care settings.





% change/difference is calculated relative to the first month in the observed year.

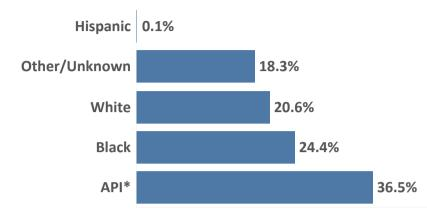
Data in this report represent estimates of service delivery units and summary counts. Actual counts may vary from 0% to 5% from similarly published reports.

Definitions of terms appear on the last page *Asian/Pacific Islander

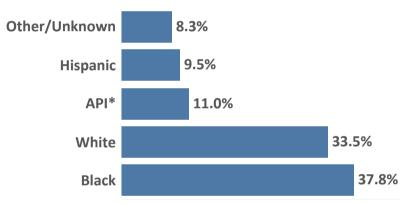
Area Agency on Aging

November 2020

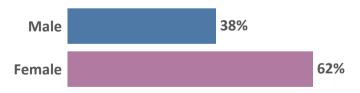
Ethnicity - Congregate Meals



Ethnicity - Home Delivered Meals



Gender - Congregate Meals



Gender - Home Delivered Meals



The Alameda County Area Agency on Aging (AAA) prevents isolation, premature institutionalization, abuse, and negative health outcomes for seniors. In partnership with County-based adult services programs and a wide network of community-based organizations, the AAA provides a continuum of care that is both responsive to seniors' needs and flexible in design.

Access to Nutritious Food

Congregate and home delivered meals are provided to Alameda County seniors who cannot prepare or obtain nutritionally adequate meals for themselves. These meals assist clients in maintaining a nutritious diet.

Total Individuals Served: 17,744







Data in this report represent estimates of service delivery units and summary counts. Actual counts may vary from 0% to 5% from similarly published reports.

Demographics by Program - Individuals

November 2020

			i-Cal	CalFr	esh	CalWo	ORKs	General Assistance		IHSS		APS		Child Welfare (Placement)		Child Welfare (All Cases)	
Total Persons		388,699	100.0%	131,382	100.0%	17,506	100.0%	6,489	100.0%	25,117	100.0%	1,390	100.0%	1,146	100.0%	1,751	100.0%
	Female	28,153	7.2%	13,890	10.6%	1	0.0%	282	4.3%	9,451	37.6%	671	48.3%	0	0.0%	0	0.0%
Seniors (65+)	Male	19,313	5.0%	9,117	6.9%	8	0.0%	176	2.7%	4,218	16.8%	455	32.7%	0	0.0%	0	0.0%
	Undefined	2	0.0%	0	0.0%	0	0.0%	0	0.0%	0	0.0%	51	3.7%	0	0.0%	0	0.0%
	Female	123,746	31.8%	39,162	29.8%	2,504	14.3%	2,090	32.2%	5,773	23.0%	104	7.5%	181	15.8%	204	11.7%
Adults (18-64)	Male	100,890	26.0%	26,878	20.5%	686	3.9%	3,941	60.7%	4,319	17.2%	104	7.5%	122	10.6%	144	8.2%
	Undefined	8	0.0%	6	0.0%	0	0.0%	0	0.0%	0	0.0%	5	0.4%	0	0.0%	0	0.0%
	Female	57,331	14.7%	20,926	15.9%	7,239	41.4%	0	0.0%	436	1.7%	0	0.0%	397	34.6%	683	39.0%
Children (0-17)	Male	59,255	15.2%	21,403	16.3%	7,068	40.4%	0	0.0%	920	3.7%	0	0.0%	446	38.9%	718	41.0%
	Undefined	1	0.0%	0	0.0%	0	0.0%	0	0.0%	0	0.0%	0	0.0%	0	0.0%	2	0.1%
Ethnicity		388,699	100.0%	131,382	100.0%	17,506	100.0%	6,489	100.0%	25,117	100.0%	1,390	100.0%	1,146	100.0%	1,751	100.0%
API*		89,653	23.1%	21,880	16.7%	951	5.4%	513	7.9%	10,031	39.9%	127	9.1%	64	5.6%	110	6.3%
Black		60,685	15.6%	32,195	24.5%	7,261	41.5%	3,215	49.5%	7,179	28.6%	341	24.5%	548	47.8%	762	43.5%
Hispanic		121,386	31.2%	28,525	21.7%	5,114	29.2%	661	10.2%	2,471	9.8%	72	5.2%	364	31.8%	602	34.4%
Native America	in	905	0.2%	325	0.2%	42	0.2%	36	0.6%	64	0.3%	4	0.3%	6	0.5%	12	0.7%
White		115,898	29.8%	48,449	36.9%	4,138	23.6%	2,062	31.8%	3,171	12.6%	439	31.6%	153	13.4%	245	14.0%
Other		172	0.0%	8	0.0%	0	0.0%	2	0.0%	2,201	8.8%	407	29.3%	11	1.0%	20	1.1%
Language		388,699	100.0%	131,382	100.0%	17,506	100.0%	6,489	100.0%	25,117	100.0%	1,390	100.0%	1,146	100.0%	1,751	100.0%
English		251,098	64.6%	96,439	73.4%	14,167	80.9%	6,025	92.8%	13,778	54.9%	1,137	81.8%	1,031	90.0%	1,536	87.7%
Cambodian		516	0.1%	355	0.3%	16	0.1%	3	0.0%	249	1.0%	1	0.1%	0	0.0%	0	0.0%
Chinese		30,367	7.8%	10,052	7.7%	65	0.4%	137	2.1%	4,943	19.7%	29	2.1%	4	0.3%	6	0.3%
Farsi		1,629	0.4%	923	0.7%	148	0.8%	10	0.2%	945	3.8%	5	0.4%	2	0.2%	2	0.1%
Other		9,288	2.4%	3,164	2.4%	571	3.3%	113	1.7%	1,615	6.4%	158	11.4%	8	0.7%	16	0.9%
Other Asian		3,769	1.0%	1,031	0.8%	15	0.1%	30	0.5%	1,001	4.0%	16	1.2%	2	0.2%	2	0.1%
Spanish		83,501	21.5%	16,318	12.4%	2,467	14.1%	123	1.9%	1,574	6.3%	41	2.9%	98	8.6%	188	10.7%
Vietnamese		8,531	2.2%	3,100	2.4%	57	0.3%	48	0.7%	1,012	4.0%	3	0.2%	1	0.1%	1	0.1%

Data in this report represent estimates of service delivery units and summary counts. Actual counts may vary from 0% to 5% from similarly published reports.

Definitions of terms appear on the last page *Asian/Pacific Islander

Individuals by Program and City of Residence

		Medi	-Cal	CalFre	esh	CalWORKs General Assistance		General Assistance		IHSS		IHSS APS		Child Welfare	
Total Persons	otal Persons		100.0%	131,382	100.0%	17,506	100.0%	6,489	100.0%	25,117	100.0%	1,390	100.0%	1,746	100.0%
North County	Alameda	13,600	3.5%	4,535	3.5%	454	2.6%	116	1.8%	951	3.8%	52	3.7%	52	3.0%
	Albany	2,770	0.7%	632	0.5%	89	0.5%	10	0.2%	72	0.3%	13	0.9%	5	0.3%
	Berkeley	14,435	3.7%	6,653	5.1%	487	2.8%	331	5.1%	1,246	5.0%	135	9.7%	41	2.3%
	Emeryville	2,525	0.6%	1,115	0.8%	130	0.7%	58	0.9%	213	0.8%	8	0.6%	8	0.5%
	Oakland	149,061	38.3%	62,657	47.7%	9,370	53.5%	4,002	61.7%	11,001	43.8%	497	35.8%	571	32.7%
	Piedmont	503	0.1%	97	0.1%	2	0.0%	5	0.1%	35	0.1%	11	0.8%		
Tri-City	Fremont	33,232	8.5%	8,362	6.4%	840	4.8%	317	4.9%	2,483	9.9%	126	9.1%	83	4.8%
	Newark	9,178	2.4%	2,366	1.8%	298	1.7%	75	1.2%	621	2.5%	23	1.7%	27	1.5%
	Union City	16,021	4.1%	4,154	3.2%	471	2.7%	91	1.4%	1,247	5.0%	41	2.9%	24	1.4%
Central	Castro Valley	9,686	2.5%	2,445	1.9%	247	1.4%	83	1.3%	529	2.1%	43	3.1%	25	1.4%
County	Hayward	60,457	15.6%	17,427	13.3%	2,501	14.3%	818	12.6%	2,972	11.8%	172	12.4%	161	9.2%
	San Leandro	33,554	8.6%	10,624	8.1%	1,240	7.1%	274	4.2%	1,900	7.6%	99	7.1%	71	4.1%
	San Lorenzo	7,706	2.0%	2,194	1.7%	242	1.4%	59	0.9%	438	1.7%	25	1.8%	26	1.5%
Tri-Valley	Dublin	6,527	1.7%	1,617	1.2%	201	1.1%	31	0.5%	495	2.0%	23	1.7%	13	0.7%
	Livermore	12,245	3.2%	3,089	2.4%	419	2.4%	117	1.8%	461	1.8%	66	4.7%	31	1.8%
	Pleasanton	6,588	1.7%	1,488	1.1%	155	0.9%	36	0.6%	395	1.6%	43	3.1%	22	1.3%
Other	Other	10,611	2.7%	1,927	1.5%	360	2.1%	66	1.0%	58	0.2%	13	0.9%	586	33.6%

Data in this report represent estimates of service delivery units and summary counts. Actual counts may vary from 0% to 5% from similarly published reports.

These are individuals receiving aid from one or more county programs, listed by city of residence. This total does not include Adult & Aging nor add up to the total of all seven programs because individuals may be enrolled in several programs.

CalWORKs

Two Parent Families: Families with children living in the home with two non-disabled, natural or adoptive parents.

Non-Needy Caretaker Relative: Families with children living in the home whose natural or adoptive parents are ineligible or excluded from receiving assistance.

Temporary Assistance for Needy Families (TANF) Timed-Out: Families with children living in the home whose parents are ineligible to receive assistance because an adult head-of-household or spouse of a head-of-household has received federal TANF assistance for a total of 48 cumulative months.

Child-Only: Families with children living in the home whose parents are ineligible to receive assistance.

Total Clients in Welfare to Work: All active CalWORKs adults who have been registered into the Welfare to Work (WTW) program. WTW is the mandatory employment and training program for CalWORKs adults. Clients must register for WTW unless exempted for a condition that prevents them from working. Not all registered WTW clients are actively engaged in the program, as they may be scheduled for activities that have not yet begun, between activities, or non-compliant prior to sanction.

Subsidized Work and Community Experience: Includes public or private sector employment under the close supervision of the activity provider that helps provide basic job skills and can help lead to eventual unsubsidized employment.

Paying Jobs: Includes unsubsidized and subsidized, public and private sector jobs and self-employment.

CalFresh

Non-Assistance CalFresh Individuals: Client receives CalFresh assistance but does not receive a monthly cash grant under the California Work Opportunity and Responsibility to Kids (CalWORKs) program or other state-funded program.

All CalFresh Individuals: All clients receiving CalFresh.

Non-Assistance CalFresh Caseloads: Non-Assistance CalFresh recipients are those who get CalFresh each month, but do not receive a monthly cash grant under the California Work Opportunity and Responsibility to Kids (CalWORKs) program.

All CalFresh Caseloads: All cases receiving CalFresh.

Child Welfare

THP+FC: Transitional Housing Program plus Foster Care, which provides supportive housing for older teens and non-minor dependents.

Non-Minor Dependents: Youth ages 18-20 in Extended Foster Care under AB12.

SILP: Supervised Independent Living Placement.

Guardian Home: Placement with court-appointed legal guardian.

Relative/NREFM: Relative/Non-Relative Extended Family Member.

Group Home: 24-Hour staffed residential and/or treatment facility for foster youth.

Foster Family Home: County licensed foster care home.

Foster Family Agency Home: Foster home certified by a Foster Family Agency.

STRTP: Short Term Residential Therapeutic Program.