# ALAMEDA COUNTY Social Services Agency June 2021 MONTHLY REPORT



### **Our Mission**

To promote the economic and social well-being of individuals, families, neighborhoods and communities.

Our agency serves one in four Alameda County residents, totaling approximately 447,000 people. We work collectively and in partnership with over 150 organizations to serve the needs of the community.





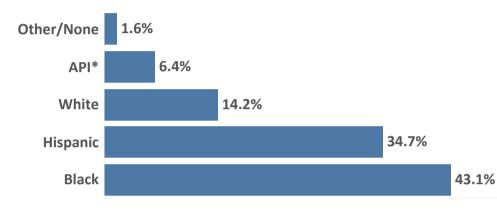
Data in this report represent estimates of service delivery units and summary counts. All the service delivery units speak to efforts made in May 2021 unless otherwise specified. Actual counts may vary from 0% to 5% from similarly published reports.


# Child Welfare

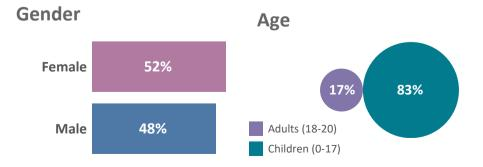
803

Child Welf	Child Welfare Caseload					
2020	May	1,667				
2021	May	1,755	5.3%			

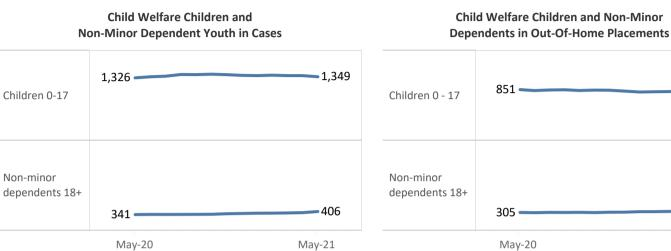
# **Ethnicity and Language**







Child Welfare (CW) provides services to improve the lives of children and families in Alameda County by serving children and youth who have experienced, or are at risk of experiencing, abuse or neglect.



# 327 May-21

Child Welfare Children 0 - 17 in Placement by Placement Type

Foster Family Agency	24.5%	25.7%
Foster Family Home	10.5%	10.3%
Group Home STRTP	5.9%	
Guardian	14.6%	13.4%
Relative/NREFM	43.3%	43.9%
THP	1.3%	1.0%
	May-20	May-21

#### AB 12: Child Welfare Non-Minor Dependent Youth 18+ in Placement by Placement Type

Foster Family Agency	4.9% ————	3.4%
Foster Family Home	1.3%	1.5%
Group Home STRTP	2.3%	2.8%
Guardian	6.9% ————	7.1%
Relative/NREFM	3.0%	3.1%
SILP	33.6%	36.7%
THP	48.0%	45.4%
	May-20	May-21

Data in this report represent estimates of service delivery units and summary counts. Actual counts may vary from 0% to 5% from similarly published reports.

Definitions of terms appear on the last page \*Asian/Pacific Islander

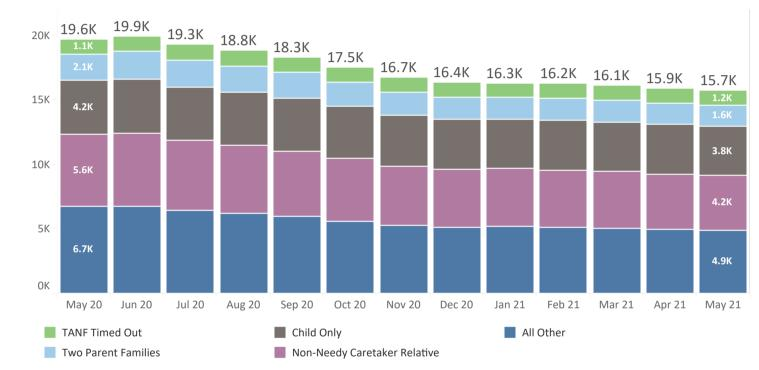
# CalWORKs

June 2021

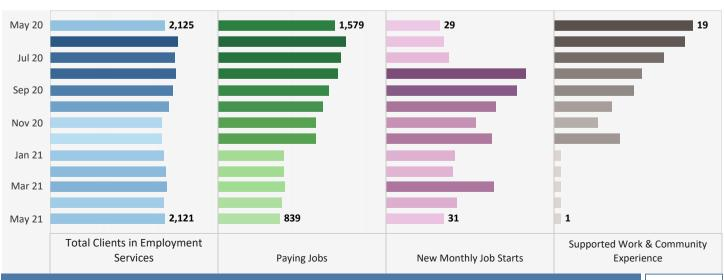
CalWOR	Ks Caseload	% Difference	
2020	Мау	9,210	
2021	May	7,054	-23.4%

The California Work Opportunity and Responsibility to Kids (CalWORKs) Program provides time-limited cash aid, employment assistance and employment support services to eligible adults with children. Welfare to Work (WTW) is the mandatory employment and training program for CalWORKs adults. Clients must register for WTW unless exempted for a condition that prevents them from working.

### CalWORKs Individuals by Case Type

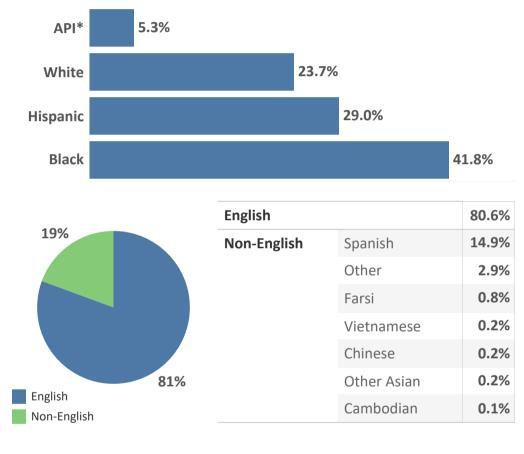


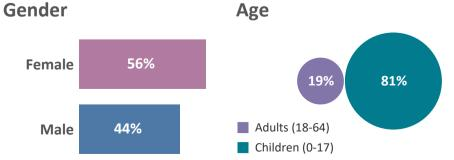
### Welfare to Work Individuals



Data in this report represent estimates of service delivery units and summary counts. Actual counts may vary from 0% to 5% from similarly published reports.

# **Ethnicity and Language**



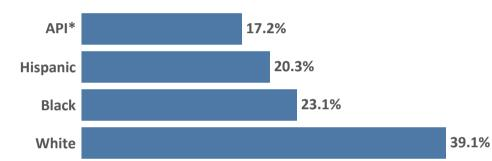


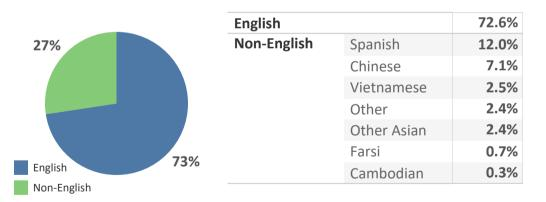
ary counts. Definitions of terms appear on the last page \*Asian/Pacific Islander

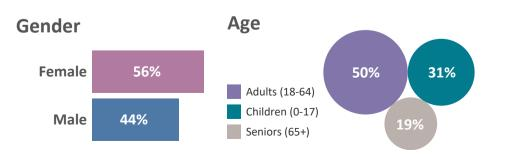
# CalFresh

CalFresh	% Difference							
2020	May	81.6K						
2021	2021 May 79.0K							
_								
NA CalFr	esh Caseload		% Difference					
NA CalFr 2020	esh Caseload May	77.1K	% Difference					

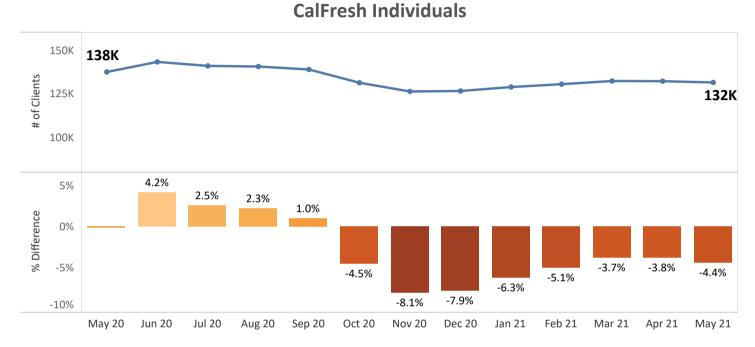
**Ethnicity and Language** 

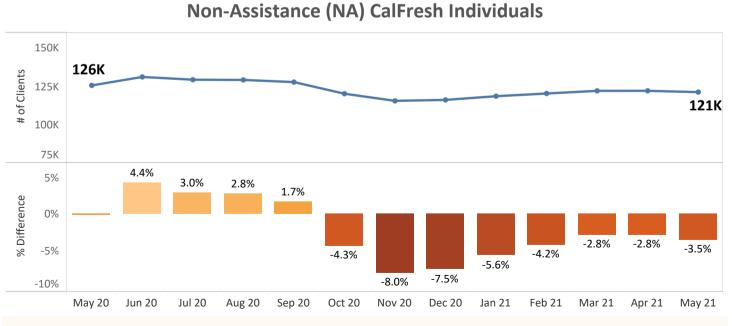






Data in this report represent estimates of service delivery units and summary counts. Actual counts may vary from 0% to 5% from similarly published reports. CalFresh (formerly known as Food Stamps) is California's version of the federal Supplemental Nutrition Assistance Program (SNAP). The CalFresh program helps to improve the health and well-being of qualified households and individuals by providing them a means to meet their nutritional needs.





% change/difference is calculated relative to the first month in the observed year.

Definitions of terms appear on the last page. \*Asian/Pacific Islander

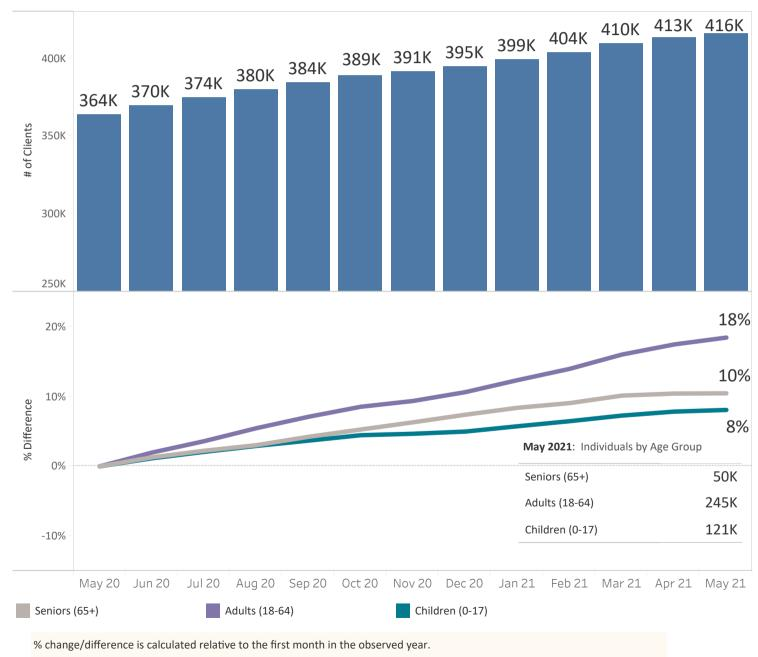
# Medi-Cal

June 2021

Medi-Ca	al Caseload	% Difference	
2020	Мау	204.5K	
2021	Мау	234.2K	14.5%

Medi-Cal is a public health insurance program which provides needed health care services for low-income individuals including families with children, seniors, persons with disabilities, foster care, pregnant women, and low income people with specific diseases such as tuberculosis, breast cancer, or HIV/AIDS. Medi-Cal is financed equally by the state and federal government

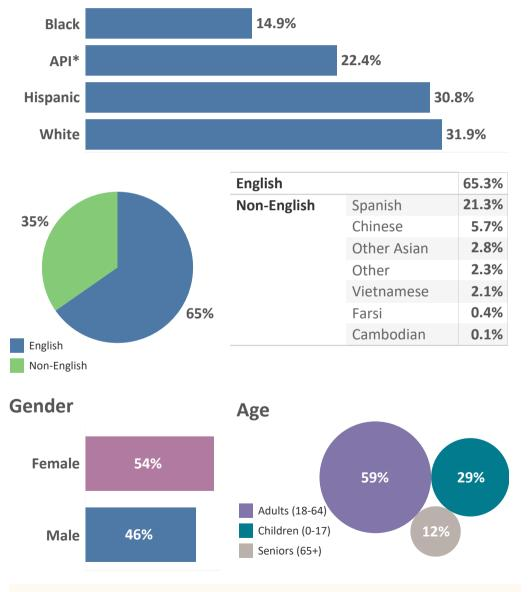
Medi-Cal Individuals



Definitions of terms appear on the last page

\*Asian/Pacific Islander

### **Ethnicity and Language**

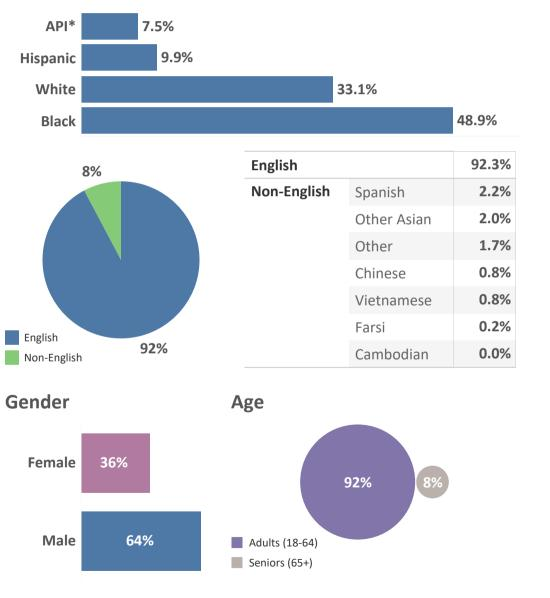


Data in this report represent estimates of service delivery units and summary counts. Actual counts may vary from 0% to 5% from similarly published reports. Reported numbers and percents shown here correspond to Medi-Cal clients enrolled by SSA.

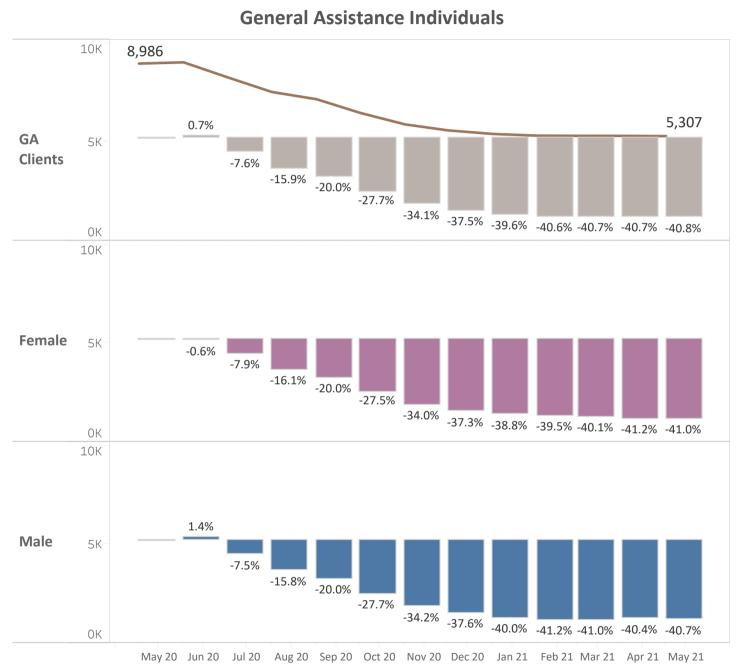
# **General Assistance**

GA Casel	oad	% Difference	
2020	May	8,882	
2021	Мау	5,235	-41.1%

# Ethnicity and Language



General Assistance (GA) provides cash aid to indigent adults and emancipated minors who are legal residents of Alameda County and who have no other means of support.



% change/difference is calculated relative to the first month in the observed year.

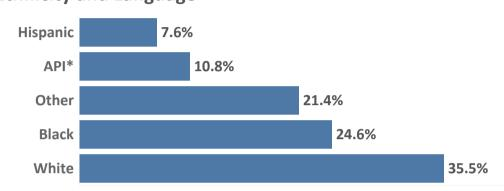
Data in this report represent estimates of service delivery units and summary counts. Actual counts may vary from 0% to 5% from similarly published reports.


Definitions of terms appear on the last page \*Asian/Pacific Islander

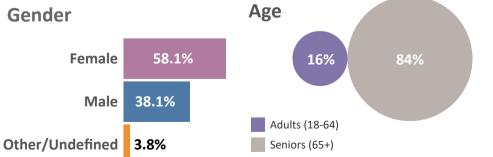
# Adult Protective Services

APS Caseload	% Difference		
2020	May	1,059	
2021	Мау	1,486	40.3%

Ethnicity and Language

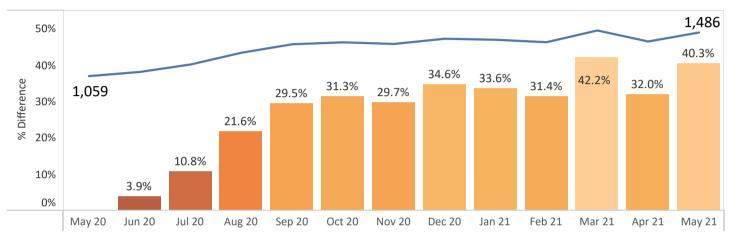




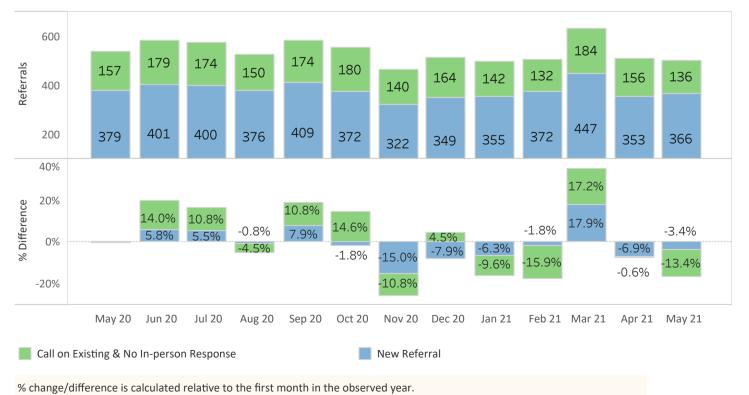


Alameda County Division of Adult Protection (DAP) consists of Adult Protective Services (APS), Office of the Public Guardian-Conservator (PG/PC), and the Public Administrator's Office (PA). Together these programs provide a continuum of services that form a safety net for vulnerable adults.





**APS Referrals** 

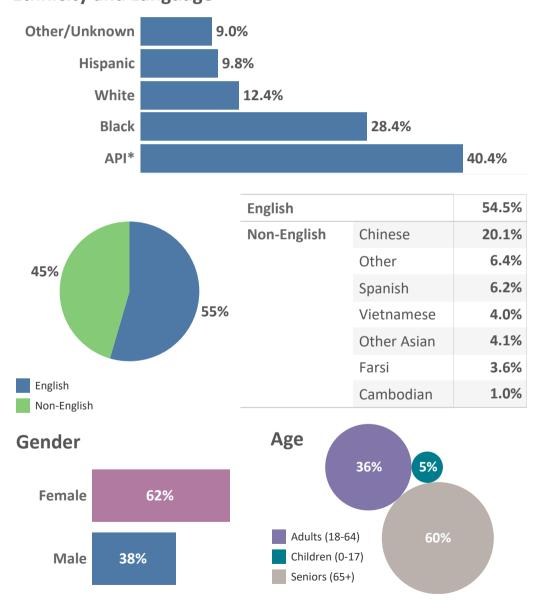


Data in this report represent estimates of service delivery units and summary counts. Actual counts may vary from 0% to 5% from similarly published reports.

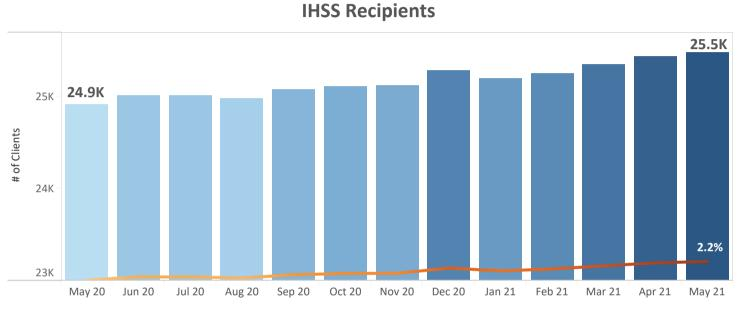
# In-Home Supportive Services

IHSS Caseload	% Difference		
2020	May	24.9K	
2021	May	25.5K	2.2%

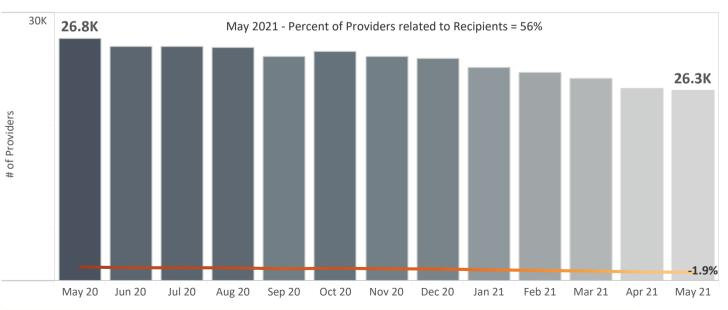
Ethnicity and Language



IHSS provides in-home care for the elderly and persons with disabilities to support them in their own homes and communities, rather than placing them in more restrictive and expensive institutional care settings.



### **IHSS Providers**



% change/difference is calculated relative to the first month in the observed year.

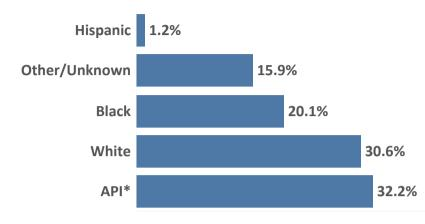
Data in this report represent estimates of service delivery units and summary counts. Actual counts may vary from 0% to 5% from similarly published reports.

#### Definitions of terms appear on the last page \*Asian/Pacific Islander

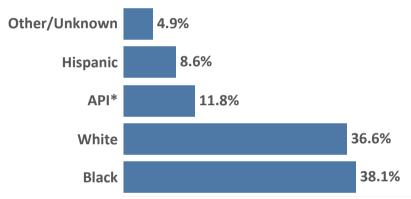
# Area Agency on Aging

June 2021

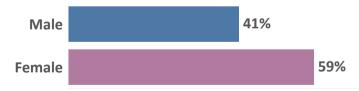
### **Ethnicity - Congregate Meals**



**Ethnicity - Home Delivered Meals** 



**Gender - Congregate Meals** 



# **Gender - Home Delivered Meals**

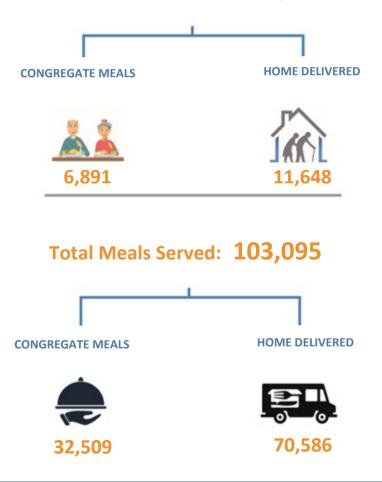


The Alameda County Area Agency on Aging (AAA) prevents isolation, premature institutionalization, abuse, and negative health outcomes for seniors. In partnership with County-based adult services programs and a wide network of community-based organizations, the AAA provides a continuum of care that is both responsive to seniors' needs and flexible in design.

### **Access to Nutritious Food**

Congregate and home delivered meals are provided to Alameda County seniors who cannot prepare or obtain nutritionally adequate meals for themselves. These meals assist clients in maintaining a nutritious diet.

# Total Individuals Served: 18,539



Data in this report represent estimates of service delivery units and summary counts. Actual counts may vary from 0% to 5% from similarly published reports. Definitions of terms appear on the last page \*Asian/Pacific Islander

# **Child Care**

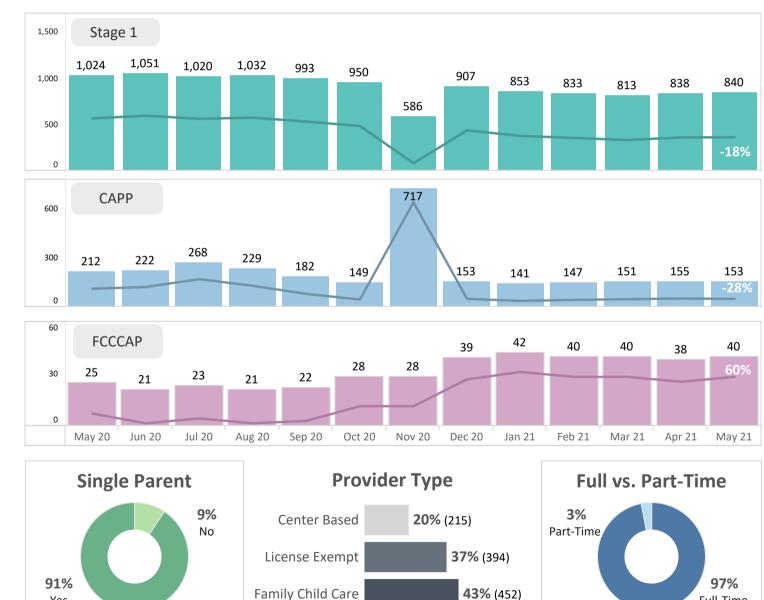
# June 2021

Child Care S	% Difference		
2020	Мау	1,342	
2021	Мау	1,061	-20.9%

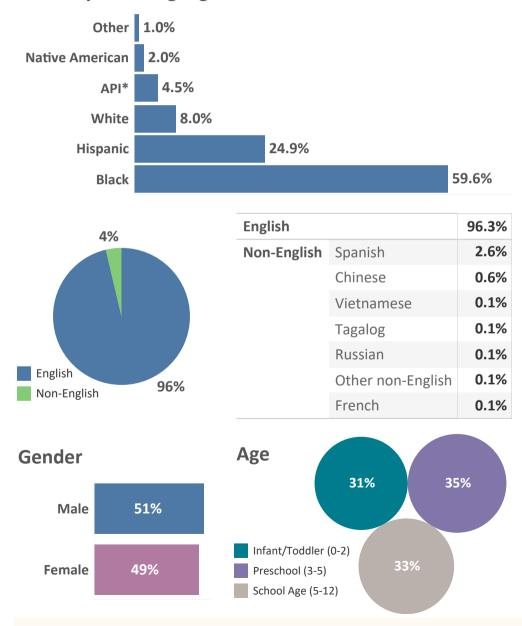
Child care subsidies are made available to eligible families on a time-limited basis. These subsidies are vital to finding and maintaining employment, education, and training for families and providing an opportunity to support a child's development.

> 81% 15% 4% CalWORKs Stage 1 California Alternative Foster Care Child Care Payment Program (CAPP) Allowance Program (FCCCAP)





### **Ethnicity and Language**



Data in this report represent estimates of service delivery units and summary counts. Actual counts may vary from 0% to 5% from similarly published reports.

Definitions of terms appear on the last page \*Asian/Pacific Islander

Yes

1,033

Children May 2021

Full-Time

# Demographics by Program - Individuals

June 2021

Total Persons		Medi-	-Cal	CalFresh		CalWo	ORKs	General As	sistance	IHSS		APS		Child Welfare		Child Care	
		415,596	100.0%	131,549	100.0%	15,745	100.0%	5,307	100.0%	25,481	100.0%	1,486	100.0%	1,755	100.0%	1,033	100.0%
	Female	29,406	7.1%	15,391	11.7%	2	0.0%	256	4.8%	9,432	37.0%	748	50.3%	0	0.0%	168	16.3%
Seniors (65+) Child Care (5-12)	Male	20,403	4.9%	10,005	7.6%	3	0.0%	156	2.9%	4,231	16.6%	447	30.1%	0	0.0%	175	16.9%
	Undefined	2	0.0%	0	0.0%	0	0.0%	0	0.0%	0	0.0%	50	3.4%	0	0.0%	0	0.0%
	Female	134,063	32.3%	38,541	29.3%	2,355	15.0%	1,675	31.6%	5,920	23.2%	116	7.8%	244	13.9%	163	15.8%
Adults (18-64) Child Care (3-5)	Male	111,086	26.7%	26,655	20.3%	668	4.2%	3,220	60.7%	4,423	17.4%	119	8.0%	162	9.2%	197	19.1%
	Undefined	11	0.0%	7	0.0%	0	0.0%	0	0.0%	0	0.0%	6	0.4%	0	0.0%	0	0.0%
	Female	59,323	14.3%	20,211	15.4%	6,409	40.7%	0	0.0%	481	1.9%	0	0.0%	669	38.1%	175	16.9%
Children (0-17) Child Care (0-2)	Male	61,301	14.8%	20,739	15.8%	6,308	40.1%	0	0.0%	994	3.9%	0	0.0%	678	38.6%	155	15.0%
	Undefined	1	0.0%	0	0.0%	0	0.0%	0	0.0%	0	0.0%	0	0.0%	2	0.1%	0	0.0%
Ethnicity		415,596	100.0%	131,549	100.0%	15,745	100.0%	5,307	100.0%	25,481	100.0%	1,486	100.0%	1,755	100.0%	1,033	100.0%
API*		93,000	22.4%	22,691	17.2%	827	5.3%	398	7.5%	10,283	40.4%	161	10.8%	111	6.3%	47	4.5%
Black		61,861	14.9%	30,419	23.1%	6,579	41.8%	2,593	48.9%	7,242	28.4%	366	24.6%	751	42.8%	614	59.4%
Hispanic		127,567	30.7%	26,681	20.3%	4,571	29.0%	528	9.9%	2,499	9.8%	113	7.6%	605	34.5%	255	24.7%
Native American		934	0.2%	306	0.2%	30	0.2%	31	0.6%	66	0.3%	8	0.5%	13	0.7%	21	2.0%
White		132,059	31.8%	51,442	39.1%	3,738	23.7%	1,756	33.1%	3,161	12.4%	528	35.5%	248	14.1%	85	8.2%
Other		175	0.0%	10	0.0%	0	0.0%	1	0.0%	2,230	8.8%	310	20.9%	27	1.5%	11	1.1%
Language		415,596	100.0%	131,549	100.0%	15,745	100.0%	5,307	100.0%	25,481	100.0%	1,486	100.0%	1,755	100.0%	1,033	100.0%
English		271,439	65.3%	95,519	72.6%	12,694	80.6%	4,896	92.3%	13,891	54.5%	1,226	82.5%	1,539	87.7%	998	96.6%
Cambodian		531	0.1%	376	0.3%	15	0.1%	2	0.0%	253	1.0%	2	0.1%	0	0.0%	0	0.0%
Chinese		31,453	7.6%	11,367	8.6%	53	0.3%	119	2.2%	5,112	20.1%	33	2.2%	8	0.5%	6	0.6%
Farsi		1,663	0.4%	969	0.7%	132	0.8%	11	0.2%	929	3.6%	8	0.5%	2	0.1%	0	0.0%
Other		9,418	2.3%	3,104	2.4%	451	2.9%	92	1.7%	1,642	6.4%	142	9.6%	19	1.1%	3	0.3%
Other Asian		3,836	0.9%	1,111	0.8%	15	0.1%	28	0.5%	1,041	4.1%	21	1.4%	2	0.1%	1	0.1%
Spanish		88,615	21.3%	15,782	12.0%	2,346	14.9%	117	2.2%	1,582	6.2%	47	3.2%	184	10.5%	24	2.3%
Vietnamese		8,641	2.1%	3,321	2.5%	39	0.2%	42	0.8%	1,031	4.0%	7	0.5%	1	0.1%	1	0.1%

Data in this report represent estimates of service delivery units and summary counts. Actual counts may vary from 0% to 5% from similarly published reports.

Definitions of terms appear on the last page \*Asian/Pacific Islander

# Individuals by Program and City of Residence

	Medi-Cal		Medi-Cal		Medi-Cal		Medi-Cal		Medi-Cal		esh	CalW	ORKs	General A	ssistance	IH	SS	AI	<b>PS</b>	Child Welfare		Child Care	
Total Persons		415,596	100.0%	131,549	100.0%	15,745	100.0%	5,307	100.0%	25,481	100.0%	1,486	100.0%	1,755	100.0%	1,033	100.0%						
North County	Alameda	14,466	3.5%	4,614	3.5%	401	2.5%	114	2.1%	985	3.9%	79	5.3%	49	2.8%	15	1.5%						
	Albany	3,036	0.7%	629	0.5%	80	0.5%	11	0.2%	72	0.3%	13	0.9%	5	0.3%	1	0.1%						
	Berkeley	15,671	3.8%	6,779	5.2%	437	2.8%	304	5.7%	1,238	4.9%	143	9.6%	53	3.0%	20	1.9%						
	Emeryville	2,815	0.7%	1,130	0.9%	125	0.8%	53	1.0%	219	0.9%	13	0.9%	9	0.5%	7	0.7%						
	Oakland	157,110	37.8%	62,483	47.5%	8,692	55.2%	3,248	61.2%	11,064	43.4%	561	37.8%	655	37.3%	492	47.6%						
	Piedmont	578	0.1%	116	0.1%	0	0.0%	4	0.1%	35	0.1%	5	0.3%	0	0.0%	0	0.0%						
Tri-City	Fremont	36,104	8.7%	8,723	6.6%	768	4.9%	240	4.5%	2,504	9.8%	109	7.3%	89	5.1%	64	6.2%						
	Newark	9,777	2.4%	2,217	1.7%	194	1.2%	54	1.0%	636	2.5%	20	1.3%	31	1.8%	19	1.8%						
	Union City	16,998	4.1%	4,295	3.3%	420	2.7%	94	1.8%	1,258	4.9%	40	2.7%	36	2.1%	34	3.3%						
Central	Castro Valley	10,476	2.5%	2,393	1.8%	204	1.3%	59	1.1%	541	2.1%	42	2.8%	28	1.6%	20	1.9%						
County	Hayward	64,359	15.5%	16,772	12.7%	2,120	13.5%	595	11.2%	3,030	11.9%	185	12.4%	176	10.0%	183	17.7%						
	San Leandro	36,148	8.7%	10,930	8.3%	1,177	7.5%	237	4.5%	1,972	7.7%	104	7.0%	89	5.1%	67	6.5%						
	San Lorenzo	8,465	2.0%	2,243	1.7%	201	1.3%	58	1.1%	452	1.8%	32	2.2%	21	1.2%	19	1.8%						
Tri-Valley	Dublin	7,290	1.8%	1,761	1.3%	154	1.0%	28	0.5%	512	2.0%	15	1.0%	19	1.1%	28	2.7%						
	Livermore	13,303	3.2%	3,101	2.4%	370	2.3%	106	2.0%	477	1.9%	60	4.0%	27	1.5%	39	3.8%						
	Pleasanton	7,274	1.8%	1,525	1.2%	136	0.9%	27	0.5%	422	1.7%	48	3.2%	25	1.4%	5	0.5%						
Other	Other	11,726	2.8%	1,838	1.4%	266	1.7%	75	1.4%	64	0.3%	17	1.1%	443	25.2%								
Other	Other															20	1.9%						

Data in this report represent estimates of service delivery units and summary counts. Actual counts may vary from 0% to 5% from similarly published reports. These are individuals receiving aid from one or more county programs, listed by city of residence. This total does not include Adult & Aging nor add up to the total of all seven programs because individuals may be enrolled in several programs.

### CalWORKs

**Two Parent Families:** Families with children living in the home with two non-disabled, natural or adoptive parents.

**Non-Needy Caretaker Relative:** Families with children living in the home whose natural or adoptive parents are ineligible or excluded from receiving assistance.

**Temporary Assistance for Needy Families (TANF) Timed-Out:** Families with children living in the home whose parents are ineligible to receive assistance because an adult head-of-household or spouse of a head-of-household has received federal TANF assistance for a total of 48 cumulative months.

**Child-Only:** Families with children living in the home whose parents are ineligible to receive assistance.

**Total Clients in Welfare to Work:** All active CalWORKs adults who have been registered into the Welfare to Work (WTW) program. WTW is the mandatory employment and training program for CalWORKs adults. Clients must register for WTW unless exempted for a condition that prevents them from working. Not all registered WTW clients are actively engaged in the program, as they may be scheduled for activities that have not yet begun, between activities, or non-compliant prior to sanction.

**Subsidized Work and Community Experience:** Includes public or private sector employment under the close supervision of the activity provider that helps provide basic job skills and can help lead to eventual unsubsidized employment.

**Paying Jobs:** Includes unsubsidized and subsidized, public and private sector jobs and self-employment.

### CalFresh

**Non-Assistance CalFresh Individuals:** Client receives CalFresh assistance but does not receive a monthly cash grant under the California Work Opportunity and Responsibility to Kids (CalWORKs) program or other state-funded program.

All CalFresh Individuals: All clients receiving CalFresh.

**Non-Assistance CalFresh Caseloads:** Non-Assistance CalFresh recipients are those who get CalFresh each month, but do not receive a monthly cash grant under the California Work Opportunity and Responsibility to Kids (CalWORKs) program.

All CalFresh Caseloads: All cases receiving CalFresh.

### **Child Welfare**

**THP+FC:** Transitional Housing Program plus Foster Care, which provides supportive housing for older teens and non-minor dependents.

Non-Minor Dependents: Youth ages 18-20 in Extended Foster Care under AB12.

**SILP:** Supervised Independent Living Placement.

**Guardian Home:** Placement with court-appointed legal guardian.

Relative/NREFM: Relative/Non-Relative Extended Family Member.

Group Home: 24-Hour staffed residential and/or treatment facility for foster youth.

Foster Family Home: County licensed foster care home.

Foster Family Agency Home: Foster home certified by a Foster Family Agency.

STRTP: Short Term Residential Therapeutic Program.

### **Child Care**

**CalWORKs Stage One:** Supports a family's access to immediate and continuous child care as parents/caregivers participate in their welfare-to-work activities.

**California Alternative Payment Program (CAPP):** Provides child care to low to moderate income families. Families must be working, enrolled in training towards a vocational goal, physically or mentally incapacitated, or seeking employment.

**Foster Care Child Care Allowance Program (FCCCAP):** Provides a time limited "bridge" to longer term child care solutions used at the time of placement to stabilize children in the best possible setting.

**Single Parent**: Sole parent/caretaker who lives with and is legally/financially responsible for the child.

**Licensed Family Child Care (FCC):** A business which provides child care in an individual's private home. FCCs vary widely and can care for a few children to a large family child care home that cares for up to 14 children.

**Center-Based Program:** (also known as "Child Care Center" or "Day Care Center") Any child care facility of any capacity, other than a family child care home as defined in Education Code - Section 102352f.(1).

License-Exempt: Child care providers who can operate legally without a license.