ALAMEDA COUNTY

Social Services Agency


January 2022 MONTHLY REPORT



Our Mission

To promote the economic and social well-being of individuals, families, neighborhoods and communities.

Our agency serves one in four Alameda County residents, totaling approximately 470,000 people. We work collectively and in partnership with over 150 organizations to serve the needs of the community.

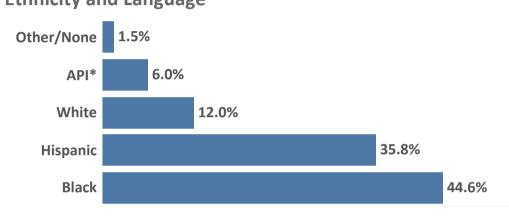


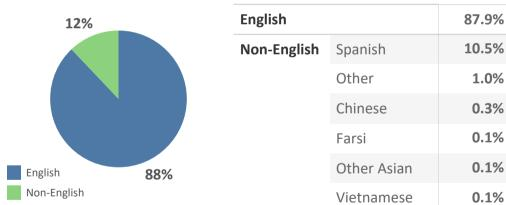


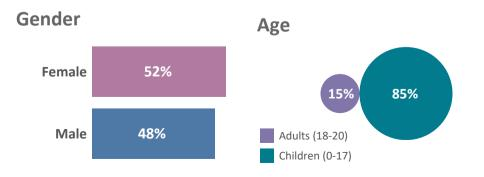
Data in this report represent estimates of service delivery units and summary counts. All the service delivery units speak to efforts made in December 2021 unless otherwise specified. Actual counts may vary from 0% to 5% from similarly published reports.







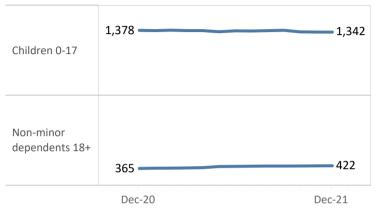




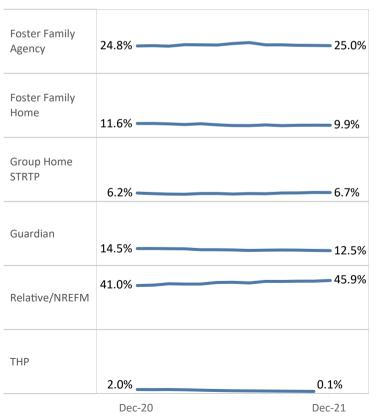
Data in this report represent estimates of service delivery units and summary counts. Actual counts may vary from 0% to 5% from similarly published reports.

Child Welfare (CW) provides services to improve the lives of children and families in Alameda County by serving children and youth who have experienced, or are at risk of experiencing, abuse or neglect.

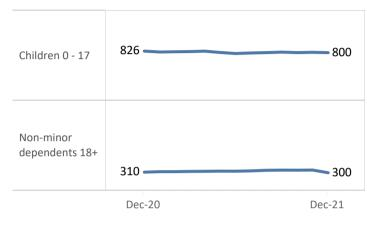
Child Welfare Children and Non-Minor Dependent Youth in Cases



Child Welfare Children 0 - 17 in Placement by Placement Type



Child Welfare Children and Non-Minor Dependents in Out-Of-Home Placements



AB 12: Child Welfare Non-Minor Dependent Youth 18+ in Placement by Placement Type

Foster Family Agency	3.9%	3.7%
Foster Family Home	1.3%	1.7%
Group Home STRTP	1.9%	2.3%
Guardian	6.1%	5.7%
Relative/NREFM	4.2%	4.7%
SILP	34.6%	
THP	47.9%	41.7%
	Dec-20	Dec-21

Definitions of terms appear on the last page *Asian/Pacific Islander

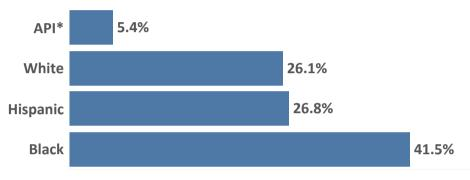
Page 1

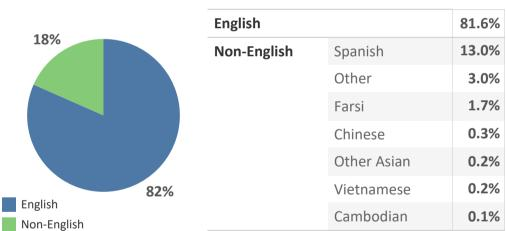


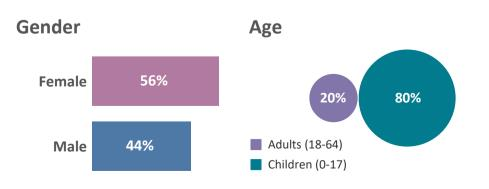
employment assistance and employment support services to eligible adults with children. Welfare to Work (WTW) is the mandatory employment and training program for CalWORKs adults. Clients must register for WTW unless exempted for a condition that prevents them from working.

The California Work Opportunity and Responsibility to Kids (CalWORKs) Program provides time-limited cash aid,

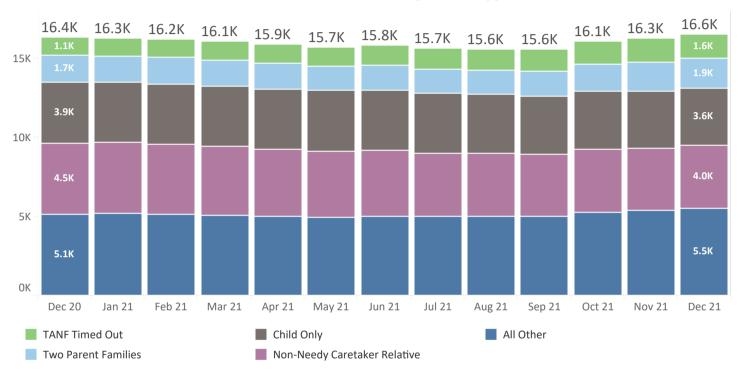
Ethnicity and Language



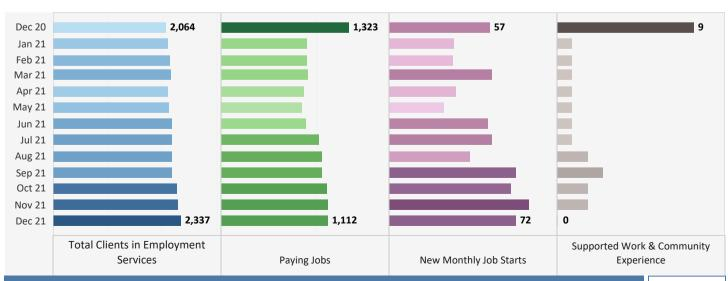




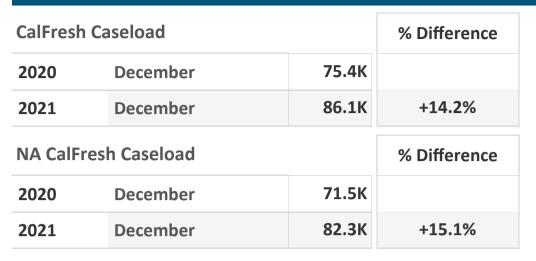
CalWORKs Individuals by Case Type



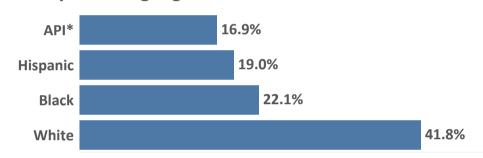
Welfare to Work Individuals

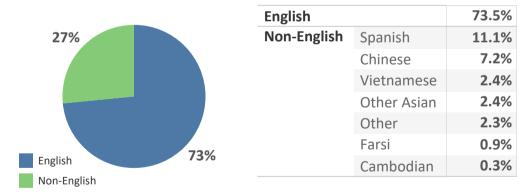


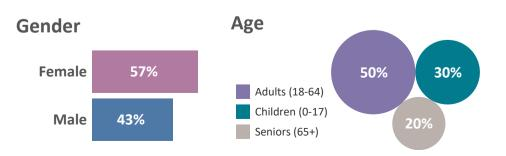
Definitions of terms appear on the last page *Asian/Pacific Islander



Ethnicity and Language

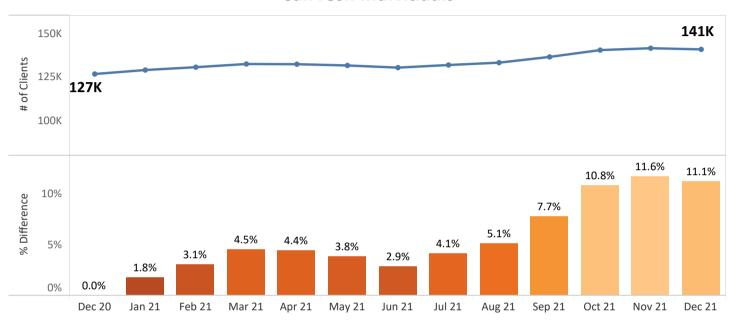




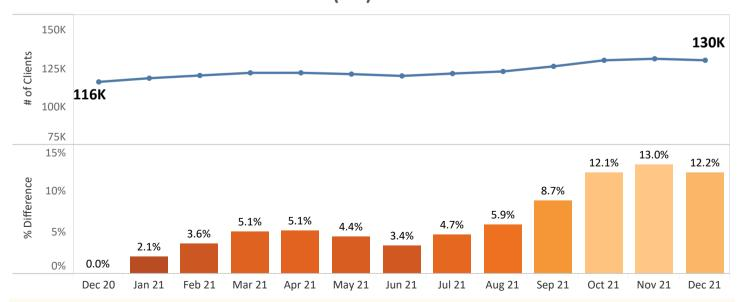


CalFresh (formerly known as Food Stamps) is California's version of the federal Supplemental Nutrition Assistance Program (SNAP). The CalFresh program helps to improve the health and well-being of qualified households and individuals by providing them a means to meet their nutritional needs.

CalFresh Individuals



Non-Assistance (NA) CalFresh Individuals



% change/difference is calculated relative to the first month in the observed year.

Data in this report represent estimates of service delivery units and summary counts. Actual counts may vary from 0% to 5% from similarly published reports.


Non-English

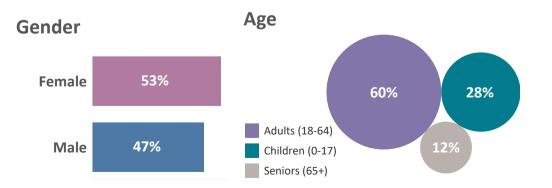


Medi-Cal is a public health insurance program which provides needed health care services for low-income individuals including families with children, seniors, persons with disabilities, foster care, pregnant women, and low income people with specific diseases such as tuberculosis, breast cancer, or HIV/AIDS. Medi-Cal is financed equally by the state and federal government

Medi-Cal Individuals



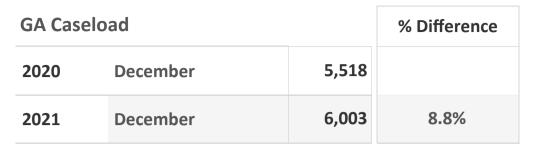




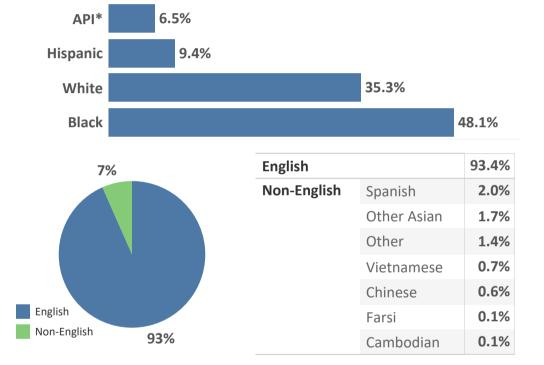
Data in this report represent estimates of service delivery units and summary counts. Actual counts may vary from 0% to 5% from similarly published reports. Reported numbers and percents shown here correspond to Medi-Cal clients enrolled by SSA.

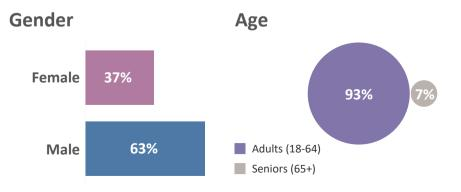
Definitions of terms appear on the last page *Asian/Pacific Islander

% change/difference is calculated relative to the first month in the observed year.



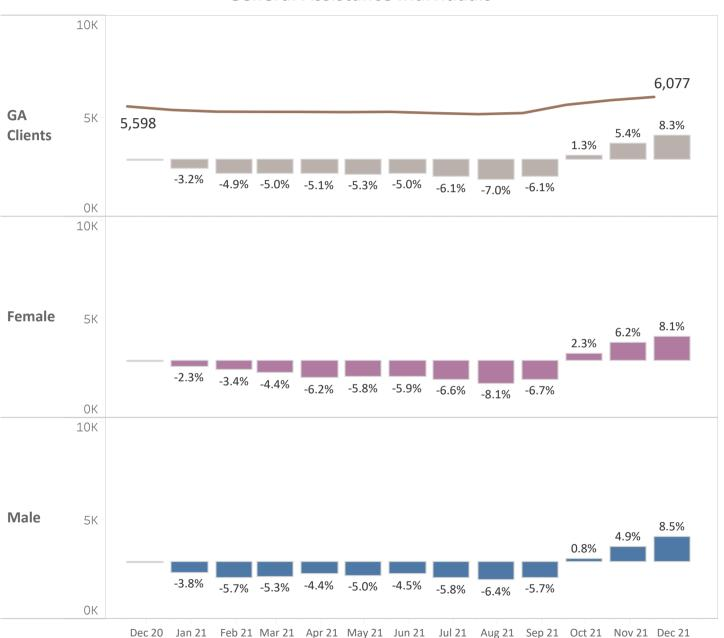
Ethnicity and Language





General Assistance (GA) provides cash aid to indigent adults and emancipated minors who are legal residents of Alameda County and who have no other means of support.

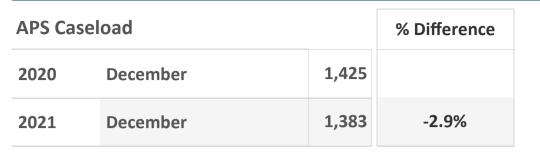
General Assistance Individuals



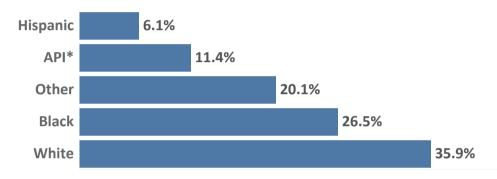
% change/difference is calculated relative to the first month in the observed year.

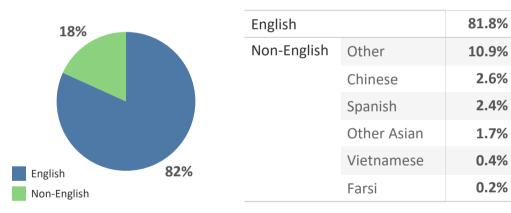
Definitions of terms appear on the last page *Asian/Pacific Islander

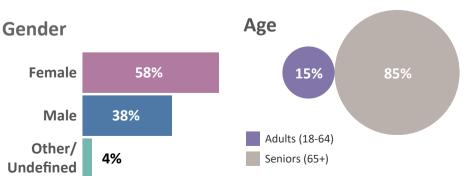
Data in this report represent estimates of service delivery units and summary counts. Actual counts may vary from 0% to 5% from similarly published reports.



Ethnicity and Language







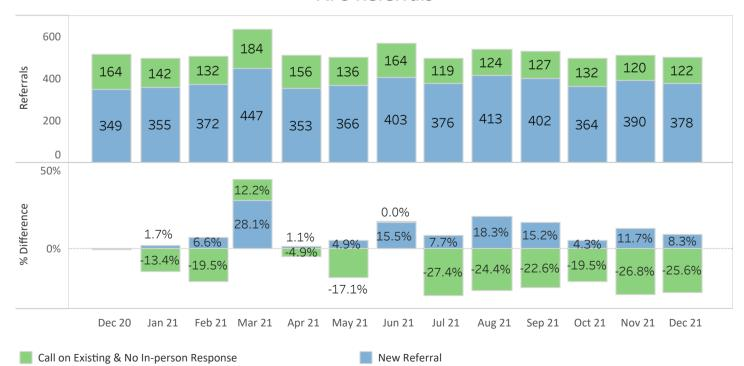
Data in this report represent estimates of service delivery units and summary counts. Actual counts may vary from 0% to 5% from similarly published reports.

Alameda County Division of Adult Protection (DAP) consists of Adult Protective Services (APS), Office of the Public Guardian-Conservator (PG/PC), and the Public Administrator's Office (PA). Together these programs provide a continuum of services that form a safety net for vulnerable adults.

APS Caseload



APS Referrals



% change/difference is calculated relative to the first month in the observed year.

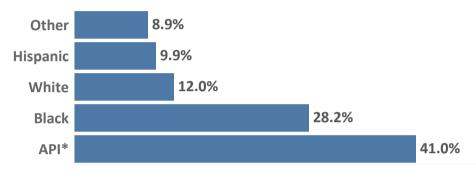
Definitions of terms appear on the last page *Asian/Pacific Islander

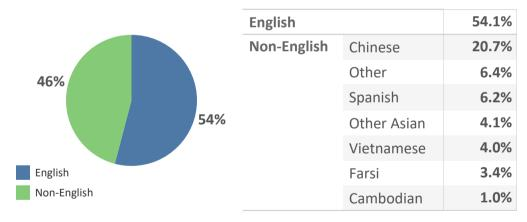
Page 6

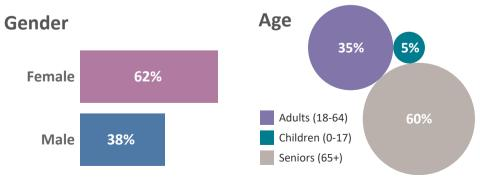
In-Home Supportive Services

IHSS Caselo	% Difference		
2020	December	25.3K	
2021	December	26.1K	3.3%

Ethnicity and Language



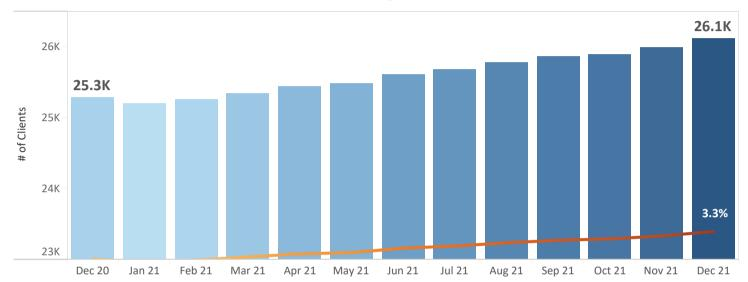




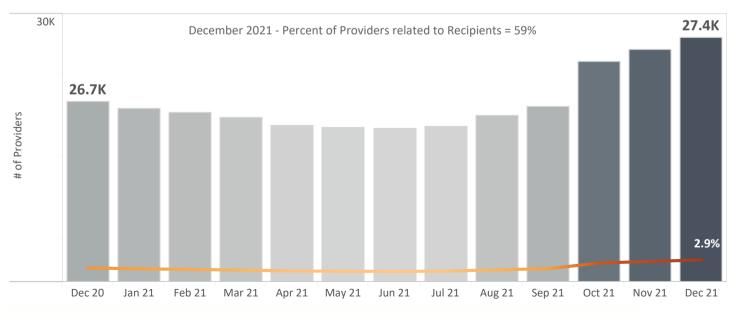
Data in this report represent estimates of service delivery units and summary counts. Actual counts may vary from 0% to 5% from similarly published reports.

IHSS provides in-home care for the elderly and persons with disabilities to support them in their own homes and communities, rather than placing them in more restrictive and expensive institutional care settings.

IHSS Recipients



IHSS Providers

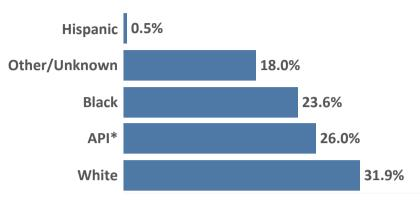


% change/difference is calculated relative to the first month in the observed year.

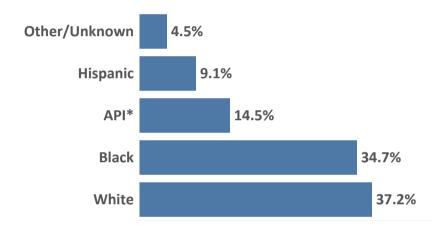
Definitions of terms appear on the last page *Asian/Pacific Islander

Page 7

Ethnicity - Congregate Meals




Ethnicity - Home Delivered Meals



Gender - Congregate Meals



Gender - Home Delivered Meals




The Alameda County Area Agency on Aging (AAA) prevents isolation, premature institutionalization, abuse, and negative health outcomes for seniors. In partnership with County-based adult services programs and a wide network of community-based organizations, the AAA provides a continuum of care that is both responsive to seniors' needs and flexible in design.

Access to Nutritious Food

Congregate and home delivered meals are provided to Alameda County seniors who cannot prepare or obtain nutritionally adequate meals for themselves. These meals assist clients in maintaining a nutritious diet.

Total Individuals Served: 15,563



Total Meals Served: 80,961





Child care subsidies are made available to eligible families on a time-limited basis. These subsidies are vital to finding and maintaining employment, education, and training for families and providing an opportunity to support a child's development.

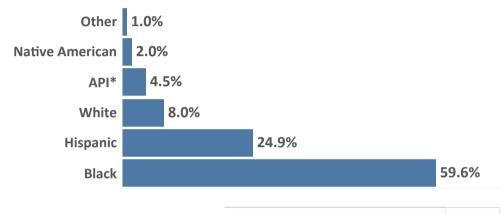
1,068
Children November 2021

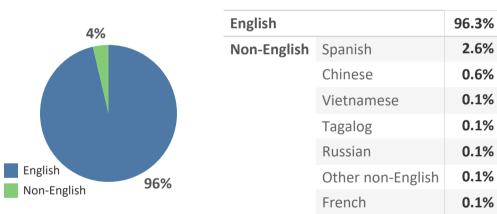
83%
CalWORKs Stage 1

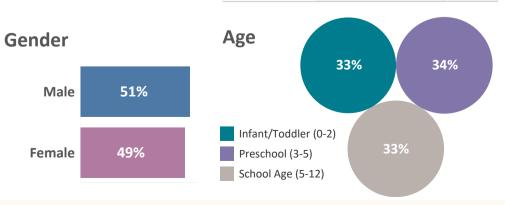
13%
California Alternative
Payment Program (CAPP)

4%
Foster Care Child Care
Allowance Program (FCCCAP)

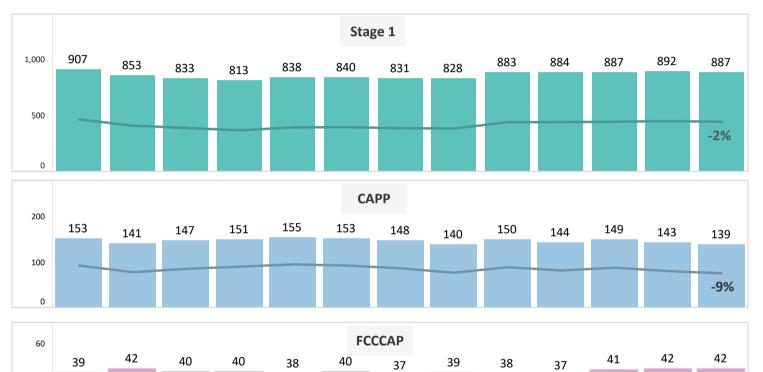
Ethnicity and Language







Child Care Individuals

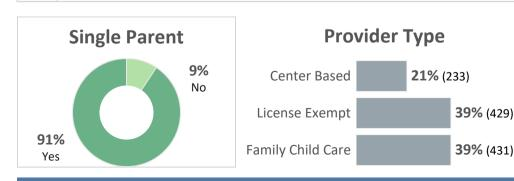


May 21

Apr 21

Jun 21

Jul 21



Mar 21



Jan 21

Feb 21

30

Dec 20

8%

Demographics by Program - Individuals

		Medi	i-Cal	CalFr	esh	CalW	ORKs	General Assistance		IHSS		APS		Child Welfare		Child Care	
Total Persons		435,338 100.0% 140,733 100.0% 16,572 100.0		100.0%	6,077	100.0%	26,126	100.0%	1,383	100.0%	1,764	100.0%	1,068	100.0%			
	Female	30,934	7.1%	17,014	12.1%	2	0.0%	256	4.2%	9,499	36.4%	706	51.0%	0	0.0%	172	16.1%
Seniors (65+) Child Care (5-12)	Male	21,773	5.0%	11,178	7.9%	6	0.0%	149	2.5%	4,341	16.6%	419	30.3%	0	0.0%	187	17.5%
,	Undefined	5	0.0%	2	0.0%	0	0.0%	0	0.0%	0	0.0%	53	3.8%	0	0.0%	0	0.0%
	Female	141,144	32.4%	41,901	29.8%	2,622	15.8%	1,965	32.3%	6,128	23.5%	94	6.8%	256	14.5%	175	16.4%
Adults (18-64) Child Care (3-5)	Male	117,965	27.1%	28,999	20.6%	719	4.3%	3,707	61.0%	4,543	17.4%	106	7.7%	166	9.4%	186	17.4%
	Undefined	13	0.0%	5	0.0%	0	0.0%	0	0.0%	0	0.0%	5	0.4%	0	0.0%	0	0.0%
	Female	60,616	13.9%	20,623	14.7%	6,666	40.2%	0	0.0%	519	2.0%	0	0.0%	664	37.6%	176	16.5%
Children (0-17) Child Care (0-2)	Male	62,886	14.4%	21,010	14.9%	6,556	39.6%	0	0.0%	1,096	4.2%	0	0.0%	676	38.3%	172	16.1%
	Undefined	2	0.0%	1	0.0%	1	0.0%	0	0.0%	0	0.0%	0	0.0%	2	0.1%	0	0.0%
Ethnicity	Ethnicity		100.0%	140,733	100.0%	16,572	100.0%	6,077	100.0%	26,126	100.0%	1,383	100.0%	1,764	100.0%	1,068	100.0%
API*		94,229	21.6%	23,814	16.9%	889	5.4%	398	6.5%	10,721	41.0%	158	11.4%	105	6.0%	56	5.2%
Black		62,463	14.3%	31,037	22.1%	6,879	41.5%	2,926	48.1%	7,358	28.2%	366	26.5%	781	44.3%	635	59.5%
Hispanic		132,365	30.4%	26,716	19.0%	4,441	26.8%	569	9.4%	2,578	9.9%	84	6.1%	627	35.5%	252	23.6%
Native American		951	0.2%	323	0.2%	40	0.2%	38	0.6%	68	0.3%	4	0.3%	14	0.8%	34	3.2%
White		145,172	33.3%	58,834	41.8%	4,323	26.1%	2,145	35.3%	3,148	12.0%	497	35.9%	211	12.0%	80	7.5%
Other		158	0.0%	9	0.0%	0	0.0%	1	0.0%	2,253	8.6%	274	19.8%	26	1.5%	11	1.0%
Language		435,338	100.0%	140,733	100.0%	16,572	100.0%	6,077	100.0%	26,126	100.0%	1,383	100.0%	1,764	100.0%	1,068	100.0%
English		285,332	65.5%	103,397	73.5%	13,523	81.6%	5,676	93.4%	14,135	54.1%	1,131	81.8%	1,551	87.9%	1,030	96.4%
Cambodian		530	0.1%	403	0.3%	13	0.1%	5	0.1%	258	1.0%	0	0.0%	0	0.0%	0	0.0%
Chinese		32,146	7.4%	12,355	8.8%	65	0.4%	105	1.7%	5,411	20.7%	36	2.6%	6	0.3%	4	0.4%
Farsi		1,988	0.5%	1,249	0.9%	287	1.7%	9	0.1%	896	3.4%	3	0.2%	2	0.1%	0	0.0%
Other		9,548	2.2%	3,177	2.3%	494	3.0%	83	1.4%	1,681	6.4%	151	10.9%	17	1.0%	15	1.4%
Other Asian		3,907	0.9%	1,190	0.8%	9	0.1%	31	0.5%	1,069	4.1%	23	1.7%	2	0.1%	0	0.0%
Spanish		93,240	21.4%	15,577	11.1%	2,152	13.0%	124	2.0%	1,621	6.2%	33	2.4%	185	10.5%	18	1.7%
Vietnamese		8,647	2.0%	3,385	2.4%	29	0.2%	44	0.7%	1,055	4.0%	6	0.4%	1	0.1%	1	0.1%

Individuals by Program and City of Residence

		Medi-Cal		CalFresh		CalWORKs		General Assistance		IHSS		APS		Child Welfare		Child Care	
Total Persons		435,338	100.0%	140,733	100.0%	16,572	100.0%	6,077	100.0%	26,126	100.0%	1,383	100.0%	1,764	100.0%	1,068	100.0%
North County	Alameda	15,244	3.5%	5,055	3.6%	490	3.0%	135	2.2%	1,035	4.0%	68	4.9%	40	2.3%	17	1.6%
	Albany	3,146	0.7%	663	0.5%	92	0.6%	12	0.2%	75	0.3%	11	0.8%	5	0.3%	4	0.4%
	Berkeley	16,681	3.8%	8,787	6.2%	451	2.7%	356	5.9%	1,244	4.8%	148	10.7%	38	2.2%	26	2.4%
	Emeryville	3,026	0.7%	1,168	0.8%	129	0.8%	65	1.1%	219	0.8%	12	0.9%	9	0.5%	16	1.5%
	Oakland	163,036	37.5%	64,317	45.7%	8,913	53.8%	3,701	60.9%	11,300	43.3%	543	39.3%	503	28.5%	518	48.5%
	Piedmont	621	0.1%	124	0.1%	1	0.0%	5	0.1%	32	0.1%	7	0.5%	1	0.1%	0	0.0%
Tri-City	Fremont	38,233	8.8%	9,709	6.9%	988	6.0%	265	4.4%	2,563	9.8%	82	5.9%	73	4.1%	56	5.2%
	Newark	10,231	2.4%	2,385	1.7%	221	1.3%	57	0.9%	658	2.5%	22	1.6%	24	1.4%	12	1.1%
	Union City	17,533	4.0%	4,586	3.3%	411	2.5%	89	1.5%	1,290	4.9%	52	3.8%	30	1.7%	41	3.8%
Central	Castro Valley	11,031	2.5%	2,698	1.9%	217	1.3%	72	1.2%	558	2.1%	46	3.3%	28	1.6%	13	1.2%
County	Hayward	67,435	15.5%	17,817	12.7%	2,207	13.3%	683	11.2%	3,095	11.8%	162	11.7%	166	9.4%	180	16.9%
	San Leandro	38,148	8.8%	11,888	8.4%	1,200	7.2%	289	4.8%	2,067	7.9%	102	7.4%	94	5.3%	73	6.8%
	San Lorenzo	8,805	2.0%	2,407	1.7%	175	1.1%	74	1.2%	467	1.8%	28	2.0%	25	1.4%	15	1.4%
Tri-Valley	Dublin	7,807	1.8%	1,956	1.4%	160	1.0%	33	0.5%	548	2.1%	19	1.4%	20	1.1%	26	2.4%
	Livermore	13,941	3.2%	3,265	2.3%	408	2.5%	115	1.9%	502	1.9%	37	2.7%	33	1.9%	48	4.5%
	Pleasanton	7,785	1.8%	1,706	1.2%	170	1.0%	35	0.6%	423	1.6%	40	2.9%	20	1.1%	5	0.5%
Other	Other	12,635	2.9%	2,202	1.6%	339	2.0%	91	1.5%	50	0.2%	4	0.3%	655	37.1%	18	1.7%

Definition of Terms

CalWORKs

Two Parent Families: Families with children living in the home with two non-disabled, natural or adoptive parents.

Non-Needy Caretaker Relative: Families with children living in the home whose natural or adoptive parents are ineligible or excluded from receiving assistance.

Temporary Assistance for Needy Families (TANF) Timed-Out: Families with children living in the home whose parents are ineligible to receive assistance because an adult head-of-household or spouse of a head-of-household has received federal TANF assistance for a total of 48 cumulative months.

Child-Only: Families with children living in the home whose parents are ineligible to receive assistance.

Total Clients in Welfare to Work: All active CalWORKs adults who have been registered into the Welfare to Work (WTW) program. WTW is the mandatory employment and training program for CalWORKs adults. Clients must register for WTW unless exempted for a condition that prevents them from working. Not all registered WTW clients are actively engaged in the program, as they may be scheduled for activities that have not yet begun, between activities, or non-compliant prior to sanction.

Subsidized Work and Community Experience: Includes public or private sector employment under the close supervision of the activity provider that helps provide basic job skills and can help lead to eventual unsubsidized employment.

Paying Jobs: Includes unsubsidized and subsidized, public and private sector jobs and self-employment.

CalFresh

Non-Assistance CalFresh Individuals: Client receives CalFresh assistance but does not receive a monthly cash grant under the California Work Opportunity and Responsibility to Kids (CalWORKs) program or other state-funded program.

All CalFresh Individuals: All clients receiving CalFresh.

Non-Assistance CalFresh Caseloads: Non-Assistance CalFresh recipients are those who get CalFresh each month, but do not receive a monthly cash grant under the California Work Opportunity and Responsibility to Kids (CalWORKs) program.

All CalFresh Caseloads: All cases receiving CalFresh.

Child Welfare

THP+FC: Transitional Housing Program plus Foster Care, which provides supportive housing for older teens and non-minor dependents.

Non-Minor Dependents: Youth ages 18-20 in Extended Foster Care under AB12.

SILP: Supervised Independent Living Placement.

Guardian Home: Placement with court-appointed legal guardian.

Relative/NREFM: Relative/Non-Relative Extended Family Member.

Group Home: 24-Hour staffed residential and/or treatment facility for foster youth.

Foster Family Home: County licensed foster care home.

Foster Family Agency Home: Foster home certified by a Foster Family Agency.

STRTP: Short Term Residential Therapeutic Program.

Child Care

CalWORKs Stage One: Supports a family's access to immediate and continuous child care as parents/caregivers participate in their welfare-to-work activities.

California Alternative Payment Program (CAPP): Provides child care to low to moderate income families. Families must be working, enrolled in training towards a vocational goal, physically or mentally incapacitated, or seeking employment.

Foster Care Child Care Allowance Program (FCCCAP): Provides a time limited "bridge" to longer term child care solutions. The program is used at the time of placement to stabilize children in the best possible setting.

Single Parent: Sole parent/caretaker who lives with and is legally/financially responsible for the child.

Licensed Family Child Care (FCC): A business which provides child care in an individual's private home. FCCs vary widely from a home that can care for a few children up to a large family child care home that cares for up to 14 children.

Center-Based Program (also known as "Child Care Center" or "Day Care Center"): Any child care facility of any capacity, other than a family child care home as defined in Education Code Section 102352f.(1).

License-Exempt: Child care providers who can operate legally without a license.