ALAMEDA COUNTY

Social Services Agency

August 2022 MONTHLY REPORT



Our Mission

To promote the economic and social well-being of individuals, families, neighborhoods and communities.

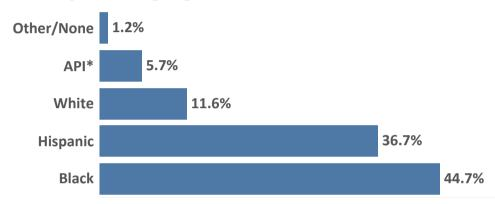
Our agency serves one in four Alameda County residents, totaling approximately 488,000 people. We work collectively and in partnership with over 150 organizations to serve the needs of the community.

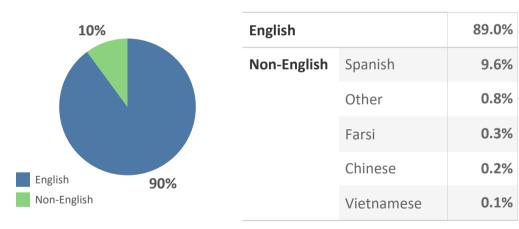


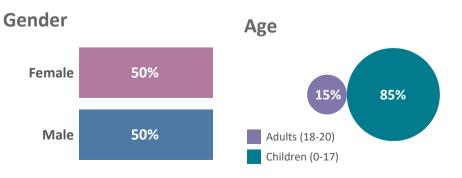


Data in this report represent estimates of service delivery units and summary counts. All the service delivery units speak to efforts made in July 2022 unless otherwise specified. Actual counts may vary from 0% to 5% from similarly published reports.



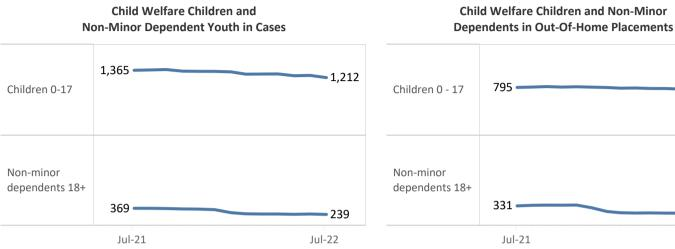




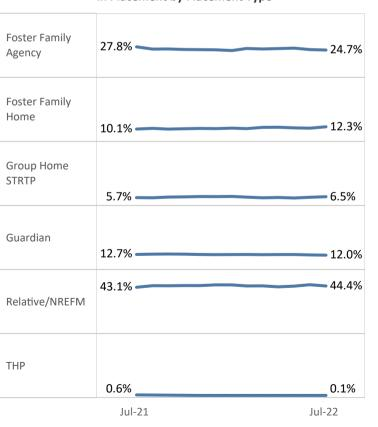


Data in this report represent estimates of service delivery units and summary counts. Actual counts may vary from 0% to 5% from similarly published reports.

Child Welfare (CW) provides services to improve the lives of children and families in Alameda County by serving children and youth who have experienced, or are at risk of experiencing, abuse or neglect.



Child Welfare Children 0 - 17 in Placement by Placement Type



AB 12: Child Welfare Non-Minor Dependent

Youth	18+ in Placement by P	lacement Type
Foster Family Agency	3.9%	6.2%
Foster Family Home	1.2%	1.4%
Group Home STRTP	2.7%	2.4%
Guardian	4.8%	7.1%
Relative/NREFM	3.9%	6.2%
SILP	38.7%	31.8%
THP	44.7%	45.0%
	Jul-21	Jul-22

Definitions of terms appear on the last page *Asian/Pacific Islander

Page 1

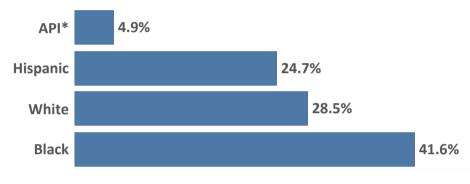
-211

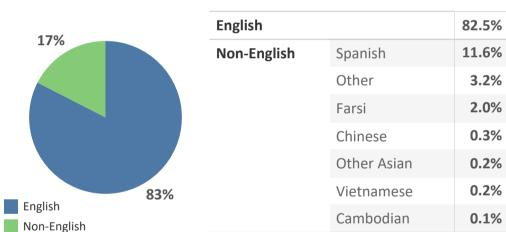
Jul-22

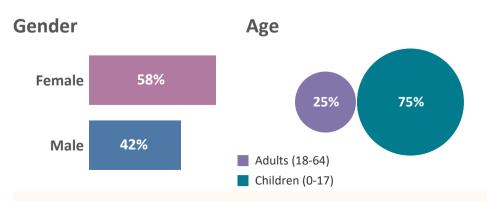


mandatory employment and training program for CalWORKs adults. Clients must register for WTW unless exempted for a condition that prevents them from working.

Ethnicity and Language



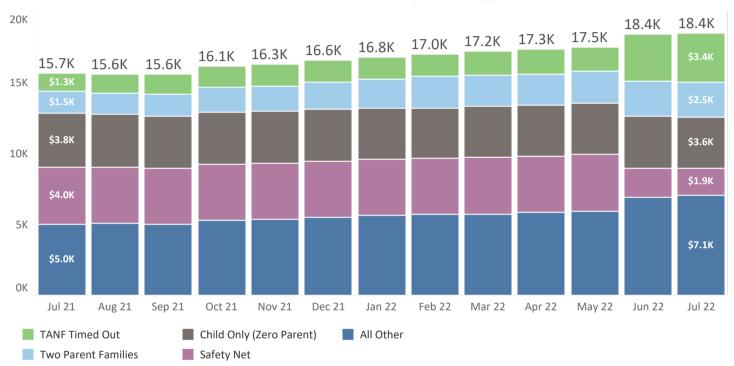




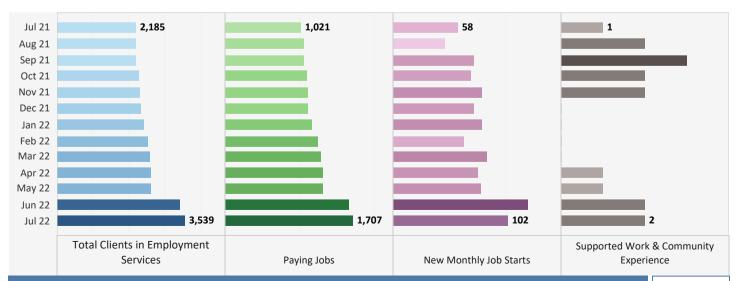
CalWORKs Individuals by Case Type

employment assistance and employment support services to eligible adults with children. Welfare to Work (WTW) is the

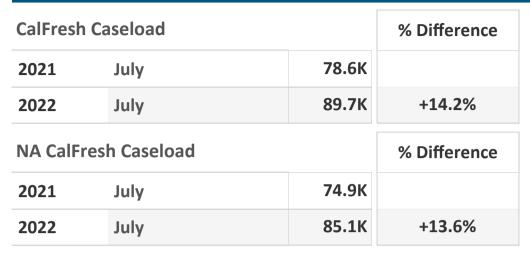
The California Work Opportunity and Responsibility to Kids (CalWORKs) Program provides time-limited cash aid,

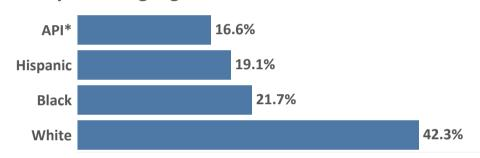


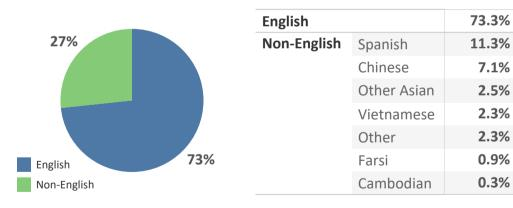
Welfare to Work Individuals

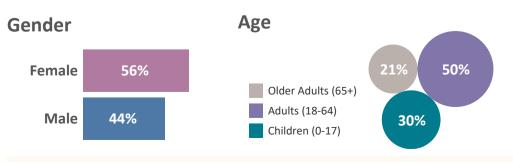


Definitions of terms appear on the last page *Asian/Pacific Islander



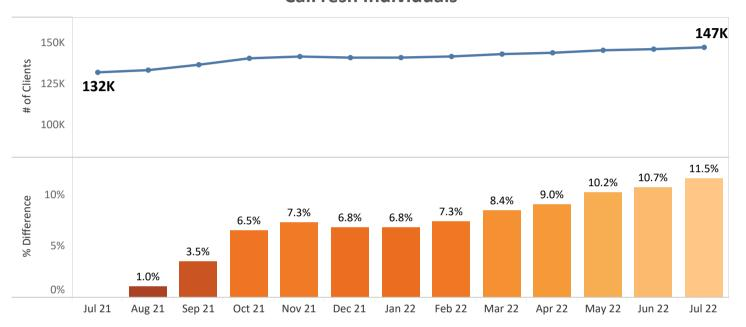




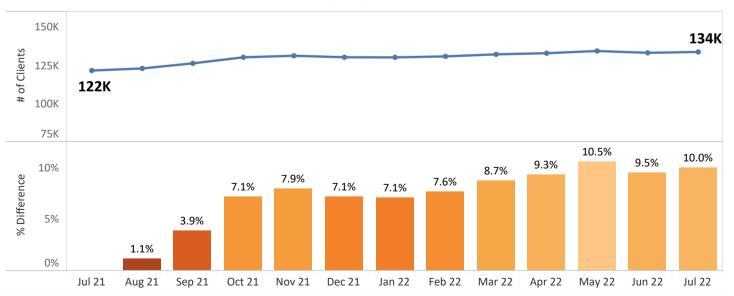


CalFresh (formerly known as Food Stamps) is California's version of the federal Supplemental Nutrition Assistance Program (SNAP). The CalFresh program helps to improve the health and well-being of qualified households and individuals by providing them a means to meet their nutritional needs.

CalFresh Individuals

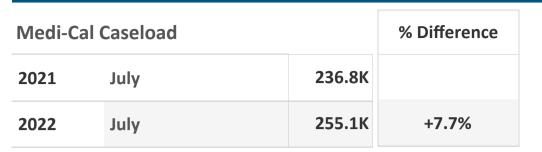


Non-Assistance (NA) CalFresh Individuals



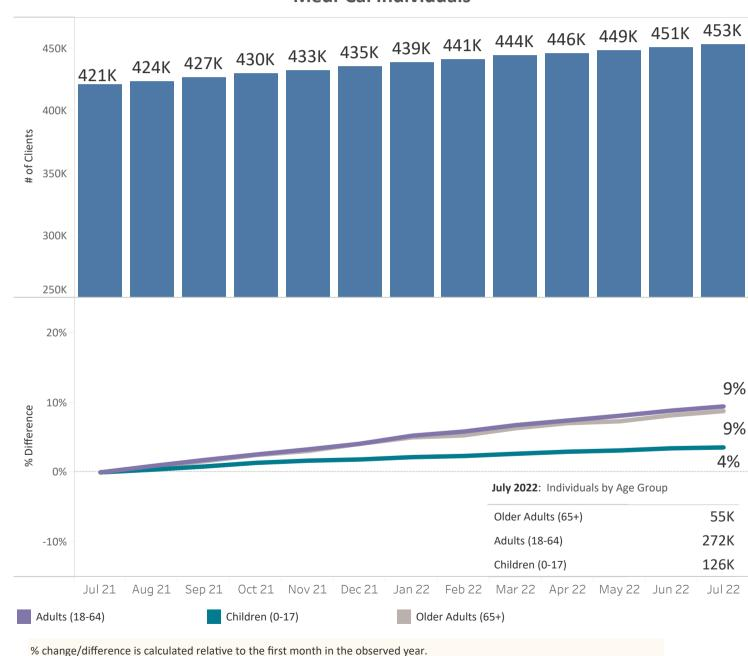
% change/difference is calculated relative to the first month in the observed year.

Data in this report represent estimates of service delivery units and summary counts. Actual counts may vary from 0% to 5% from similarly published reports.

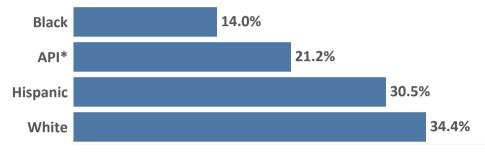



Medi-Cal is a public health insurance program which provides needed health care services for low-income individuals including families with children, older adults, persons with disabilities, foster care, pregnant women, and low income people with specific diseases such as tuberculosis, breast cancer, or HIV/AIDS. Medi-Cal is financed equally by the state and federal government

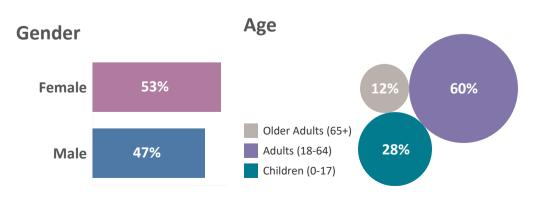
Medi-Cal Individuals



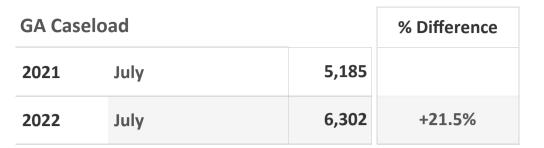


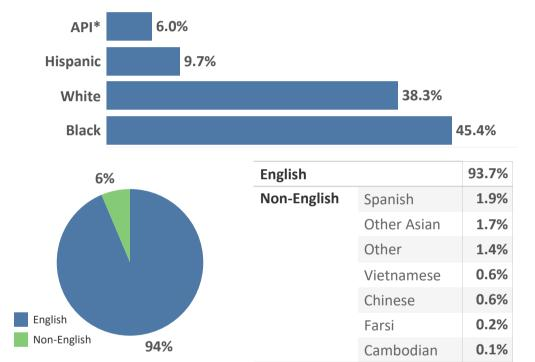


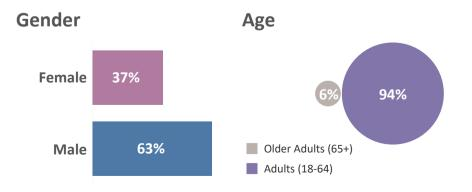




Data in this report represent estimates of service delivery units and summary counts. Actual counts may vary from 0% to 5% from similarly published reports. Reported numbers and percents shown here correspond to Medi-Cal clients enrolled by SSA.

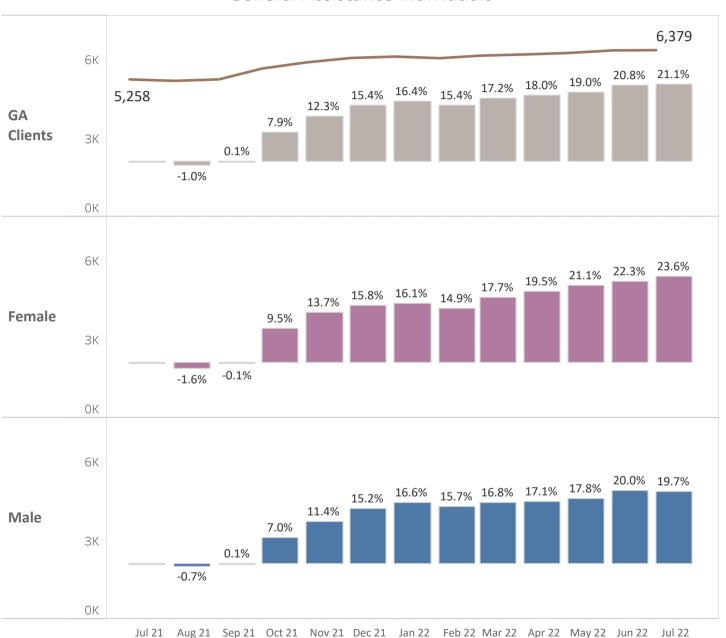






General Assistance (GA) provides cash aid to indigent adults and emancipated minors who are legal residents of Alameda County and who have no other means of support.

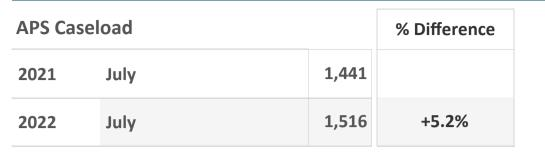
General Assistance Individuals

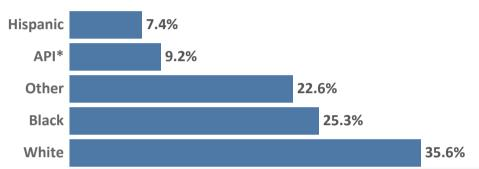


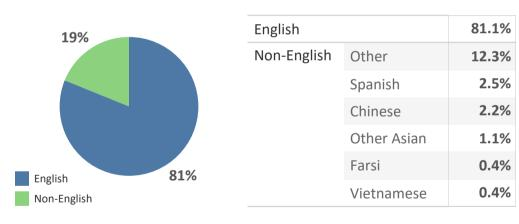
% change/difference is calculated relative to the first month in the observed year.

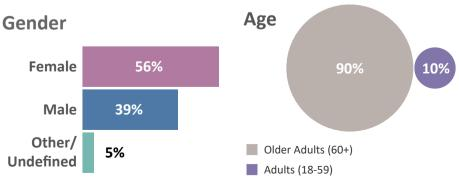
Definitions of terms appear on the last page *Asian/Pacific Islander

Data in this report represent estimates of service delivery units and summary counts. Actual counts may vary from 0% to 5% from similarly published reports.





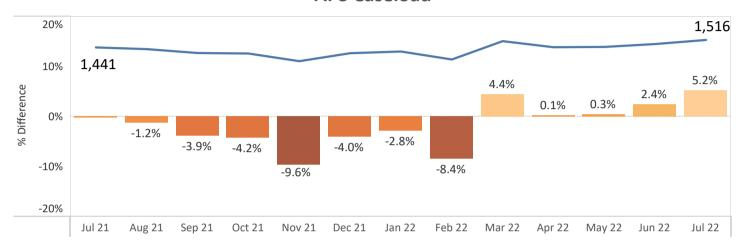




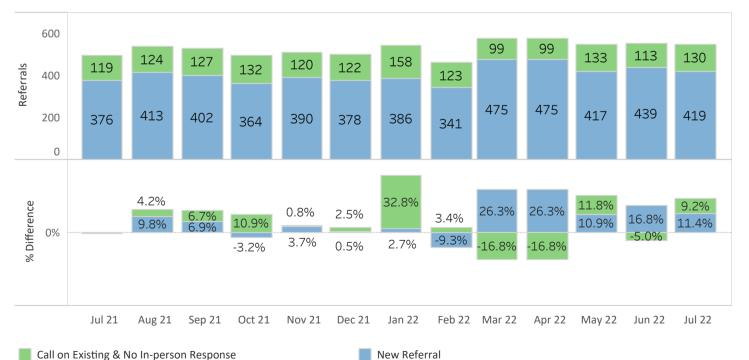
Data in this report represent estimates of service delivery units and summary counts. Actual counts may vary from 0% to 5% from similarly published reports.

Alameda County Division of Adult Protection (DAP) consists of Adult Protective Services (APS), Office of the Public Guardian-Conservator (PG/PC), and the Public Administrator's Office (PA). Together these programs provide a continuum of services that form a safety net for vulnerable adults.

APS Caseload



APS Referrals



% change/difference is calculated relative to the first month in the observed year.

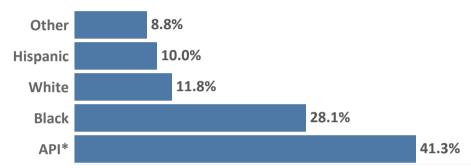
Definitions of terms appear on the last page

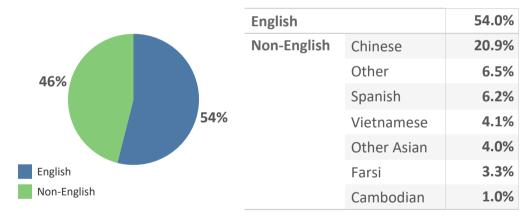
*Asian/Pacific Islander

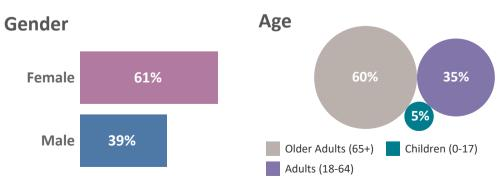
In-Home Supportive Services



Ethnicity and Language



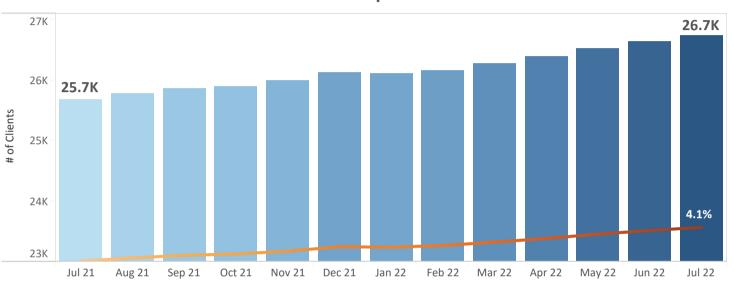




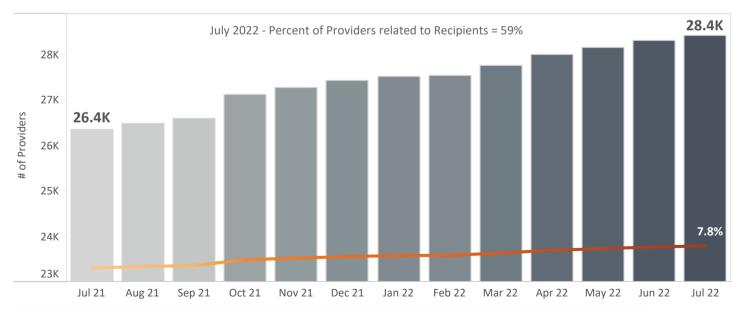
Data in this report represent estimates of service delivery units and summary counts. Actual counts may vary from 0% to 5% from similarly published reports.

IHSS provides in-home care for the elderly and persons with disabilities to support them in their own homes and communities, rather than placing them in more restrictive and expensive institutional care settings.

IHSS Recipients



IHSS Providers



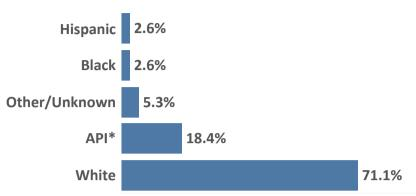
% change/difference is calculated relative to the first month in the observed year.

Definitions of terms appear on the last page

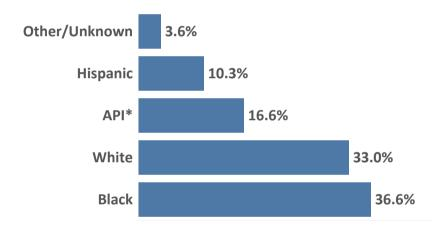
*Asian/Pacific Islander

Page 7


Ethnicity - Congregate Meals



Ethnicity - Home Delivered Meals



Gender - Congregate Meals



Gender - Home Delivered Meals




The Alameda County Area Agency on Aging (AAA) prevents isolation, premature institutionalization, abuse, and negative health outcomes for older adults. In partnership with County-based adult services programs and a wide network of community-based organizations, the AAA provides a continuum of care that is both responsive to older adults' needs and flexible in design.

Access to Nutritious Food

Congregate and home delivered meals are provided to Alameda County older adults who cannot prepare or obtain nutritionally adequate meals for themselves. These meals assist clients in maintaining a nutritious diet.

Total Individuals Served: 15,091



Total Meals Served: 75,887



Demographics by Program - Individuals

		Medi-Cal		CalFresh		CalWORKs		General Assistance		IHSS		APS**		Child Welfare	
Total Persons		453,102	100.0%	146,983	100.0%	18,444	100.0%	6,379	100.0%	26,730	100.0%	1,516	100.0%	1,451	100.0%
Older Adults (65+) Child Care (5-12)	Female	32,181	7.1%	18,197	12.4%	2	0.0%	243	3.8%	9,464	35.4%	776	51.2%	0	0.0%
	Male	22,899	5.1%	12,129	8.3%	9	0.0%	158	2.5%	4,386	16.4%	523	34.5%	0	0.0%
	Undefined	6	0.0%	3	0.0%	0	0.0%	0	0.0%	0	0.0%	68	4.5%	0	0.0%
	Female	147,772	32.6%	42,931	29.2%	3,680	20.0%	2,128	33.4%	6,375	23.8%	70	4.6%	137	9.4%
Adults (18-64) Child Care (3-5)	Male	124,639	27.5%	30,048	20.4%	878	4.8%	3,850	60.4%	4,747	17.8%	70	4.6%	102	7.0%
	Undefined	14	0.0%	7	0.0%	0	0.0%	0	0.0%	0	0.0%	9	0.6%	0	0.0%
Children (0.47)	Female	61,554	13.6%	21,536	14.7%	6,986	37.9%	0	0.0%	566	2.1%	0	0.0%	587	40.5%
Children (0-17) Child Care (0-2)	Male	64,034	14.1%	22,130	15.1%	6,888	37.3%	0	0.0%	1,192	4.5%	0	0.0%	623	42.9%
	Undefined	3	0.0%	2	0.0%	1	0.0%	0	0.0%	0	0.0%	0	0.0%	2	0.1%
Ethnicity		453,102	100.0%	146,983	100.0%	18,444	100.0%	6,379	100.0%	26,730	100.0%	1,516	100.0%	1,451	100.0%
API*		95,686	21.1%	24,453	16.6%	909	4.9%	383	6.0%	11,040	41.3%	140	9.2%	84	5.8%
Black		63,206	13.9%	31,877	21.7%	7,673	41.6%	2,895	45.4%	7,506	28.1%	383	25.3%	650	44.8%
Hispanic		137,699	30.4%	28,070	19.1%	4,560	24.7%	619	9.7%	2,664	10.0%	112	7.4%	536	36.9%
Native American		983	0.2%	358	0.2%	46	0.2%	36	0.6%	75	0.3%	12	0.8%	12	0.8%
White		155,377	34.3%	62,215	42.3%	5,256	28.5%	2,446	38.3%	3,163	11.8%	539	35.6%	158	10.9%
Other		151	0.0%	10	0.0%	0	0.0%	0	0.0%	2,282	8.5%	330	21.8%	11	0.8%
Language		453,102	100.0%	146,983	100.0%	18,444	100.0%	6,379	100.0%	26,730	100.0%	1,516	100.0%	1,451	100.0%
English		296,582	65.5%	107,804	73.3%	15,220	82.5%	5,974	93.7%	14,415	53.9%	1,230	81.1%	1,291	89.0%
Cambodian		533	0.1%	404	0.3%	10	0.1%	5	0.1%	266	1.0%	3	0.2%	0	0.0%
Chinese		32,909	7.3%	12,806	8.7%	73	0.4%	111	1.7%	5,582	20.9%	33	2.2%	3	0.2%
Farsi		2,144	0.5%	1,388	0.9%	371	2.0%	11	0.2%	876	3.3%	6	0.4%	5	0.3%
Other		9,916	2.2%	3,346	2.3%	590	3.2%	87	1.4%	1,761	6.6%	186	12.3%	11	0.8%
Other Asian		3,945	0.9%	1,270	0.9%	14	0.1%	32	0.5%	1,080	4.0%	14	0.9%	0	0.0%
Spanish		98,435	21.7%	16,616	11.3%	2,137	11.6%	119	1.9%	1,668	6.2%	38	2.5%	140	9.6%
Vietnamese		8,638	1.9%	3,349	2.3%	29	0.2%	40	0.6%	1,082	4.0%	6	0.4%	1	0.1%

Definitions of terms appear on the last page

^{*}Asian/Pacific Islande

^{**} as of January 2022, APS Age Groups are Adults (18-59) and Older Adults (60+)

		Medi-	-Cal	al CalFresh		CalWORKs		General Assistance		IHSS		APS		Child Welfare	
Total Persons		453,102	100.0%	146,983	100.0%	18,444	100.0%	6,379	100.0%	26,730	100.0%	1,516	100.0%	1,451	100.0%
North County	Alameda	15,762	3.5%	5,367	3.7%	599	3.2%	131	2.1%	1,059	4.0%	77	5.1%	42	2.9%
	Albany	3,276	0.7%	713	0.5%	80	0.4%	12	0.2%	77	0.3%	14	0.9%	6	0.4%
	Berkeley	17,289	3.8%	8,612	5.9%	511	2.8%	368	5.8%	1,262	4.7%	149	9.8%	38	2.6%
	Emeryville	3,173	0.7%	1,206	0.8%	149	0.8%	58	0.9%	246	0.9%	22	1.5%	6	0.4%
	Oakland	168,913	37.3%	66,064	44.9%	9,667	52.4%	3,792	59.4%	11,527	43.1%	565	37.3%	473	32.6%
	Piedmont	623	0.1%	123	0.1%	1	0.0%	5	0.1%	32	0.1%	6	0.4%	2	0.1%
Tri-City	Fremont	40,257	8.9%	10,484	7.1%	1,151	6.2%	346	5.4%	2,602	9.7%	91	6.0%	48	3.3%
	Newark	10,548	2.3%	2,557	1.7%	243	1.3%	69	1.1%	661	2.5%	30	2.0%	15	1.0%
	Union City	18,073	4.0%	4,865	3.3%	508	2.8%	98	1.5%	1,285	4.8%	50	3.3%	22	1.5%
Central	Castro Valley	11,350	2.5%	2,871	2.0%	243	1.3%	78	1.2%	570	2.1%	59	3.9%	27	1.9%
County	Hayward	70,503	15.6%	19,370	13.2%	2,564	13.9%	737	11.6%	3,139	11.7%	173	11.4%	125	8.6%
	San Leandro	40,107	8.9%	12,597	8.6%	1,406	7.6%	302	4.7%	2,165	8.1%	101	6.7%	75	5.2%
	San Lorenzo	9,216	2.0%	2,401	1.6%	211	1.1%	78	1.2%	471	1.8%	19	1.3%	26	1.8%
Tri-Valley	Dublin	8,275	1.8%	2,161	1.5%	187	1.0%	41	0.6%	581	2.2%	27	1.8%	19	1.3%
	Livermore	14,707	3.2%	3,579	2.4%	401	2.2%	149	2.3%	528	2.0%	56	3.7%	50	3.4%
	Pleasanton	8,163	1.8%	1,750	1.2%	161	0.9%	33	0.5%	448	1.7%	57	3.8%	16	1.1%
Other	Other	12,867	2.8%	2,263	1.5%	362	2.0%	82	1.3%	77	0.3%	20	1.3%	461	31.8%

These are individuals receiving aid from one or more county programs, listed by city of residence. This total does not include Adult & Aging nor add up to the total of all seven programs because individuals may be enrolled in several programs.

Cases by Program and City of Residence

		Medi	-Cal	CalFr	esh	CalWORKs		General Assistance		IHSS		APS		Child Welfare	
Total Cases		255,117	100.0%	89,741	100.0%	7,707	100.0%	6,302	100.0%	26,730	100.0%	1,516	100.0%	1,451	100.0%
North County	Alameda	9,069	3.6%	3,179	3.5%	235	3.0%	129	2.0%	1,059	4.0%	77	5.1%	42	2.9%
	Albany	1,800	0.7%	421	0.5%	28	0.4%	12	0.2%	77	0.3%	14	0.9%	6	0.4%
	Berkeley	12,483	4.9%	7,161	8.0%	219	2.8%	368	5.8%	1,262	4.7%	149	9.8%	38	2.6%
	Emeryville	2,098	0.8%	813	0.9%	57	0.7%	58	0.9%	246	0.9%	22	1.5%	6	0.4%
	Oakland	95,075	37.3%	40,465	45.1%	4,188	54.3%	3,772	59.9%	11,527	43.1%	565	37.3%	473	32.6%
	Piedmont	453	0.2%	96	0.1%	1	0.0%	5	0.1%	32	0.1%	6	0.4%	2	0.1%
Tri-City	Fremont	22,423	8.8%	5,970	6.7%	433	5.6%	332	5.3%	2,602	9.7%	91	6.0%	48	3.3%
	Newark	5,685	2.2%	1,522	1.7%	104	1.3%	66	1.0%	661	2.5%	30	2.0%	15	1.0%
	Union City	9,940	3.9%	2,776	3.1%	198	2.6%	95	1.5%	1,285	4.8%	50	3.3%	22	1.5%
Central County	Castro Valley	6,307	2.5%	1,689	1.9%	107	1.4%	75	1.2%	570	2.1%	59	3.9%	27	1.9%
	Hayward	36,902	14.5%	11,173	12.5%	1,014	13.2%	725	11.5%	3,139	11.7%	173	11.4%	125	8.6%
	San Leandro	21,272	8.3%	7,168	8.0%	593	7.7%	301	4.8%	2,165	8.1%	101	6.7%	75	5.2%
	San Lorenzo	4,917	1.9%	1,451	1.6%	93	1.2%	74	1.2%	471	1.8%	19	1.3%	26	1.8%
Tri-Valley	Dublin	4,618	1.8%	1,179	1.3%	62	0.8%	38	0.6%	581	2.2%	27	1.8%	19	1.3%
	Livermore	8,040	3.2%	2,046	2.3%	166	2.2%	139	2.2%	528	2.0%	56	3.7%	50	3.4%
	Pleasanton	4,772	1.9%	1,083	1.2%	64	0.8%	31	0.5%	448	1.7%	57	3.8%	16	1.1%
Other	Other	9,263	3.6%	1,549	1.7%	145	1.9%	82	1.3%	77	0.3%	20	1.3%	461	31.8%

Total cases in Medi-Cal, CalFresh, CalWORKs, and General Assistance programs represent the total number of families aided while total cases in IHSS, APS, Child Welfare, and Child Care represent total number of individuals aided as a case in these programs account for an individual.

Definition of Terms

CalWORKs

Two Parent Families: Families with children living in the home with two non-disabled, natural or adoptive parents.

Safety Net: Families with children living in the home whose natural or adoptive parents are ineligible or excluded from receiving assistance.

Temporary Assistance for Needy Families (TANF) Timed-Out: Families with children living in the home whose parents are ineligible to receive assistance because an adult head-of-household or spouse of a head-of-household has received federal TANF assistance for a total of 48 cumulative months.

Child-Only (Zero Parent): Families with children living in the home whose parents are ineligible to receive assistance.

Total Clients in Welfare to Work: All active CalWORKs adults who have been registered into the Welfare to Work (WTW) program. WTW is the mandatory employment and training program for CalWORKs adults. Clients must register for WTW unless exempted for a condition that prevents them from working. Not all registered WTW clients are actively engaged in the program, as they may be scheduled for activities that have not yet begun, between activities, or non-compliant prior to sanction.

Subsidized Work and Community Experience: Includes public or private sector employment under the close supervision of the activity provider that helps provide basic job skills and can help lead to eventual unsubsidized employment.

Paying Jobs: Includes unsubsidized and subsidized, public and private sector jobs and self-employment.

CalFresh

Non-Assistance CalFresh Individuals: Client receives CalFresh assistance but does not receive a monthly cash grant under the California Work Opportunity and Responsibility to Kids (CalWORKs) program or other state-funded program.

All CalFresh Individuals: All clients receiving CalFresh.

Non-Assistance CalFresh Caseloads: Non-Assistance CalFresh recipients are those who get CalFresh each month, but do not receive a monthly cash grant under the California Work Opportunity and Responsibility to Kids (CalWORKs) program.

All CalFresh Caseloads: All cases receiving CalFresh.

Child Welfare

Non-Minor Dependents: Youth ages 18-20 in Extended Foster Care under AB12.

SILP: Supervised Independent Living Placement.

Guardian Home: Placement with court-appointed legal guardian.

Relative/NREFM: Relative/Non-Relative Extended Family Member.

Group Home: 24-Hour staffed residential and/or treatment facility for foster youth.

Foster Family Home: County licensed foster care home.

Foster Family Agency Home: Foster home certified by a Foster Family Agency.

STRTP: Short Term Residential Therapeutic Program.

THP+FC: Transitional Housing Program plus Foster Care, which provides supportive housing for older teens and non-minor dependents.

Child Care

CalWORKs Stage One: Supports a family's access to immediate and continuous child care as parents/caregivers participate in their welfare-to-work activities.

California Alternative Payment Program (CAPP): Provides child care to low to moderate income families. Families must be working, enrolled in training towards a vocational goal, physically or mentally incapacitated, or seeking employment.

Foster Care Child Care Allowance Program (FCCCAP): Provides a time limited "bridge" to longer term child care solutions. The program is used at the time of placement to stabilize children in the best possible setting.

Single Parent: Sole parent/caretaker who lives with and is legally/financially responsible for the child.

Licensed Family Child Care (FCC): A business which provides child care in an individual's private home. FCCs vary widely from a home that can care for a few children up to a large family child care home that cares for up to 14 children.

Center-Based Program (also known as "Child Care Center" or "Day Care Center"): Any child care facility of any capacity, other than a family child care home as defined in Education Code Section 102352f.(1).

License-Exempt: Child care providers who can operate legally without a license.