ALAMEDA COUNTY

Social Services Agency





Our Mission

To promote the economic and social well-being of individuals, families, neighborhoods and communities.

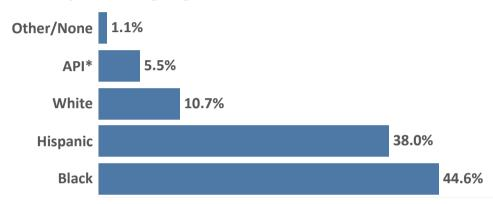
Our agency serves one in four Alameda County residents, totaling approximately 504,000 people. We work collectively and in partnership with over 150 organizations to serve the needs of the community.

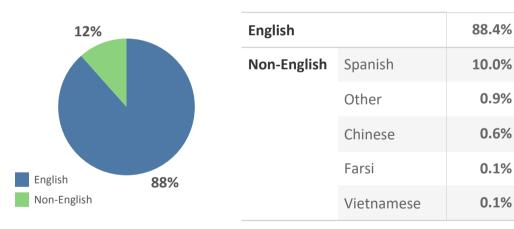


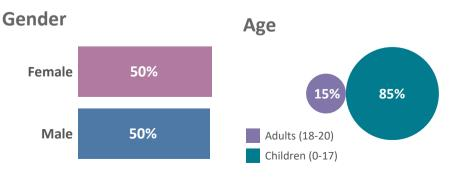


Data in this report represent estimates of service delivery units and summary counts. All the service delivery units speak to efforts made in November 2022 unless otherwise specified. Actual counts may vary from 0% to 5% from similarly published reports.



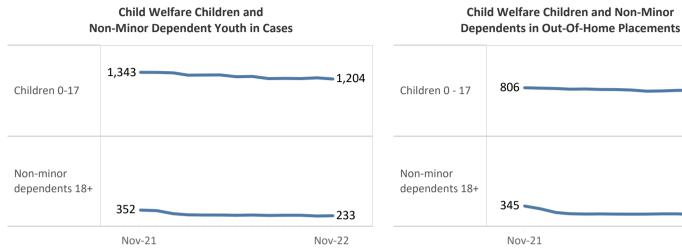




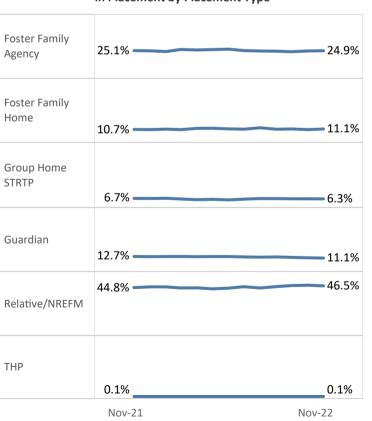


Data in this report represent estimates of service delivery units and summary counts. Actual counts may vary from 0% to 5% from similarly published reports.

Child Welfare (CW) provides services to improve the lives of children and families in Alameda County by serving children and youth who have experienced, or are at risk of experiencing, abuse or neglect.



Child Welfare Children 0 - 17 in Placement by Placement Type



AB 12: Child Welfare Non-Minor Dependent Youth 18+ in Placement by Placement Type

Touti	1 10+ III Flacelliellt by Fla	cement Type
Foster Family Agency	2.3%	3.9%
Foster Family Home	1.2%	1.4%
Group Home STRTP	2.0%	3.4%
Guardian	4.9%	6.8%
Relative/NREFM	4.3%	4.8%
SILP	43.5%	33.3%
THP	41.7%	46.4%
	Nov-21	Nov-22

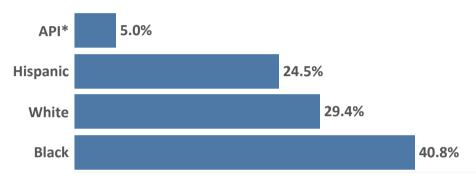
Definitions of terms appear on the last page *Asian/Pacific Islander

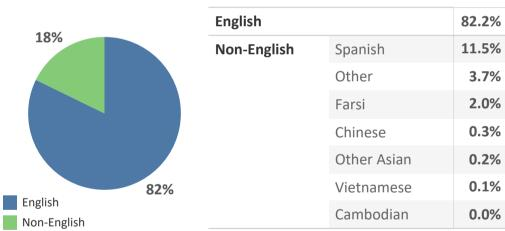
Page 1

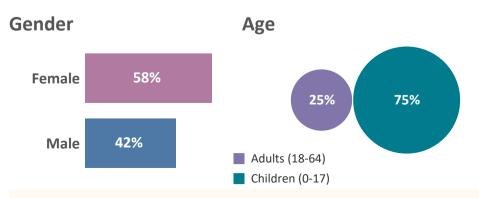
207

Nov-22



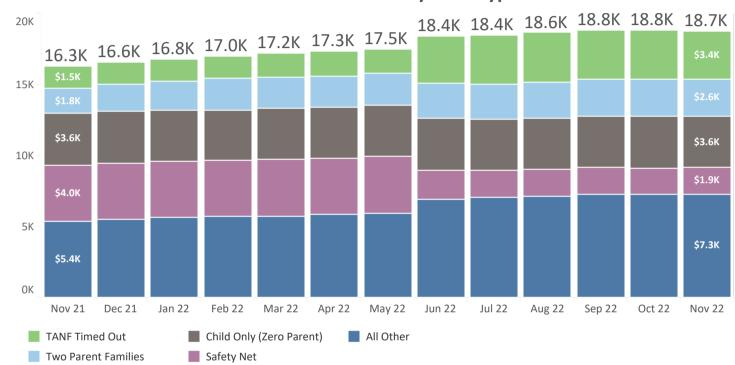




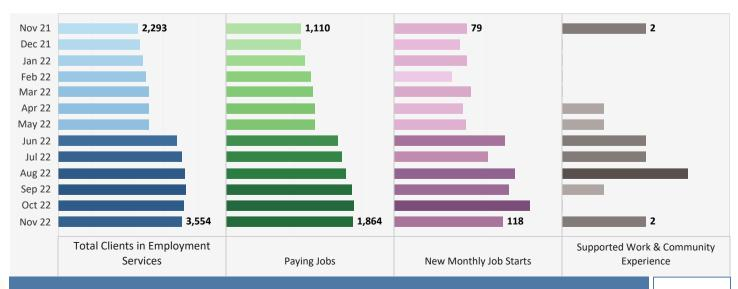


The California Work Opportunity and Responsibility to Kids (CalWORKs) Program provides time-limited cash aid, employment assistance and employment support services to eligible adults with children. Welfare to Work (WTW) is the mandatory employment and training program for CalWORKs adults. Clients must register for WTW unless exempted for a condition that prevents them from working.

CalWORKs Individuals by Case Type



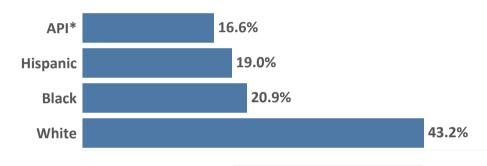
Welfare to Work Individuals

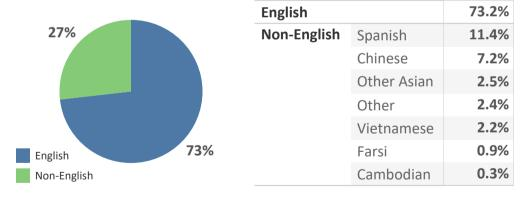


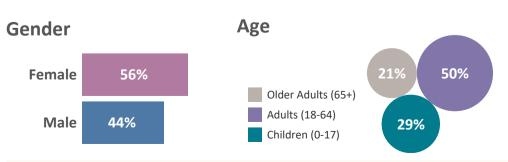
Definitions of terms appear on the last page *Asian/Pacific Islander

CalFresh Caseload % Difference 86.4K 2021 November +12.1% 2022 **November** 96.8K **NA CalFresh Caseload** % Difference 82.7K 2021 November 2022 **November** 91.8K +11.1%

Ethnicity and Language

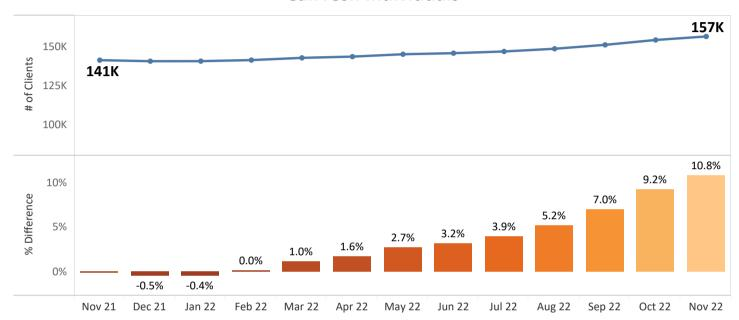




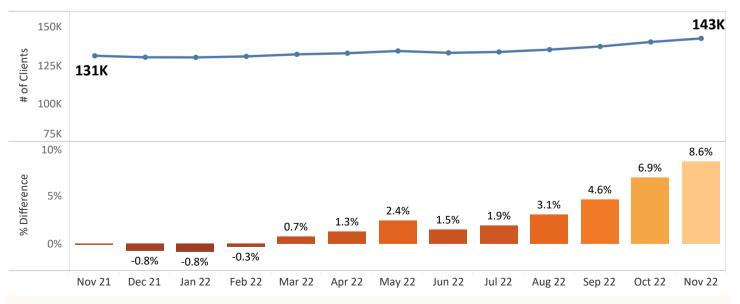


CalFresh (formerly known as Food Stamps) is California's version of the federal Supplemental Nutrition Assistance Program (SNAP). The CalFresh program helps to improve the health and well-being of qualified households and individuals by providing them a means to meet their nutritional needs.

CalFresh Individuals



Non-Assistance (NA) CalFresh Individuals



% change/difference is calculated relative to the first month in the observed year.

Data in this report represent estimates of service delivery units and summary counts. Actual counts may vary from 0% to 5% from similarly published reports.

Black

API*

Hispanic

35%

English

Gender

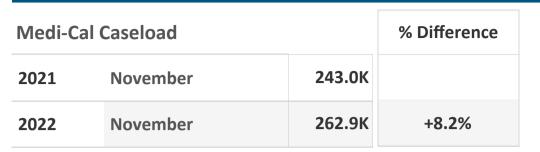
Female

Male

Non-English

White

Page 4



13.7%

English

65%

53%

47%

Non-English

20.9%

30.3%

Spanish

Chinese

Other

Farsi

Other Asian

Vietnamese

Cambodian

12%

27%

35.1%

65.4%

21.9%

5.3%

2.7%

2.2%

1.9%

0.5%

0.1%

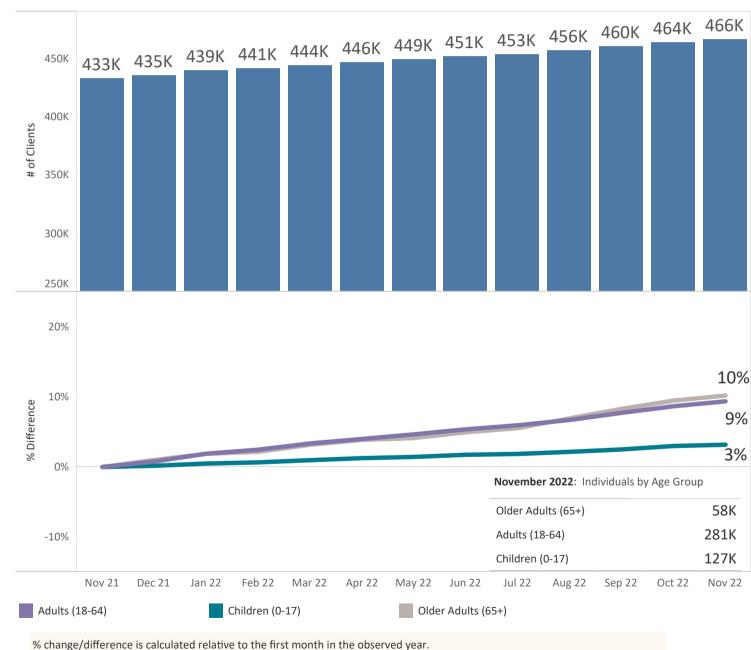
Definitions of terms appear on the last page

*Asian/Pacific Islander

60%

Medi-Cal is a public health insurance program which provides needed health care services for low-income individuals including families with children, older adults, persons with disabilities, foster care, pregnant women, and low income people with specific diseases such as tuberculosis, breast cancer, or HIV/AIDS. Medi-Cal is financed equally by the state and federal government

Medi-Cal Individuals



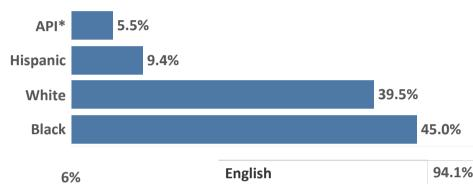


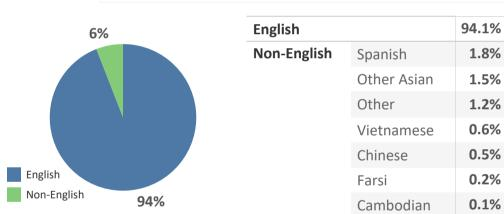
Age

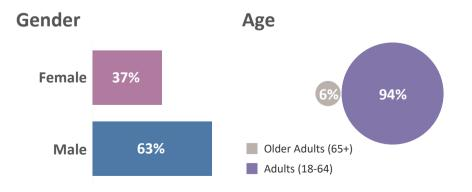
Older Adults (65+) Adults (18-64)

Children (0-17)



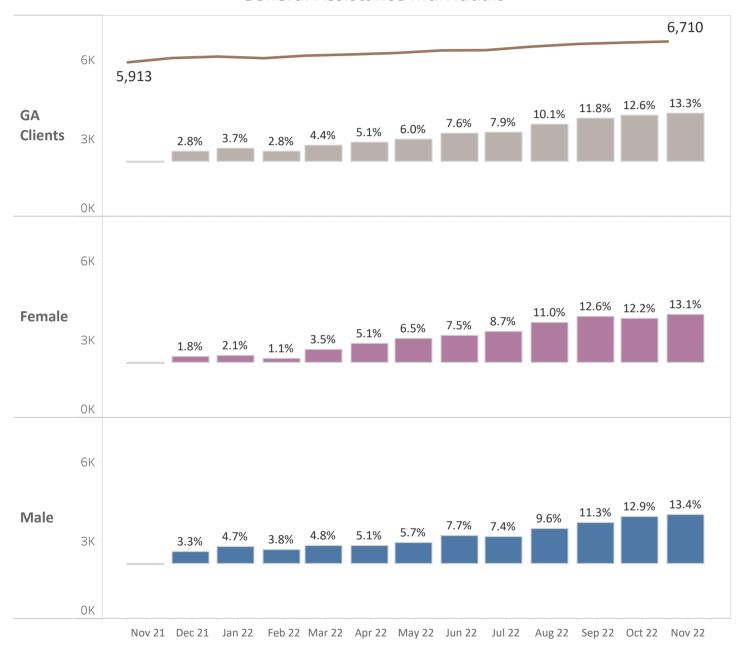






General Assistance (GA) provides cash aid to indigent adults and emancipated minors who are legal residents of Alameda County and who have no other means of support.

General Assistance Individuals

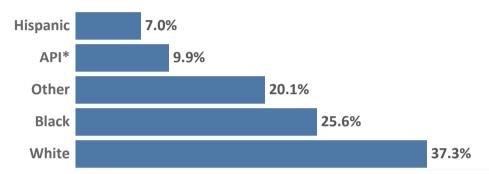


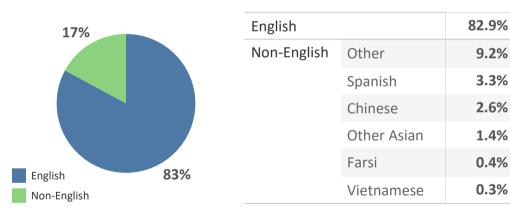
% change/difference is calculated relative to the first month in the observed year.

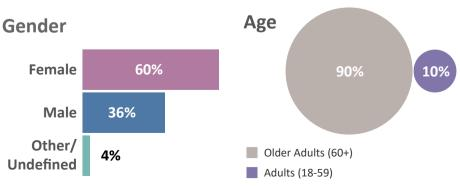
Definitions of terms appear on the last page *Asian/Pacific Islander

Data in this report represent estimates of service delivery units and summary counts. Actual counts may vary from 0% to 5% from similarly published reports.









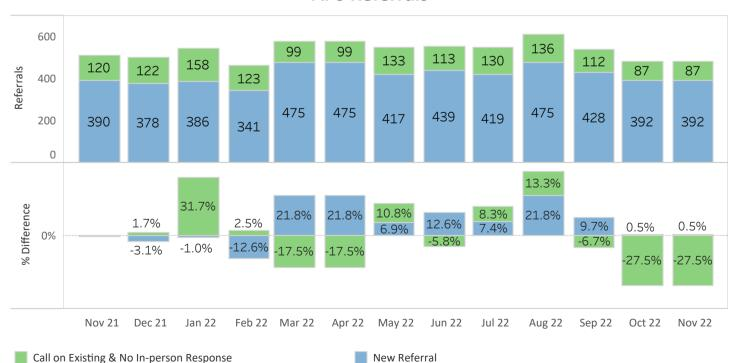
Data in this report represent estimates of service delivery units and summary counts. Actual counts may vary from 0% to 5% from similarly published reports.

Alameda County Division of Adult Protection (DAP) consists of Adult Protective Services (APS), Office of the Public Guardian-Conservator (PG/PC), and the Public Administrator's Office (PA). Together these programs provide a continuum of services that form a safety net for vulnerable adults.

APS Caseload



APS Referrals



% change/difference is calculated relative to the first month in the observed year.

Definitions of terms appear on the last page

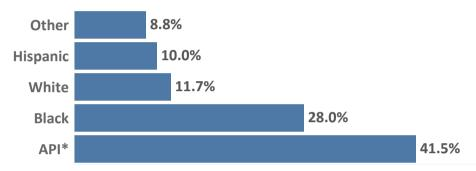
*Asian/Pacific Islander

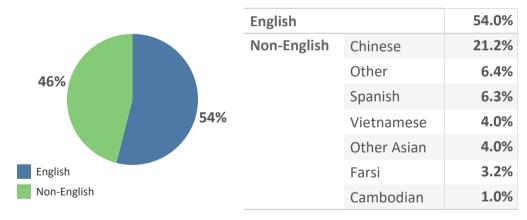
Page 6

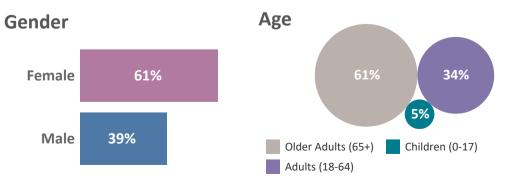
In-Home Supportive Services

IHSS Caselo	% Difference		
2021	November	26.0K	
2022	November	27.1K	+4.4%

Ethnicity and Language



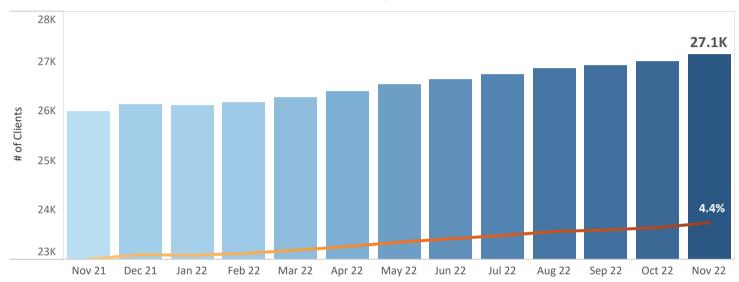




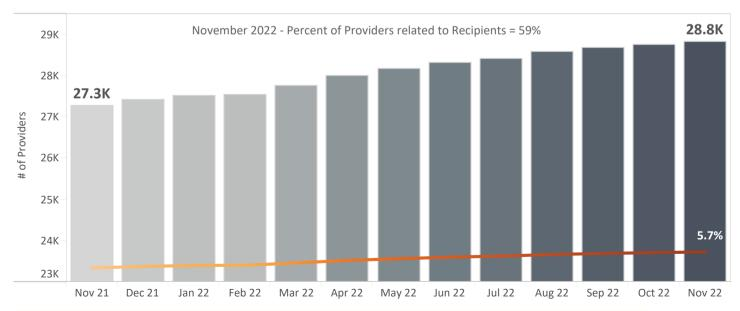
Data in this report represent estimates of service delivery units and summary counts. Actual counts may vary from 0% to 5% from similarly published reports.

IHSS provides in-home care for the elderly and persons with disabilities to support them in their own homes and communities, rather than placing them in more restrictive and expensive institutional care settings.

IHSS Recipients



IHSS Providers



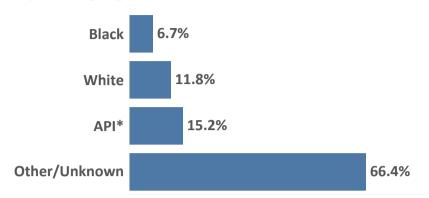
% change/difference is calculated relative to the first month in the observed year.

Definitions of terms appear on the last page

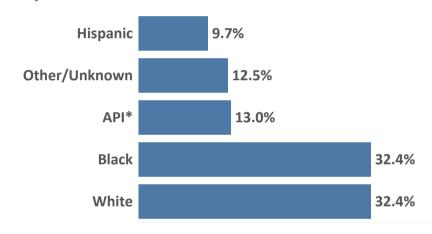
*Asian/Pacific Islander

Area Agency on Aging

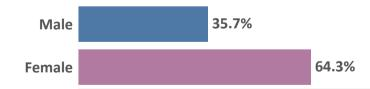
Ethnicity - Congregate Meals



Ethnicity - Home Delivered Meals



Gender - Congregate Meals



Gender - Home Delivered Meals

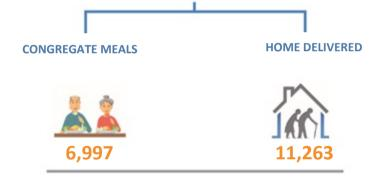


The Alameda County Area Agency on Aging (AAA) prevents isolation, premature institutionalization, abuse, and negative health outcomes for older adults. In partnership with County-based adult services programs and a wide network of community-based organizations, the AAA provides a continuum of care that is both responsive to older adults' needs and flexible in design.

Access to Nutritious Food

Congregate and home delivered meals are provided to Alameda County older adults who cannot prepare or obtain nutritionally adequate meals for themselves. These meals assist clients in maintaining a nutritious diet.

Total Individuals Served: 18,260



Total Meals Served: 86,661





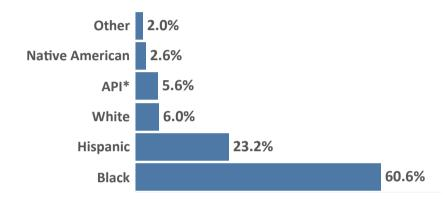
Child care subsidies are made available to eligible families on a time-limited basis. These subsidies are vital to finding and maintaining employment, education, and training for families and providing an opportunity to support a child's development.

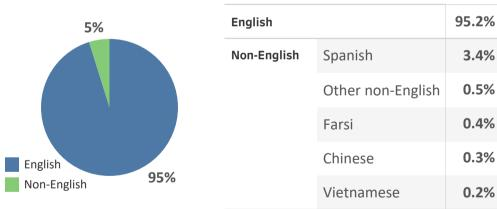
1,496Children November 2022

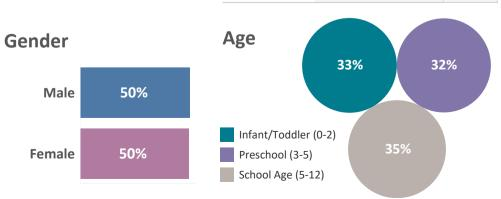
80% CalWORKs Stage 1 17%
California Alternative
Payment Program (CAPP)

3%
Foster Care Child Care
Allowance Program (FCCCAP)

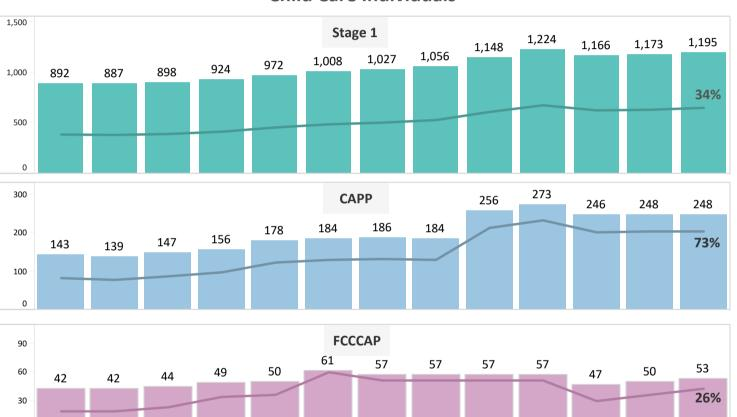
Ethnicity and Language







Child Care Individuals

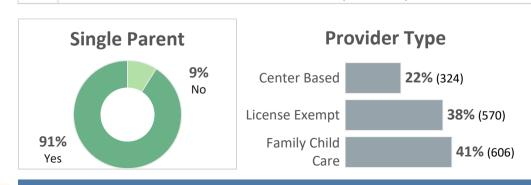


May 22

Jun 22

Jul 22

Aug 22



Mar 22

Apr 22

Feb 22



Oct 22

Sep 22

Dec 21

Jan 22

Nov 21

Medi-Cal		0.15		o har	.					4 T O V V		6 1 11 1 1 1		Child Care			
			-Cal	CalFı	resh	CalWORKs		General A	ssistance	IHSS		APS**				Child Welfare	
Grand Total		465,947	100.0%	156,617	100.0%	18,716	100.0%	6,710	100.0%	27,131	100.0%	1,525	100.0%	1,437	100.0%	1,496	100.0%
Older Adults	Female	33,527	7.2%	19,972	12.8%	2	0.0%	235	3.5%	9,481	34.9%	826	54.2%	0	0.0%	250	16.7%
(65+)	Male	23,984	5.1%	13,387	8.5%	11	0.1%	172	2.6%	4,453	16.4%	489	32.1%	0	0.0%	276	18.4%
	Undefined	5	0.0%	3	0.0%	0	0.0%	0	0.0%	0	0.0%	50	3.3%	0	0.0%	0	0.0%
Adults (18-64)	Female	152,164	32.7%	45,595	29.1%	3,779	20.2%	2,236	33.3%	6,527	24.1%	89	5.8%	124	8.6%	253	16.9%
(18-04)	Male	129,038	27.7%	32,037	20.5%	891	4.8%	4,067	60.6%	4,804	17.7%	67	4.4%	109	7.6%	228	15.2%
	Undefined	14	0.0%	7	0.0%	0	0.0%	0	0.0%	0	0.0%	4	0.3%	0	0.0%	1	0.1%
Children	Female	62,388	13.4%	22,464	14.3%	7,094	37.9%	0	0.0%	609	2.2%	0	0.0%	600	41.8%	239	16.0%
(0-17)	Male	64,825	13.9%	23,150	14.8%	6,938	37.1%	0	0.0%	1,257	4.6%	0	0.0%	603	42.0%	248	16.6%
	Undefined	2	0.0%	2	0.0%	1	0.0%	0	0.0%	0	0.0%	0	0.0%	1	0.1%	1	0.1%
Grand Tota	ıl	465,947	100.0%	156,617	100.0%	18,716	100.0%	6,710	100.0%	27,131	100.0%	1,525	100.0%	1,437	100.0%	1,496	100.0%
API*		97,009	20.8%	26,049	16.6%	945	5.0%	371	5.5%	11,260	41.5%	151	9.9%	79	5.5%	80	5.3%
Black		63,560	13.6%	32,740	20.9%	7,640	40.8%	3,022	45.0%	7,590	28.0%	391	25.6%	635	44.2%	917	61.3%
Hispanic		140,983	30.3%	29,725	19.0%	4,584	24.5%	632	9.4%	2,721	10.0%	107	7.0%	542	37.7%	338	22.6%
Native Ameri	ican	987	0.2%	374	0.2%	41	0.2%	33	0.5%	76	0.3%	9	0.6%	10	0.7%	40	2.7%
Other		157	0.0%	13	0.0%	0	0.0%	0	0.0%	2,302	8.5%	298	19.5%	18	1.3%	31	2.1%
White		163,251	35.0%	67,716	43.2%	5,506	29.4%	2,652	39.5%	3,182	11.7%	569	37.3%	153	10.6%	90	6.0%
Language		465,947	100.0%	156,617	100.0%	18,716	100.0%	6,710	100.0%	27,131	100.0%	1,525	100.0%	1,437	100.0%	1,496	100.0%
English		304,689	65.4%	114,639	73.2%	15,391	82.2%	6,313	94.1%	14,621	53.9%	1,264	82.9%	1,270	88.4%	1,424	95.2%
Cambodian		523	0.1%	421	0.3%	8	0.0%	4	0.1%	268	1.0%	1	0.1%	0	0.0%	0	0.0%
Chinese		33,433	7.2%	13,876	8.9%	66	0.4%	111	1.7%	5,743	21.2%	39	2.6%	8	0.6%	4	0.3%
Farsi		2,196	0.5%	1,365	0.9%	370	2.0%	11	0.2%	864	3.2%	6	0.4%	2	0.1%	6	0.4%
Other		10,305	2.2%	3,678	2.3%	689	3.7%	83	1.2%	1,763	6.5%	141	9.2%	12	0.8%	8	0.5%
Other Asian		3,980	0.9%	1,340	0.9%	16	0.1%	28	0.4%	1,085	4.0%	20	1.3%	1	0.1%	0	0.0%
Spanish		102,152	21.9%	17,840	11.4%	2,150	11.5%	122	1.8%	1,703	6.3%	50	3.3%	143	10.0%	51	3.4%
Vietnamese		8,669	1.9%	3,458	2.2%	26	0.1%	38	0.6%	1,084	4.0%	4	0.3%	1	0.1%	3	0.2%

Data in this report represent estimates of service delivery units and summary counts. Actual counts may vary from 0% to 5% from similarly published reports.

Definitions of terms appear on the last page

^{*}Asian/Pacific Islande

^{**} as of January 2022, APS Age Groups are Adults (18-59) and Older Adults (60+)

Individuals by Program and City of Residence

		Medi-Cal		CalFresh		CalWORKs		General Assistance		IHSS		APS		Child Welfare		Child Care	
Total Persons		465,947	100.0%	156,617	100.0%	18,716	100.0%	6,710	100.0%	27,131	100.0%	1,525	100.0%	1,437	100.0%	1,496	100.0%
North County	Alameda	16,262	3.5%	5,673	3.6%	638	3.4%	131	2.0%	1,087	4.0%	77	5.0%	43	3.0%	35	2.3%
	Albany	3,369	0.7%	706	0.5%	83	0.4%	9	0.1%	76	0.3%	17	1.1%	4	0.3%	7	0.5%
	Berkeley	17,705	3.8%	10,154	6.5%	477	2.5%	378	5.6%	1,277	4.7%	150	9.8%	45	3.1%	41	2.7%
	Emeryville	2,635	0.6%	1,037	0.7%	122	0.7%	46	0.7%	247	0.9%	15	1.0%	5	0.3%	26	1.7%
	Oakland	173,660	37.3%	70,233	44.8%	9,772	52.2%	4,062	60.5%	11,690	43.1%	545	35.7%	455	31.7%	734	49.1%
	Piedmont	533	0.1%	110	0.1%	5	0.0%	3	0.0%	32	0.1%	8	0.5%	1	0.1%	0	0.0%
Tri-City	Fremont	41,617	8.9%	11,084	7.1%	1,211	6.5%	362	5.4%	2,672	9.8%	117	7.7%	46	3.2%	91	6.1%
	Newark	10,876	2.3%	2,705	1.7%	264	1.4%	68	1.0%	659	2.4%	30	2.0%	14	1.0%	11	0.7%
	Union City	18,487	4.0%	5,177	3.3%	510	2.7%	101	1.5%	1,281	4.7%	49	3.2%	22	1.5%	41	2.7%
Central	Castro Valley	11,214	2.4%	2,937	1.9%	240	1.3%	80	1.2%	572	2.1%	60	3.9%	23	1.6%	17	1.1%
County	Hayward	70,970	15.2%	19,861	12.7%	2,498	13.3%	727	10.8%	3,159	11.6%	188	12.3%	129	9.0%	229	15.3%
	San Leandro	40,650	8.7%	13,104	8.4%	1,295	6.9%	324	4.8%	2,216	8.2%	111	7.3%	87	6.1%	130	8.7%
	San Lorenzo	10,853	2.3%	3,165	2.0%	317	1.7%	89	1.3%	482	1.8%	21	1.4%	22	1.5%	25	1.7%
Tri-Valley	Dublin	8,636	1.9%	2,251	1.4%	194	1.0%	39	0.6%	593	2.2%	23	1.5%	25	1.7%	17	1.1%
	Livermore	15,047	3.2%	3,838	2.5%	421	2.2%	158	2.4%	552	2.0%	60	3.9%	41	2.9%	57	3.8%
	Pleasanton	8,542	1.8%	1,893	1.2%	189	1.0%	38	0.6%	455	1.7%	43	2.8%	14	1.0%	12	0.8%
Other	Other	14,891	3.2%	2,689	1.7%	480	2.6%	95	1.4%	81	0.3%	11	0.7%	461	32.1%	23	1.5%

Cases by Program and City of Residence

		Medi-Cal		CalFresh		CalWORKs		General Assistance		IHSS		APS		Child Welfare		Child Care	
Total Cases		262,894	100.0%	96,792	100.0%	7,875	100.0%	6,639	100.0%	27,131	100.0%	1,525	100.0%	1,437	100.0%	1,496	100.0%
North County	Alameda	9,393	3.6%	3,400	3.5%	251	3.2%	130	2.0%	1,087	4.0%	77	5.0%	43	3.0%	35	2.3%
	Albany	1,845	0.7%	422	0.4%	26	0.3%	9	0.1%	76	0.3%	17	1.1%	4	0.3%	7	0.5%
	Berkeley	12,788	4.9%	8,712	9.0%	212	2.7%	377	5.7%	1,277	4.7%	150	9.8%	45	3.1%	41	2.7%
	Emeryville	1,731	0.7%	720	0.7%	51	0.6%	46	0.7%	247	0.9%	15	1.0%	5	0.3%	26	1.7%
	Oakland	98,027	37.3%	43,476	44.9%	4,261	54.1%	4,042	60.9%	11,690	43.1%	545	35.7%	455	31.7%	734	49.1%
	Piedmont	378	0.1%	79	0.1%	2	0.0%	3	0.0%	32	0.1%	8	0.5%	1	0.1%	0	0.0%
Tri-City	Fremont	23,158	8.8%	6,369	6.6%	455	5.8%	349	5.3%	2,672	9.8%	117	7.7%	46	3.2%	91	6.1%
	Newark	5,879	2.2%	1,624	1.7%	113	1.4%	66	1.0%	659	2.4%	30	2.0%	14	1.0%	11	0.7%
	Union City	10,193	3.9%	2,952	3.0%	200	2.5%	98	1.5%	1,281	4.7%	49	3.2%	22	1.5%	41	2.7%
Central County	Castro Valley	6,227	2.4%	1,759	1.8%	100	1.3%	78	1.2%	572	2.1%	60	3.9%	23	1.6%	17	1.1%
	Hayward	37,372	14.2%	11,479	11.9%	1,012	12.9%	716	10.8%	3,159	11.6%	188	12.3%	129	9.0%	229	15.3%
	San Leandro	21,603	8.2%	7,529	7.8%	545	6.9%	323	4.9%	2,216	8.2%	111	7.3%	87	6.1%	130	8.7%
	San Lorenzo	5,755	2.2%	1,855	1.9%	142	1.8%	86	1.3%	482	1.8%	21	1.4%	22	1.5%	25	1.7%
Tri-Valley	Dublin	4,864	1.9%	1,252	1.3%	71	0.9%	37	0.6%	593	2.2%	23	1.5%	25	1.7%	17	1.1%
	Livermore	8,250	3.1%	2,173	2.2%	174	2.2%	148	2.2%	552	2.0%	60	3.9%	41	2.9%	57	3.8%
	Pleasanton	4,995	1.9%	1,177	1.2%	74	0.9%	36	0.5%	455	1.7%	43	2.8%	14	1.0%	12	0.8%
Other	Other	10,436	4.0%	1,814	1.9%	186	2.4%	95	1.4%	81	0.3%	11	0.7%	461	32.1%	23	1.5%

Definition of Terms

CalWORKs

Two Parent Families: Families with children living in the home with two non-disabled, natural or adoptive parents.

Safety Net: Families with children living in the home whose natural or adoptive parents are ineligible or excluded from receiving assistance.

Temporary Assistance for Needy Families (TANF) Timed-Out: Families with children living in the home whose parents are ineligible to receive assistance because an adult head-of-household or spouse of a head-of-household has received federal TANF assistance for a total of 48 cumulative months.

Child-Only (Zero Parent): Families with children living in the home whose parents are ineligible to receive assistance.

Total Clients in Welfare to Work: All active CalWORKs adults who have been registered into the Welfare to Work (WTW) program. WTW is the mandatory employment and training program for CalWORKs adults. Clients must register for WTW unless exempted for a condition that prevents them from working. Not all registered WTW clients are actively engaged in the program, as they may be scheduled for activities that have not yet begun, between activities, or non-compliant prior to sanction.

Subsidized Work and Community Experience: Includes public or private sector employment under the close supervision of the activity provider that helps provide basic job skills and can help lead to eventual unsubsidized employment.

Paying Jobs: Includes unsubsidized and subsidized, public and private sector jobs and self-employment.

CalFresh

Non-Assistance CalFresh Individuals: Client receives CalFresh assistance but does not receive a monthly cash grant under the California Work Opportunity and Responsibility to Kids (CalWORKs) program or other state-funded program.

All CalFresh Individuals: All clients receiving CalFresh.

Non-Assistance CalFresh Caseloads: Non-Assistance CalFresh recipients are those who get CalFresh each month, but do not receive a monthly cash grant under the California Work Opportunity and Responsibility to Kids (CalWORKs) program.

All CalFresh Caseloads: All cases receiving CalFresh.

Child Welfare

Non-Minor Dependents: Youth ages 18-20 in Extended Foster Care under AB12.

SILP: Supervised Independent Living Placement.

Guardian Home: Placement with court-appointed legal guardian.

Relative/NREFM: Relative/Non-Relative Extended Family Member.

Group Home: 24-Hour staffed residential and/or treatment facility for foster youth.

Foster Family Home: County licensed foster care home.

Foster Family Agency Home: Foster home certified by a Foster Family Agency.

STRTP: Short Term Residential Therapeutic Program.

THP+FC: Transitional Housing Program plus Foster Care, which provides supportive housing for older teens and non-minor dependents.

Child Care

CalWORKs Stage One: Supports a family's access to immediate and continuous child care as parents/caregivers participate in their welfare-to-work activities.

California Alternative Payment Program (CAPP): Provides child care to low to moderate income families. Families must be working, enrolled in training towards a vocational goal, physically or mentally incapacitated, or seeking employment.

Foster Care Child Care Allowance Program (FCCCAP): Provides a time limited "bridge" to longer term child care solutions. The program is used at the time of placement to stabilize children in the best possible setting.

Single Parent: Sole parent/caretaker who lives with and is legally/financially responsible for the child.

Licensed Family Child Care (FCC): A business which provides child care in an individual's private home. FCCs vary widely from a home that can care for a few children up to a large family child care home that cares for up to 14 children.

Center-Based Program (also known as "Child Care Center" or "Day Care Center"): Any child care facility of any capacity, other than a family child care home as defined in Education Code Section 102352f.(1).

License-Exempt: Child care providers who can operate legally without a license.