ALAMEDA COUNTY

Social Services Agency

March 2023 MONTHLY REPORT



Our Mission

To promote the economic and social well-being of individuals, families, neighborhoods and communities.

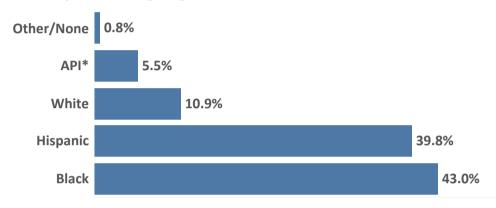
Our agency serves one in four Alameda County residents, totaling approximately 517,000 people. We work collectively and in partnership with over 150 organizations to serve the needs of the community.

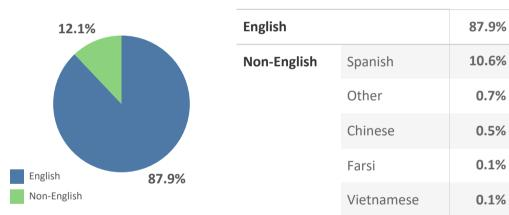


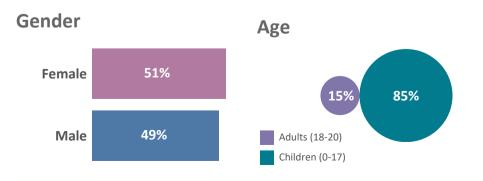


Data in this report represent estimates of service delivery units and summary counts. All the service delivery units speak to efforts made in February 2023 unless otherwise specified. Actual counts may vary from 0% to 5% from similarly published reports.





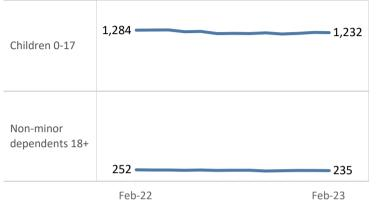




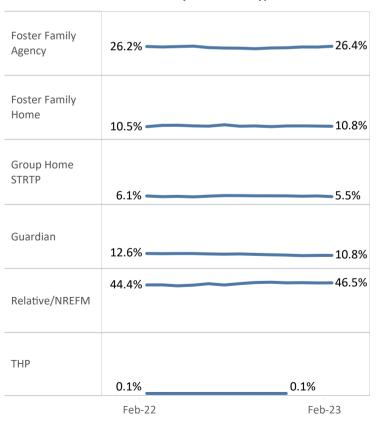
Data in this report represent estimates of service delivery units and summary counts. Actual counts may vary from 0% to 5% from similarly published reports.

Child Welfare (CW) provides services to improve the lives of children and families in Alameda County by serving children and youth who have experienced, or are at risk of experiencing, abuse or neglect.

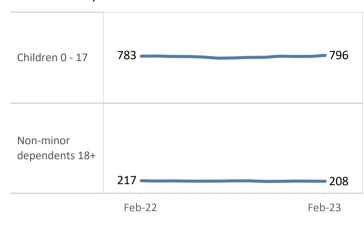
Child Welfare Children and Non-Minor Dependent Youth in Cases



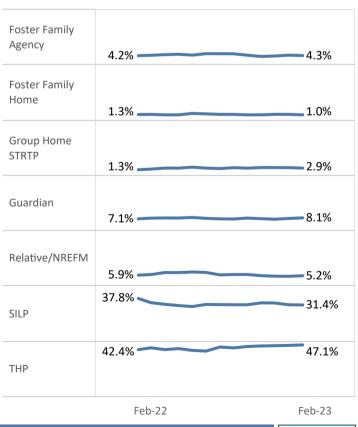
Child Welfare Children 0 - 17 in Placement by Placement Type



Child Welfare Children and Non-Minor Dependents in Out-Of-Home Placements



AB 12: Child Welfare Non-Minor Dependent Youth 18+ in Placement by Placement Type

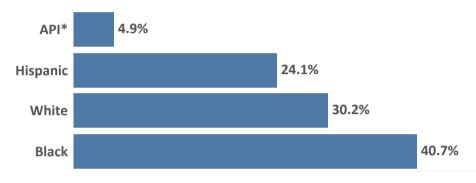


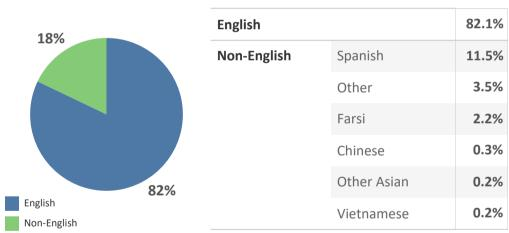
Definitions of terms appear on the last page *Asian/Pacific Islander

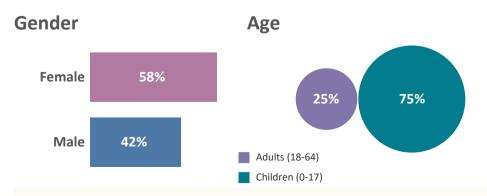
Page 1





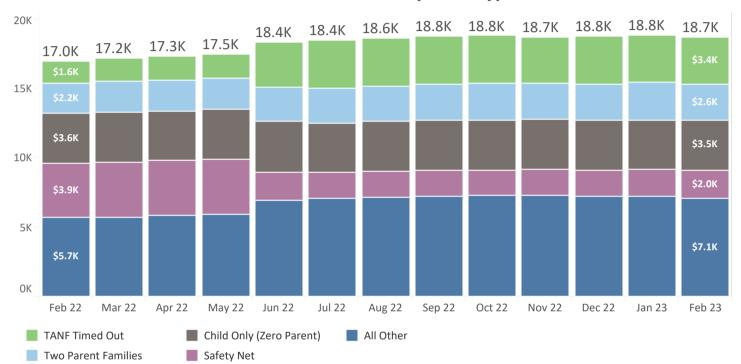




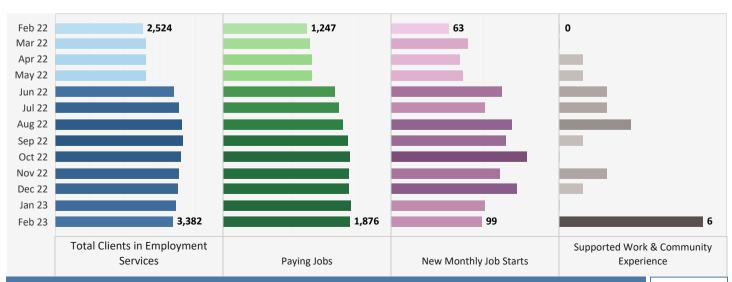


The California Work Opportunity and Responsibility to Kids (CalWORKs) Program provides time-limited cash aid, employment assistance and employment support services to eligible adults with children. Welfare to Work (WTW) is the mandatory employment and training program for CalWORKs adults. Clients must register for WTW unless exempted for a condition that prevents them from working.

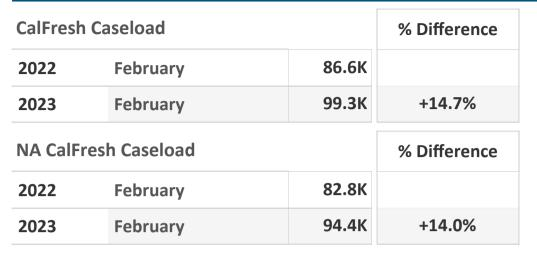
CalWORKs Individuals by Case Type

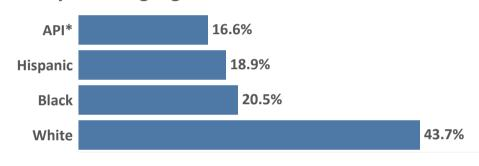


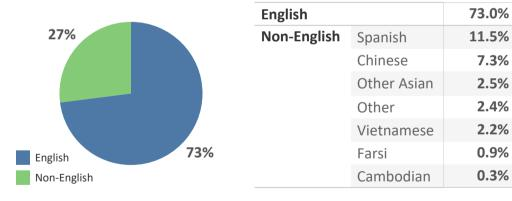
Welfare to Work Individuals

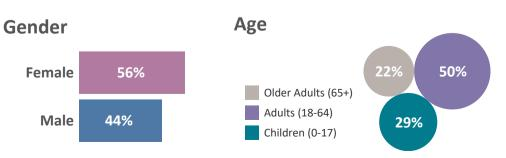


Definitions of terms appear on the last page *Asian/Pacific Islander



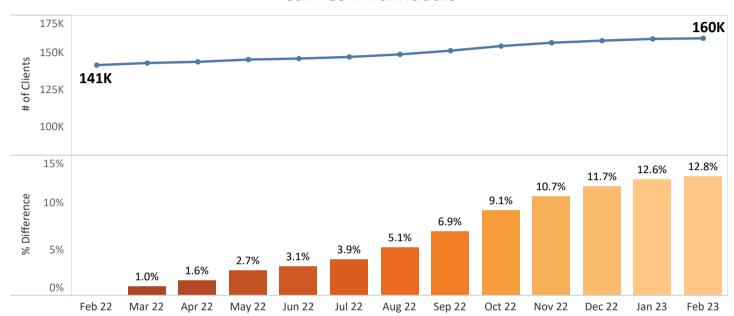




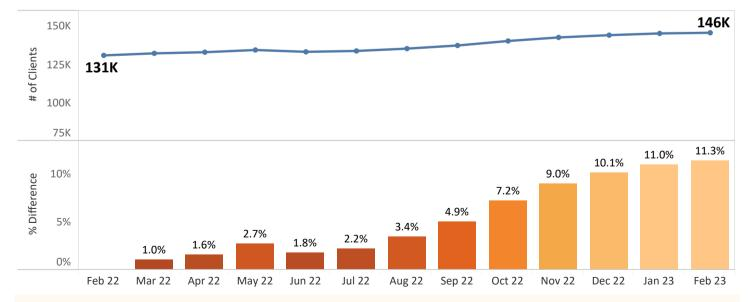


CalFresh (formerly known as Food Stamps) is California's version of the federal Supplemental Nutrition Assistance Program (SNAP). The CalFresh program helps to improve the health and well-being of qualified households and individuals by providing them a means to meet their nutritional needs.

CalFresh Individuals

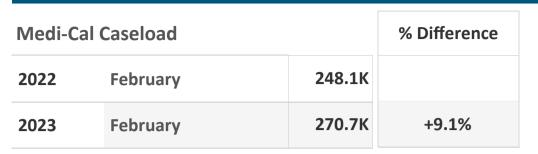


Non-Assistance (NA) CalFresh Individuals



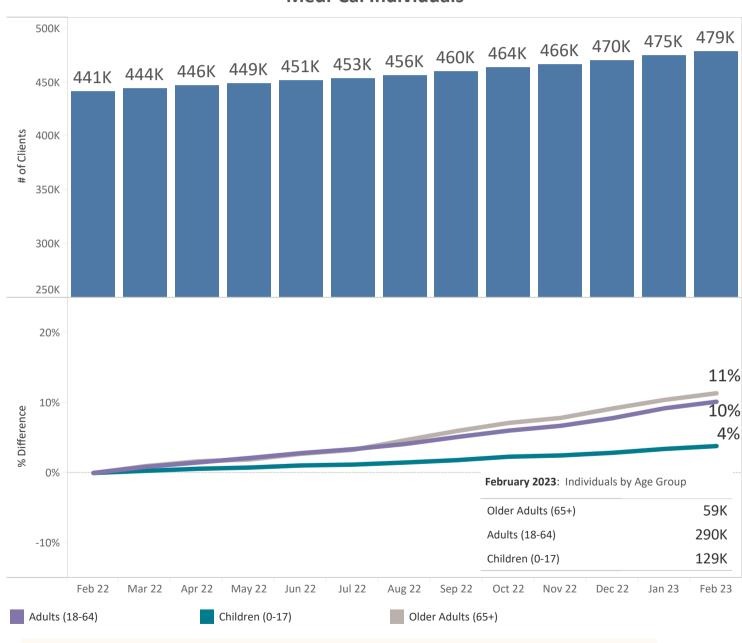
% change/difference is calculated relative to the first month in the observed year.

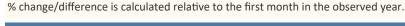
Data in this report represent estimates of service delivery units and summary counts. Actual counts may vary from 0% to 5% from similarly published reports.



Medi-Cal is a public health insurance program which provides needed health care services for low-income individuals including families with children, older adults, persons with disabilities, foster care, pregnant women, and low income people with specific diseases such as tuberculosis, breast cancer, or HIV/AIDS. Medi-Cal is financed equally by the state and federal government

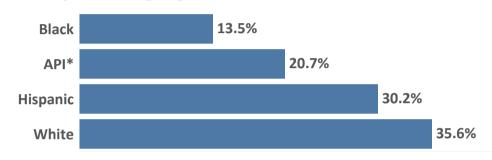
Medi-Cal Individuals

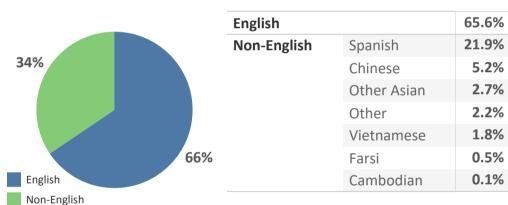


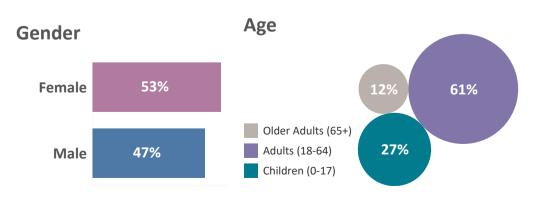


Definitions of terms appear on the last page *Asian/Pacific Islander

Ethnicity and Language

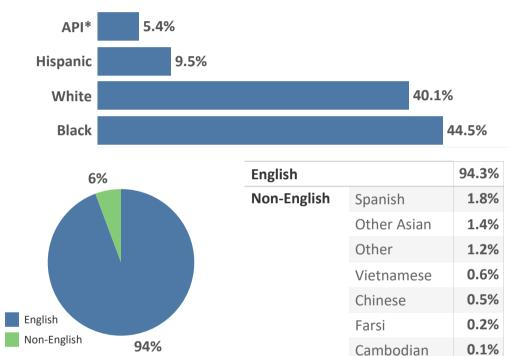


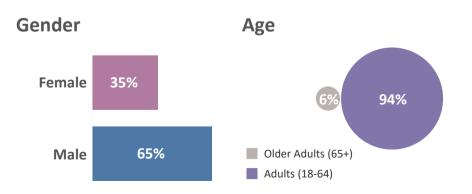




Data in this report represent estimates of service delivery units and summary counts. Actual counts may vary from 0% to 5% from similarly published reports. Reported numbers and percents shown here correspond to Medi-Cal clients enrolled by SSA.

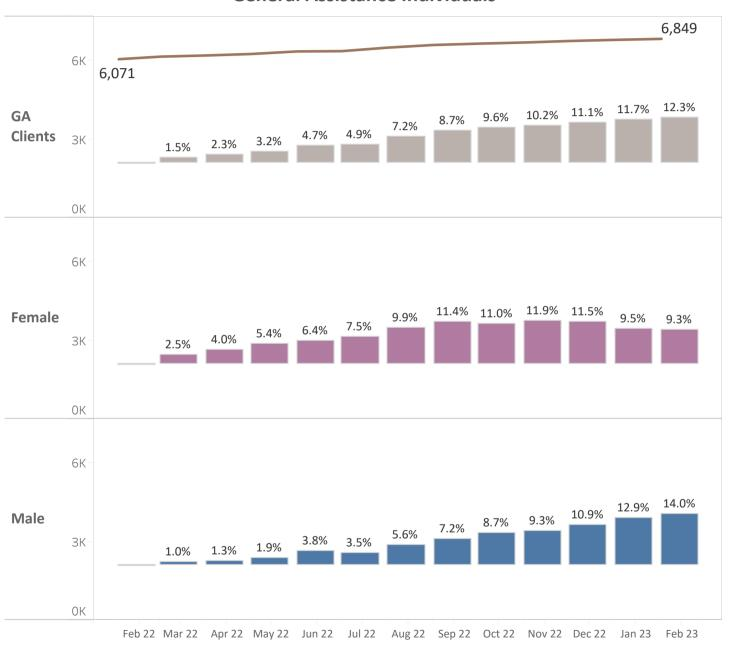






General Assistance (GA) provides cash aid to indigent adults and emancipated minors who are legal residents of Alameda County and who have no other means of support.

General Assistance Individuals

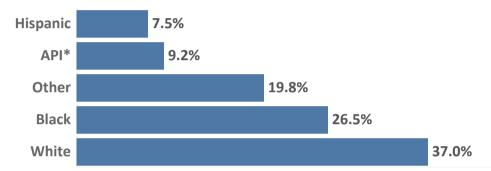


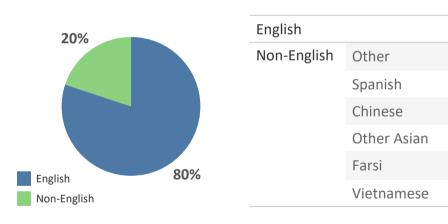
% change/difference is calculated relative to the first month in the observed year.

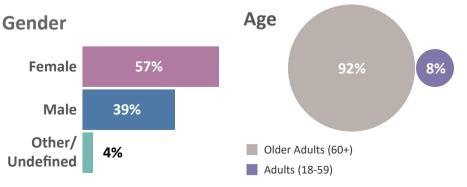
Definitions of terms appear on the last page *Asian/Pacific Islander

Data in this report represent estimates of service delivery units and summary counts. Actual counts may vary from 0% to 5% from similarly published reports.





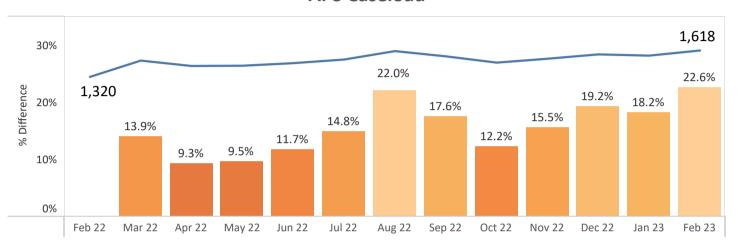




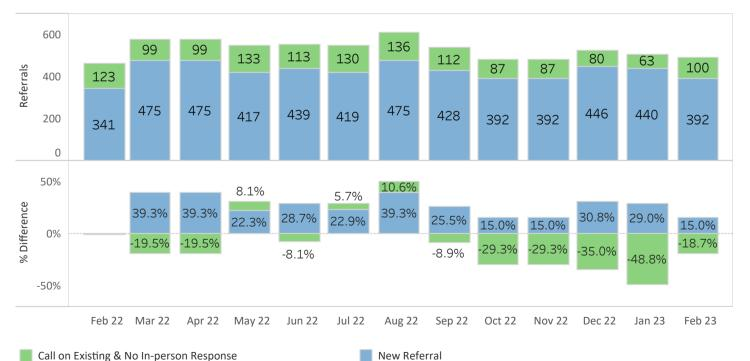
Data in this report represent estimates of service delivery units and summary counts. Actual counts may vary from 0% to 5% from similarly published reports.

Alameda County Division of Adult Protection (DAP) consists of Adult Protective Services (APS), Office of the Public Guardian-Conservator (PG/PC), and the Public Administrator's Office (PA). Together these programs provide a continuum of services that form a safety net for vulnerable adults.

APS Caseload



APS Referrals



% change/difference is calculated relative to the first month in the observed year.

Definitions of terms appear on the last page

*Asian/Pacific Islander

80.1%

11.9%

3.6%

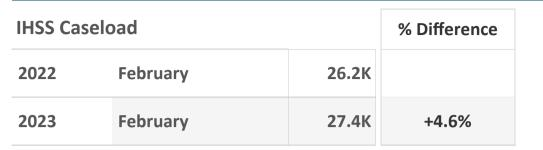
2.3%

1.5%

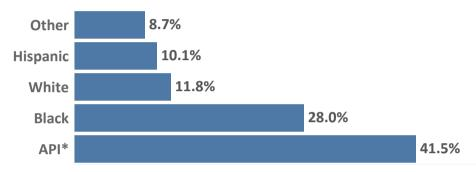
0.2%

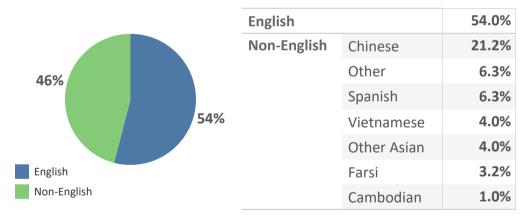
0.4%

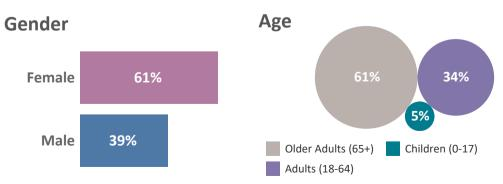
In-Home Supportive Services



Ethnicity and Language



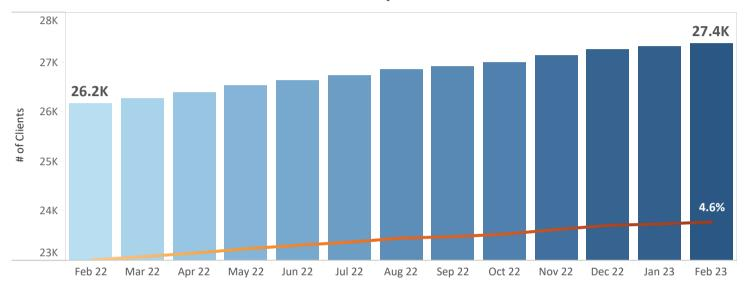




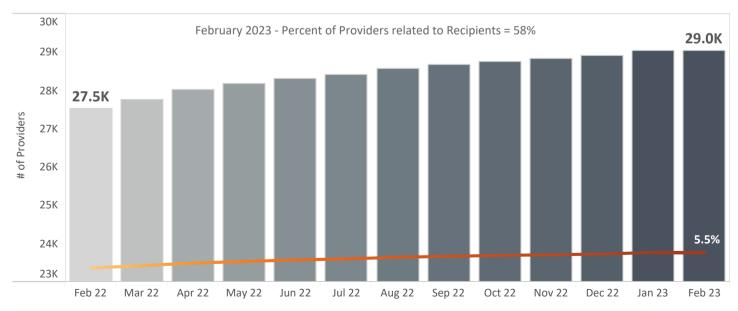
Data in this report represent estimates of service delivery units and summary counts. Actual counts may vary from 0% to 5% from similarly published reports.

IHSS provides in-home care for the elderly and persons with disabilities to support them in their own homes and communities, rather than placing them in more restrictive and expensive institutional care settings.

IHSS Recipients



IHSS Providers

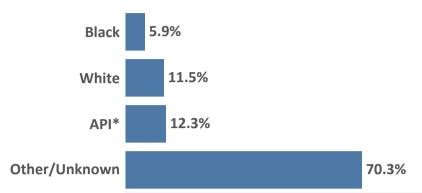


% change/difference is calculated relative to the first month in the observed year.

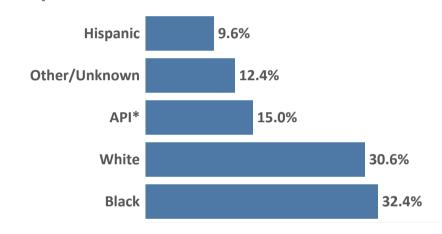
Definitions of terms appear on the last page *Asian/Pacific Islander

Page 7

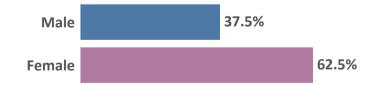
Ethnicity - Congregate Meals



Ethnicity - Home Delivered Meals



Gender - Congregate Meals



Gender - Home Delivered Meals




The Alameda County Area Agency on Aging (AAA) prevents isolation, premature institutionalization, abuse, and negative health outcomes for older adults. In partnership with County-based adult services programs and a wide network of community-based organizations, the AAA provides a continuum of care that is both responsive to older adults' needs and flexible in design.

Access to Nutritious Food

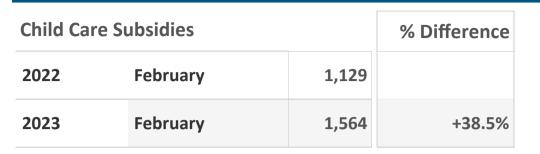
Congregate and home delivered meals are provided to Alameda County older adults who cannot prepare or obtain nutritionally adequate meals for themselves. These meals assist clients in maintaining a nutritious diet.

Total Individuals Served: 19,074



Total Meals Served: 89,964





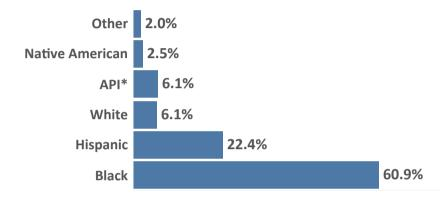
Child care subsidies are made available to eligible families on a time-limited basis. These subsidies are vital to finding and maintaining employment, education, and training for families and providing an opportunity to support a child's development.


1,564
Children February 2023

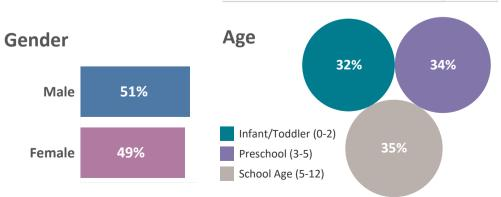
80% CalWORKs Stage 1 17%
California Alternative
Payment Program (CAPP)

3%
Foster Care Child Care
Allowance Program (FCCCAP)

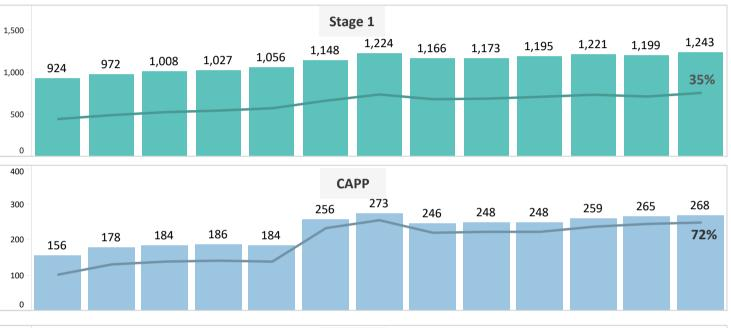
Ethnicity and Language

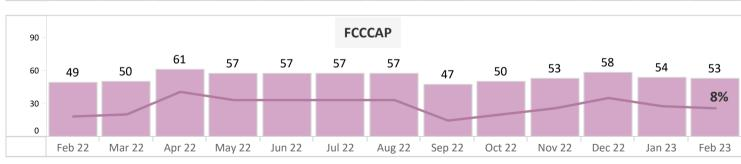


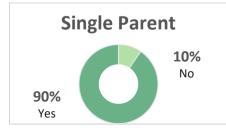


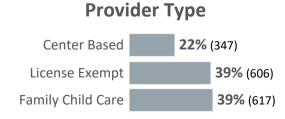


Child Care Individuals











		Medi	-Cal	CalFresh		CalWC	DRKs	General A	ssistance	IHSS		APS**		Child Welfare		Child Care	
Grand Total		478,536	100.0%	159,621	100.0%	18,685	100.0%	6,849	100.0%	27,371	100.0%	1,618	100.0%	1,467	100.0%	1,564	100.0%
Older Adults (65+)	Female	34,535	7.2%	20,750	13.0%	3	0.0%	224	3.3%	9,509	34.7%	848	52.4%	0	0.0%	252	16.1%
(03+)	Male	24,851	5.2%	13,974	8.8%	11	0.1%	161	2.4%	4,478	16.4%	566	35.0%	0	0.0%	292	18.7%
	Undefined	7	0.0%	4	0.0%	0	0.0%	0	0.0%	0	0.0%	67	4.1%	0	0.0%	0	0.0%
Adults (18-64)	Female	156,723	32.8%	46,180	28.9%	3,769	20.2%	2,196	32.1%	6,614	24.2%	74	4.6%	130	8.9%	273	17.5%
(20 04)	Male	133,534	27.9%	32,925	20.6%	928	5.0%	4,268	62.3%	4,862	17.8%	59	3.6%	105	7.2%	255	16.3%
	Undefined	11	0.0%	8	0.0%	0	0.0%	0	0.0%	0	0.0%	4	0.2%	0	0.0%	1	0.1%
Children (0-17)	Female	63,166	13.2%	22,547	14.1%	7,084	37.9%	0	0.0%	618	2.3%	0	0.0%	623	42.5%	236	15.1%
(0 17)	Male	65,707	13.7%	23,232	14.6%	6,889	36.9%	0	0.0%	1,290	4.7%	0	0.0%	608	41.4%	254	16.2%
	Undefined	2	0.0%	1	0.0%	1	0.0%	0	0.0%	0	0.0%	0	0.0%	1	0.1%	1	0.1%
Grand Tota	Grand Total		100.0%	159,621	100.0%	18,685	100.0%	6,849	100.0%	27,371	100.0%	1,618	100.0%	1,467	100.0%	1,564	100.0%
API*		98,928	20.7%	26,531	16.6%	911	4.9%	368	5.4%	11,371	41.5%	149	9.2%	81	5.5%	92	5.9%
Black	Black		13.5%	32,731	20.5%	7,598	40.7%	3,048	44.5%	7,651	28.0%	428	26.5%	629	42.9%	956	61.1%
Hispanic		143,958	30.1%	30,203	18.9%	4,502	24.1%	652	9.5%	2,754	10.1%	122	7.5%	582	39.7%	352	22.5%
Native Amer	ican	1,019	0.2%	360	0.2%	39	0.2%	33	0.5%	77	0.3%	8	0.5%	5	0.3%	40	2.6%
Other		156	0.0%	12	0.0%	0	0.0%	0	0.0%	2,296	8.4%	312	19.3%	10	0.7%	29	1.9%
White		170,012	35.5%	69,784	43.7%	5,635	30.2%	2,748	40.1%	3,222	11.8%	599	37.0%	160	10.9%	95	6.1%
Language		478,536	100.0%	159,621	100.0%	18,685	100.0%	6,849	100.0%	27,371	100.0%	1,618	100.0%	1,467	100.0%	1,564	100.0%
English		313,720	65.6%	116,504	73.0%	15,341	82.1%	6,459	94.3%	14,763	53.9%	1,296	80.1%	1,290	87.9%	1,492	95.4%
Cambodian		524	0.1%	413	0.3%	7	0.0%	4	0.1%	271	1.0%	1	0.1%	0	0.0%	0	0.0%
Chinese		33,885	7.1%	14,224	8.9%	67	0.4%	97	1.4%	5,806	21.2%	37	2.3%	8	0.5%	6	0.4%
Farsi		2,310	0.5%	1,455	0.9%	417	2.2%	13	0.2%	862	3.1%	3	0.2%	2	0.1%	8	0.5%
Other		10,565	2.2%	3,781	2.4%	655	3.5%	84	1.2%	1,761	6.4%	193	11.9%	9	0.6%	6	0.4%
Other Asian		4,022	0.8%	1,378	0.9%	13	0.1%	33	0.5%	1,086	4.0%	23	1.4%	1	0.1%	3	0.2%
Spanish		104,784	21.9%	18,397	11.5%	2,156	11.5%	121	1.8%	1,724	6.3%	59	3.6%	156	10.6%	47	3.0%
Vietnamese		8,726	1.8%	3,469	2.2%	29	0.2%	38	0.6%	1,098	4.0%	6	0.4%	1	0.1%	2	0.1%

Data in this report represent estimates of service delivery units and summary counts. Actual counts may vary from 0% to 5% from similarly published reports.

Definitions of terms appear on the last page

^{*}Asian/Pacific Islande

^{**} as of January 2022, APS Age Groups are Adults (18-59) and Older Adults (60+)

		Medi-Cal		CalFresh		CalWORKs		General Assistance		IHSS		APS		Child Welfare		Child Care	
Total Persons		478,536	100.0%	159,621	100.0%	18,685	100.0%	6,849	100.0%	27,371	100.0%	1,618	100.0%	1,467	100.0%	1,564	100.0%
North County	Alameda	16,784	3.5%	5,947	3.7%	657	3.5%	149	2.2%	1,127	4.1%	86	5.3%	34	2.3%	47	3.0%
	Albany	3,519	0.7%	737	0.5%	76	0.4%	11	0.2%	82	0.3%	14	0.9%	4	0.3%	4	0.3%
	Berkeley	18,362	3.8%	10,464	6.6%	461	2.5%	412	6.0%	1,289	4.7%	155	9.6%	42	2.9%	50	3.2%
	Emeryville	2,749	0.6%	1,059	0.7%	134	0.7%	49	0.7%	251	0.9%	23	1.4%	3	0.2%	29	1.9%
	Oakland	177,512	37.1%	71,144	44.6%	9,832	52.6%	4,119	60.1%	11,774	43.0%	578	35.7%	473	32.2%	768	49.1%
	Piedmont	559	0.1%	127	0.1%	2	0.0%	2	0.0%	30	0.1%	12	0.7%	1	0.1%	0	0.0%
Tri-City	Fremont	42,902	9.0%	11,437	7.2%	1,265	6.8%	381	5.6%	2,670	9.8%	116	7.2%	53	3.6%	90	5.8%
	Newark	11,205	2.3%	2,791	1.7%	267	1.4%	67	1.0%	667	2.4%	27	1.7%	11	0.7%	19	1.2%
	Union City	18,987	4.0%	5,208	3.3%	491	2.6%	98	1.4%	1,311	4.8%	44	2.7%	28	1.9%	41	2.6%
Central	Castro Valley	11,558	2.4%	2,955	1.9%	247	1.3%	78	1.1%	580	2.1%	52	3.2%	28	1.9%	23	1.5%
County	Hayward	72,837	15.2%	20,289	12.7%	2,458	13.2%	751	11.0%	3,178	11.6%	204	12.6%	119	8.1%	224	14.3%
	San Leandro	41,592	8.7%	13,275	8.3%	1,238	6.6%	328	4.8%	2,233	8.2%	142	8.8%	85	5.8%	127	8.1%
	San Lorenzo	11,156	2.3%	3,289	2.1%	313	1.7%	87	1.3%	494	1.8%	23	1.4%	17	1.2%	20	1.3%
Tri-Valley	Dublin	8,933	1.9%	2,315	1.5%	200	1.1%	38	0.6%	600	2.2%	26	1.6%	20	1.4%	20	1.3%
	Livermore	15,421	3.2%	3,844	2.4%	416	2.2%	134	2.0%	559	2.0%	60	3.7%	43	2.9%	58	3.7%
	Pleasanton	8,806	1.8%	1,924	1.2%	176	0.9%	38	0.6%	461	1.7%	44	2.7%	13	0.9%	20	1.3%
Other	Other	15,654	3.3%	2,816	1.8%	452	2.4%	107	1.6%	65	0.2%	12	0.7%	493	33.6%	24	1.5%

Cases by Program and City of Residence

		Medi-Cal		CalFresh		CalWORKs		General Assistance		IHSS		APS		Child Welfare		Child Care	
Total Cases		270,690	100.0%	99,335	100.0%	7,854	100.0%	6,792	100.0%	27,371	100.0%	1,618	100.0%	1,467	100.0%	1,564	100.0%
North County	Alameda	9,678	3.6%	3,592	3.6%	252	3.2%	148	2.2%	1,127	4.1%	86	5.3%	34	2.3%	47	3.0%
	Albany	1,931	0.7%	442	0.4%	25	0.3%	11	0.2%	82	0.3%	14	0.9%	4	0.3%	4	0.3%
	Berkeley	13,285	4.9%	8,988	9.0%	202	2.6%	412	6.1%	1,289	4.7%	155	9.6%	42	2.9%	50	3.2%
	Emeryville	1,798	0.7%	731	0.7%	52	0.7%	49	0.7%	251	0.9%	23	1.4%	3	0.2%	29	1.9%
	Oakland	100,531	37.1%	44,408	44.7%	4,265	54.3%	4,103	60.4%	11,774	43.0%	578	35.7%	473	32.2%	768	49.1%
	Piedmont	395	0.1%	96	0.1%	1	0.0%	2	0.0%	30	0.1%	12	0.7%	1	0.1%	0	0.0%
Tri-City	Fremont	23,922	8.8%	6,600	6.6%	477	6.1%	369	5.4%	2,670	9.8%	116	7.2%	53	3.6%	90	5.8%
	Newark	6,069	2.2%	1,671	1.7%	115	1.5%	66	1.0%	667	2.4%	27	1.7%	11	0.7%	19	1.2%
	Union City	10,462	3.9%	2,990	3.0%	193	2.5%	95	1.4%	1,311	4.8%	44	2.7%	28	1.9%	41	2.6%
Central County	Castro Valley	6,424	2.4%	1,792	1.8%	103	1.3%	78	1.1%	580	2.1%	52	3.2%	28	1.9%	23	1.5%
	Hayward	38,485	14.2%	11,808	11.9%	1,014	12.9%	739	10.9%	3,178	11.6%	204	12.6%	119	8.1%	224	14.3%
	San Leandro	22,130	8.2%	7,711	7.8%	520	6.6%	328	4.8%	2,233	8.2%	142	8.8%	85	5.8%	127	8.1%
	San Lorenzo	5,934	2.2%	1,927	1.9%	142	1.8%	86	1.3%	494	1.8%	23	1.4%	17	1.2%	20	1.3%
Tri-Valley	Dublin	5,058	1.9%	1,294	1.3%	74	0.9%	36	0.5%	600	2.2%	26	1.6%	20	1.4%	20	1.3%
	Livermore	8,486	3.1%	2,188	2.2%	176	2.2%	128	1.9%	559	2.0%	60	3.7%	43	2.9%	58	3.7%
	Pleasanton	5,163	1.9%	1,206	1.2%	73	0.9%	36	0.5%	461	1.7%	44	2.7%	13	0.9%	20	1.3%
Other	Other	10,939	4.0%	1,891	1.9%	170	2.2%	106	1.6%	65	0.2%	12	0.7%	493	33.6%	24	1.5%

Definition of Terms

CalWORKs

Two Parent Families: Families with children living in the home with two non-disabled, natural or adoptive parents.

Safety Net: Families with children living in the home whose natural or adoptive parents are ineligible or excluded from receiving assistance.

Temporary Assistance for Needy Families (TANF) Timed-Out: Families with children living in the home whose parents are ineligible to receive assistance because an adult head-of-household or spouse of a head-of-household has received federal TANF assistance for a total of 48 cumulative months.

Child-Only (Zero Parent): Families with children living in the home whose parents are ineligible to receive assistance.

Total Clients in Welfare to Work: All active CalWORKs adults who have been registered into the Welfare to Work (WTW) program. WTW is the mandatory employment and training program for CalWORKs adults. Clients must register for WTW unless exempted for a condition that prevents them from working. Not all registered WTW clients are actively engaged in the program, as they may be scheduled for activities that have not yet begun, between activities, or non-compliant prior to sanction.

Subsidized Work and Community Experience: Includes public or private sector employment under the close supervision of the activity provider that helps provide basic job skills and can help lead to eventual unsubsidized employment.

Paying Jobs: Includes unsubsidized and subsidized, public and private sector jobs and self-employment.

CalFresh

Non-Assistance CalFresh Individuals: Client receives CalFresh assistance but does not receive a monthly cash grant under the California Work Opportunity and Responsibility to Kids (CalWORKs) program or other state-funded program.

All CalFresh Individuals: All clients receiving CalFresh.

Non-Assistance CalFresh Caseloads: Non-Assistance CalFresh recipients are those who get CalFresh each month, but do not receive a monthly cash grant under the California Work Opportunity and Responsibility to Kids (CalWORKs) program.

All CalFresh Caseloads: All cases receiving CalFresh.

Child Welfare

Non-Minor Dependents: Youth ages 18-20 in Extended Foster Care under AB12.

SILP: Supervised Independent Living Placement.

Guardian Home: Placement with court-appointed legal guardian.

Relative/NREFM: Relative/Non-Relative Extended Family Member.

Group Home: 24-Hour staffed residential and/or treatment facility for foster youth.

Foster Family Home: County licensed foster care home.

Foster Family Agency Home: Foster home certified by a Foster Family Agency.

STRTP: Short Term Residential Therapeutic Program.

THP+FC: Transitional Housing Program plus Foster Care, which provides supportive housing for older teens and non-minor dependents.

Child Care

CalWORKs Stage One: Supports a family's access to immediate and continuous child care as parents/caregivers participate in their welfare-to-work activities.

California Alternative Payment Program (CAPP): Provides child care to low to moderate income families. Families must be working, enrolled in training towards a vocational goal, physically or mentally incapacitated, or seeking employment.

Foster Care Child Care Allowance Program (FCCCAP): Provides a time limited "bridge" to longer term child care solutions. The program is used at the time of placement to stabilize children in the best possible setting.

Single Parent: Sole parent/caretaker who lives with and is legally/financially responsible for the child.

Licensed Family Child Care (FCC): A business which provides child care in an individual's private home. FCCs vary widely from a home that can care for a few children up to a large family child care home that cares for up to 14 children.

Center-Based Program (also known as "Child Care Center" or "Day Care Center"): Any child care facility of any capacity, other than a family child care home as defined in Education Code Section 102352f.(1).

License-Exempt: Child care providers who can operate legally without a license.