

Respect | Integrity | Customer Service | Responsibility | Initiative

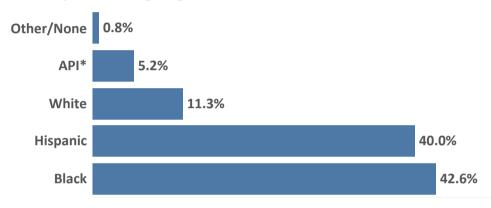
MONTHLY REPORT JULY 2023

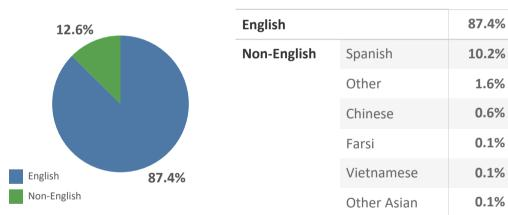
This report provides a summary of Child Welfare Services, CalWORKs, CalFresh, Medi-Cal, General Assistance, Adult Protective Services, In-Home Supportive Services, Area Agency on Aging, and Child Care programs by persons and cases per month.

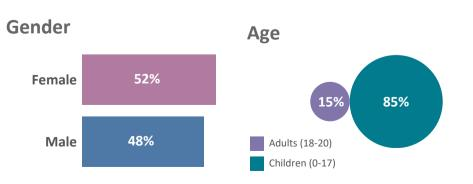
Our agency serves almost one in three Alameda County residents, totaling approximately 530,000 people. We work collectively and in partnership with over 150 organizations to serve the needs of the community. The data represent estimates of service delivery units and summary counts in June 2023 unless otherwise specified. Actual counts may vary from 0% to 5% from similarly published reports.









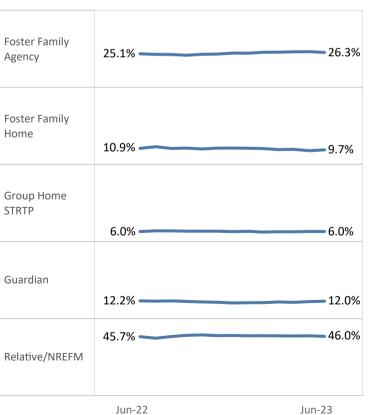


Data in this report represent estimates of service delivery units and summary counts. Actual counts may vary from 0% to 5% from similarly published reports.

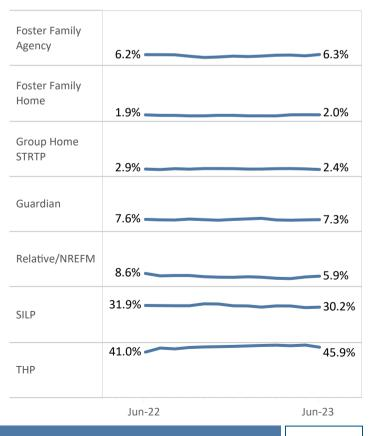
Child Welfare (CW) provides services to improve the lives of children and families in Alameda County by serving children and youth who have experienced, or are at risk of experiencing, abuse or neglect.

Child Welfare Children and Child Welfare Children and Non-Minor **Dependents in Out-Of-Home Placements Non-Minor Dependent Youth in Cases** 1,258 -**-1,185** Children 0-17 Children 0 - 17 769 -**-**750 Non-minor Non-minor dependents 18+ dependents 18+ 248 -229 210 -205 Jun-22 Jun-23 Jun-22 Jun-23

Child Welfare Children 0 - 17 in Placement by Placement Type



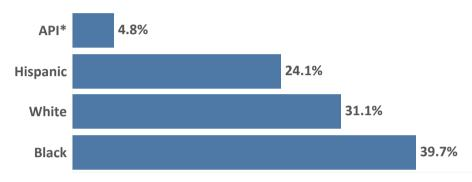
AB 12: Child Welfare Non-Minor Dependent Youth 18+ in Placement by Placement Type

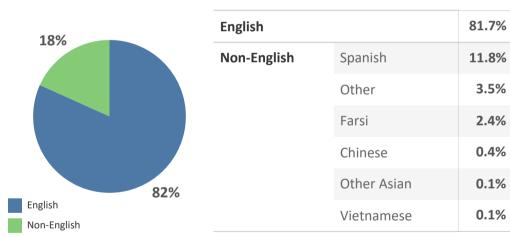


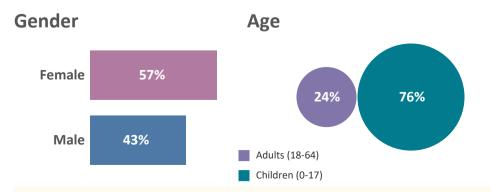
Definitions of terms appear on the last page *Asian and Pacific Islander

Page 1



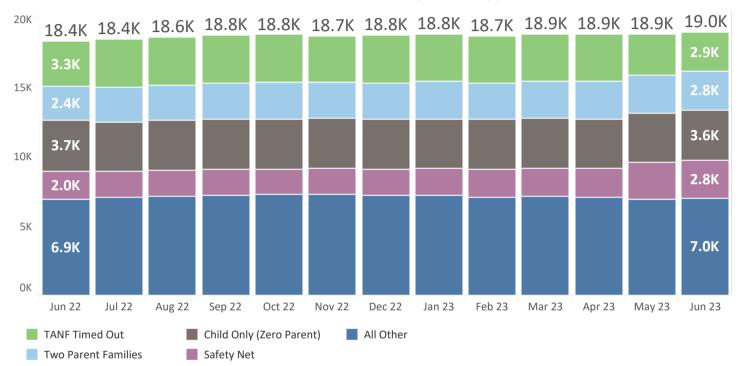




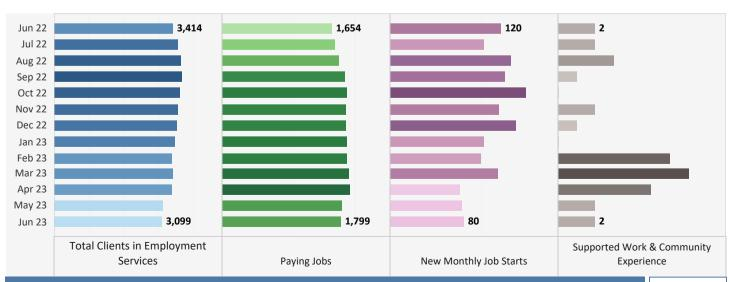


The California Work Opportunity and Responsibility to Kids (CalWORKs) Program provides time-limited cash aid, employment assistance and employment support services to eligible adults with children. Welfare to Work (WTW) is the mandatory employment and training program for CalWORKs adults. Clients must register for WTW unless exempted for a condition that prevents them from working.

CalWORKs Individuals by Case Type

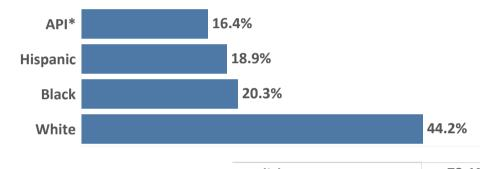


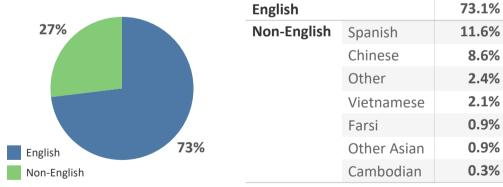
Welfare to Work Individuals

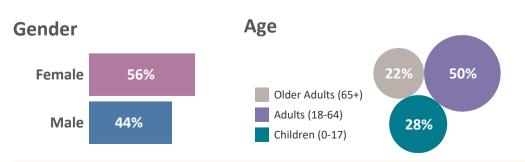


Definitions of terms appear on the last page *Asian and Pacific Islander

CalFresh Cal	% Difference		
2022	June	89.1K	
2023	+14.0%		
NA CalFres	% Difference		
2022	June	84.6K	

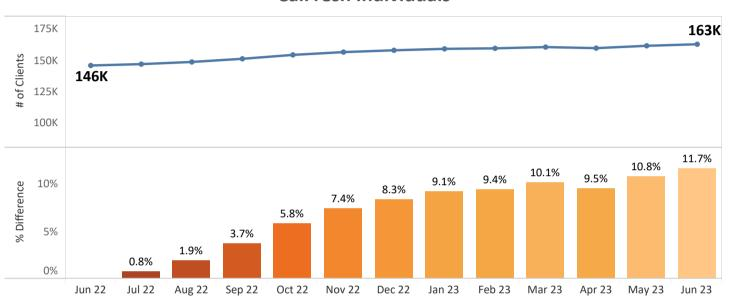




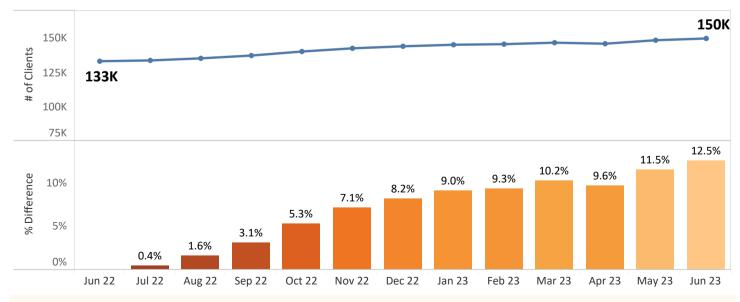


CalFresh (formerly known as Food Stamps) is California's version of the federal Supplemental Nutrition Assistance Program (SNAP). The CalFresh program helps to improve the health and well-being of qualified households and individuals by providing them a means to meet their nutritional needs. Non-Assistance CalFresh individuals do not receive a monthly cash grant under CalWORKs (California Work Opportunity and Responsibility to Kids).

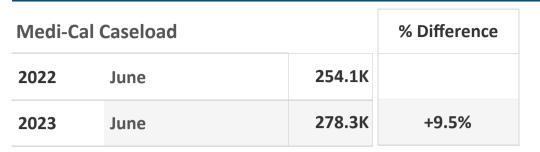
CalFresh Individuals



Non-Assistance (NA) CalFresh Individuals

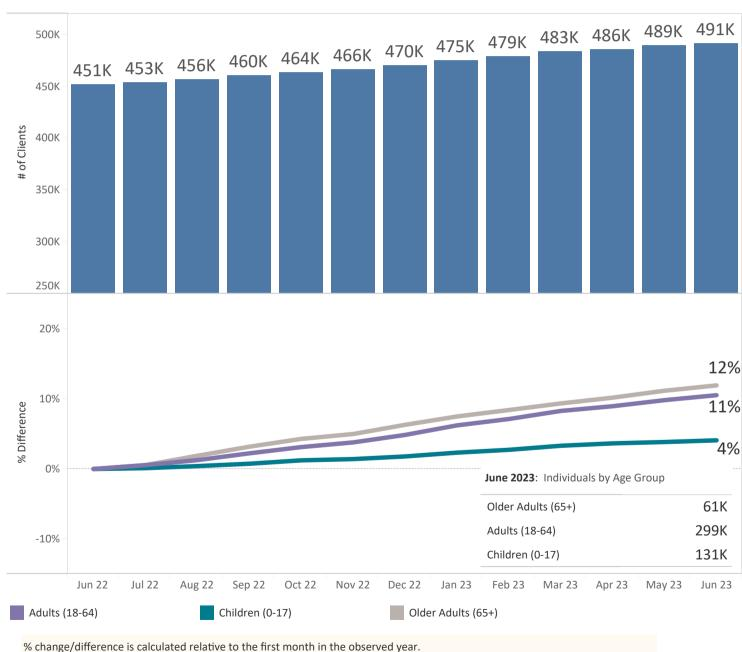


% change/difference is calculated relative to the first month in the observed year.

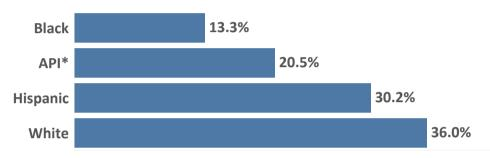



Medi-Cal is a public health insurance program which provides needed health care services for economically stressed individuals including families with children, older adults, persons with disabilities, foster care, pregnant women, and economically stressed people with specific diseases such as tuberculosis, breast cancer, or HIV/AIDS. Medi-Cal is financed equally by the state and federal government.

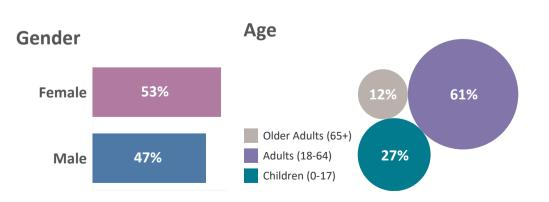
Medi-Cal Individuals





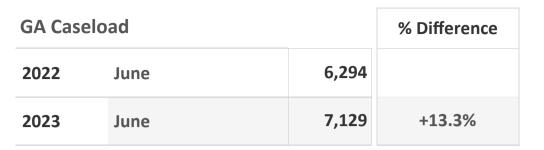


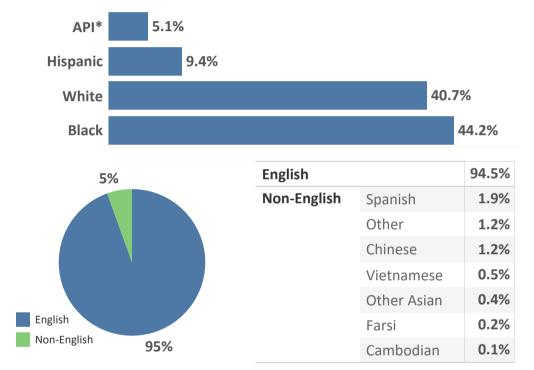


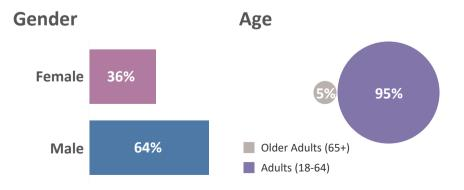


Data in this report represent estimates of service delivery units and summary counts. Actual counts may vary from 0% to 5% from similarly published reports. Reported numbers and percents shown here correspond to Medi-Cal clients enrolled by SSA.

Definitions of terms appear on the last page *Asian and Pacific Islander

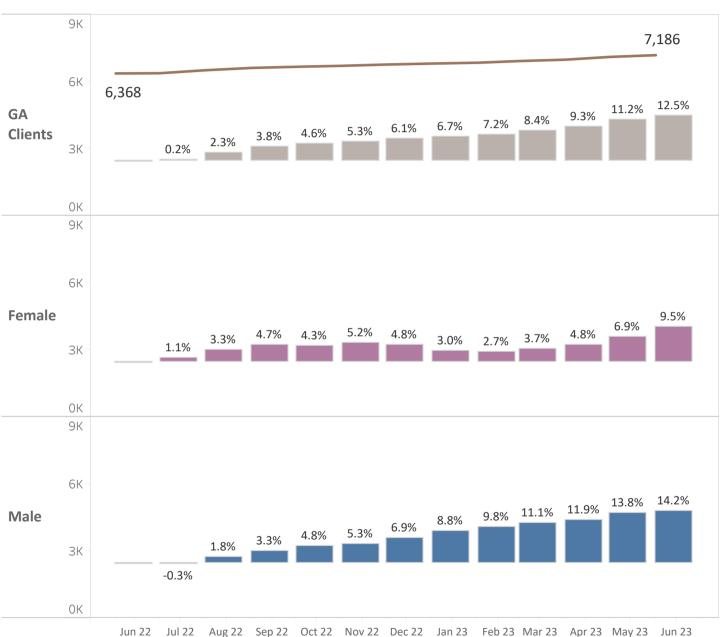






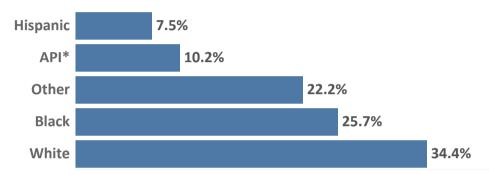
General Assistance (GA) provides cash aid to adults and emancipated minors who are legal residents of Alameda County and who have no other means of financial support.

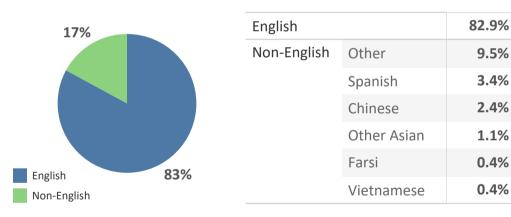
General Assistance Individuals

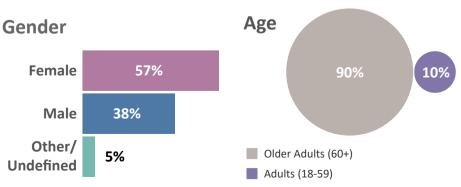


% change/difference is calculated relative to the first month in the observed year.





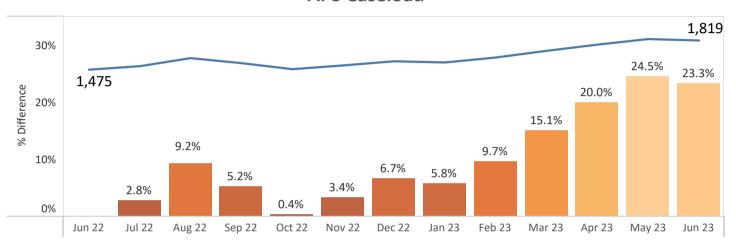




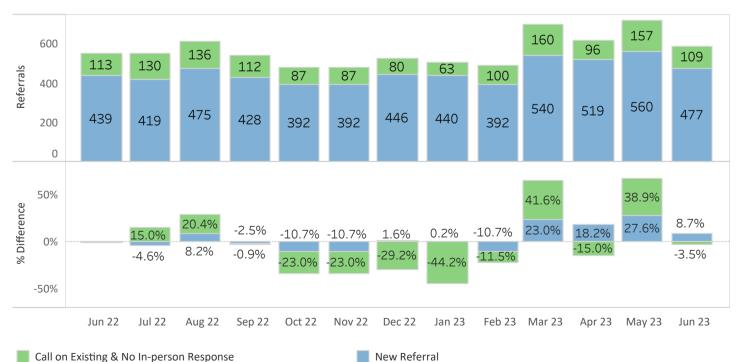
Data in this report represent estimates of service delivery units and summary counts. Actual counts may vary from 0% to 5% from similarly published reports.

Alameda County Division of Adult Protection (DAP) consists of Adult Protective Services (APS), Office of the Public Guardian-Conservator (PG/PC), and the Public Administrator's Office (PA). Together these programs provide a continuum of services that form a safety net for vulnerable adults.

APS Caseload



APS Referrals

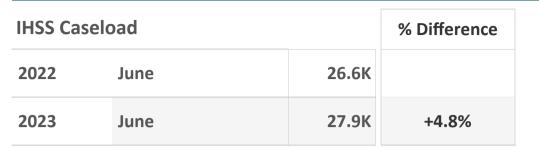


% change/difference is calculated relative to the first month in the observed year.

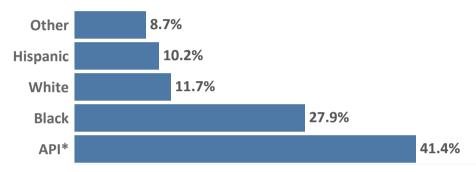
Definitions of terms appear on the last page

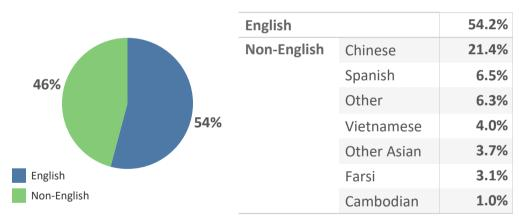
*Asian and Pacific Islander

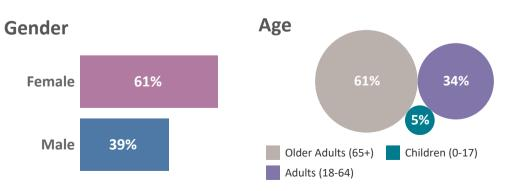
In-Home Supportive Services



Ethnicity and Language



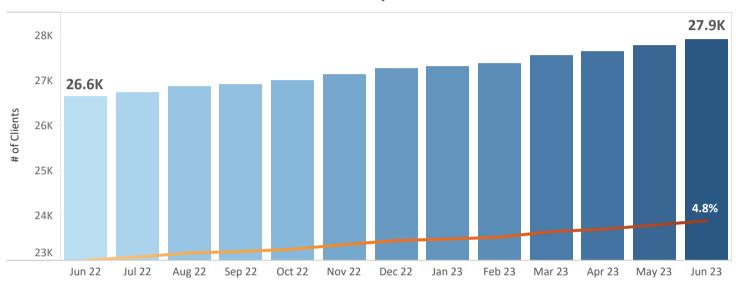




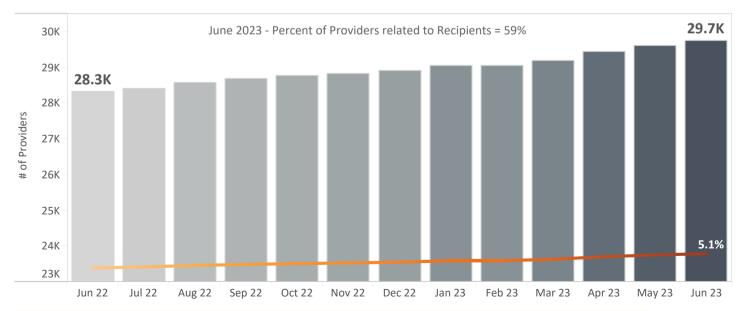
Data in this report represent estimates of service delivery units and summary counts. Actual counts may vary from 0% to 5% from similarly published reports.

IHSS (In-Home Supportive Services) provides in-home care for the elderly and persons with disabilities to support them in their own homes and communities, rather than placing them in more restrictive and expensive institutional care settings.

IHSS Recipients



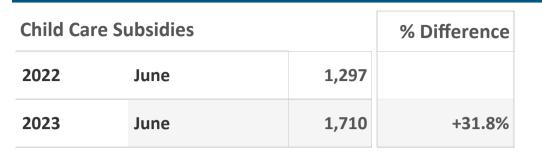
IHSS Providers



% change/difference is calculated relative to the first month in the observed year.

Definitions of terms appear on the last page *Asian and Pacific Islander

Page 7



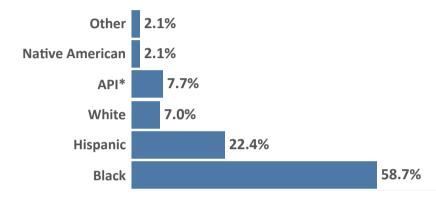
Child care subsidies are made available to eligible families on a time-limited basis. These subsidies are vital to finding and maintaining employment, education, and training for families and providing an opportunity to support a child's development.


1,710Children June 2023

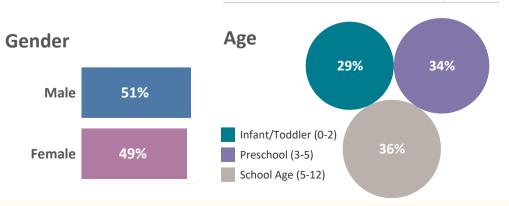
80% CalWORKs Stage 1 17%
California Alternative
Payment Program (CAPP)

3%
Foster Care Child Care
Allowance Program (FCCCAP)

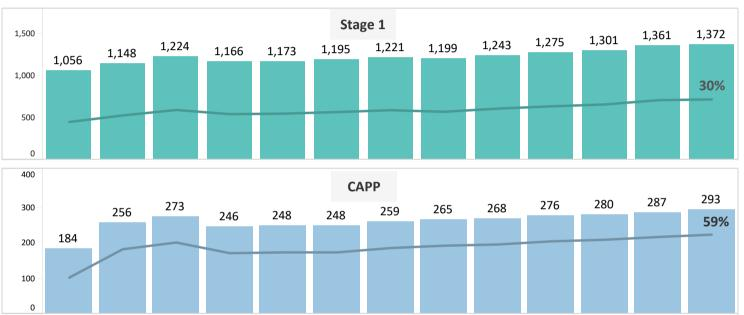
Ethnicity and Language

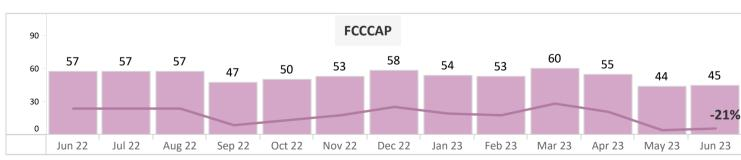


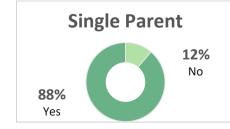


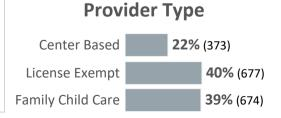


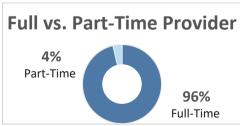
Child Care Individuals











Demographics by Program - Individuals

	Medi-Cal		-Cal	CalFresh		CalWORKs		General Assistance		IHSS		APS**		Child Welfare		Child Care	
Grand Tota	l	491,378	100.0%	162,899	100.0%	19,019	100.0%	7,186	100.0%	27,901	100.0%	1,819	100.0%	1,414	100.0%	1,710	100.0%
Older Adults	Female	35,605	7.2%	21,187	13.0%	3	0.0%	214	3.0%	9,551	34.2%	940	51.7%	0	0.0%	292	17.1%
(65+)	Male	25,708	5.2%	14,330	8.8%	13	0.1%	158	2.2%	4,500	16.1%	605	33.3%	0	0.0%	330	19.3%
	Undefined	6	0.0%	4	0.0%	0	0.0%	0	0.0%	0	0.0%	93	5.1%	0	0.0%	0	0.0%
Adults	Female	161,165	32.8%	47,006	28.9%	3,617	19.0%	2,369	33.0%	6,804	24.4%	89	4.9%	128	9.1%	309	18.1%
(18-64)	Male	138,312	28.1%	33,939	20.8%	982	5.2%	4,444	61.8%	5,045	18.1%	91	5.0%	101	7.1%	279	16.3%
	Undefined	10	0.0%	11	0.0%	0	0.0%	1	0.0%	0	0.0%	1	0.1%	0	0.0%	1	0.1%
Children	Female	63,946	13.0%	22,831	14.0%	7,218	38.0%	0	0.0%	647	2.3%	0	0.0%	611	43.2%	233	13.6%
(0-17)	Male	66,624	13.6%	23,590	14.5%	7,186	37.8%	0	0.0%	1,354	4.9%	0	0.0%	573	40.5%	265	15.5%
	Undefined	2	0.0%	1	0.0%	0	0.0%	0	0.0%	0	0.0%	0	0.0%	1	0.1%	1	0.1%
Grand Tota	I	491,378	100.0%	162,899	100.0%	19,019	100.0%	7,186	100.0%	27,901	100.0%	1,819	100.0%	1,414	100.0%	1,710	100.0%
API*		100,562	20.5%	26,674	16.4%	914	4.8%	368	5.1%	11,543	41.4%	186	10.2%	74	5.2%	123	7.2%
Black		65,178	13.3%	33,060	20.3%	7,560	39.7%	3,176	44.2%	7,792	27.9%	467	25.7%	602	42.6%	1,007	58.9%
Hispanic		148,096	30.1%	30,783	18.9%	4,586	24.1%	677	9.4%	2,859	10.2%	137	7.5%	566	40.0%	388	22.7%
Native Ameri	ican	1,005	0.2%	349	0.2%	42	0.2%	37	0.5%	81	0.3%	14	0.8%	3	0.2%	36	2.1%
Other		157	0.0%	12	0.0%	0	0.0%	0	0.0%	2,350	8.4%	390	21.4%	9	0.6%	35	2.0%
White		176,380	35.9%	72,021	44.2%	5,917	31.1%	2,928	40.7%	3,276	11.7%	625	34.4%	160	11.3%	121	7.1%
Language		491,378	100.0%	162,899	100.0%	19,019	100.0%	7,186	100.0%	27,901	100.0%	1,819	100.0%	1,414	100.0%	1,710	100.0%
English		321,549	65.4%	119,085	73.1%	15,545	81.7%	6,791	94.5%	15,078	54.0%	1,508	82.9%	1,236	87.4%	1,616	94.5%
Cambodian		532	0.1%	410	0.3%	6	0.0%	6	0.1%	271	1.0%	0	0.0%	1	0.1%	0	0.0%
Chinese		34,162	7.0%	14,141	8.7%	68	0.4%	87	1.2%	5,943	21.3%	43	2.4%	8	0.6%	9	0.5%
Farsi		2,416	0.5%	1,487	0.9%	448	2.4%	13	0.2%	857	3.1%	8	0.4%	2	0.1%	16	0.9%
Other		10,994	2.2%	3,959	2.4%	671	3.5%	88	1.2%	1,809	6.5%	172	9.5%	20	1.4%	12	0.7%
Other Asian		4,035	0.8%	1,381	0.8%	13	0.1%	26	0.4%	1,028	3.7%	20	1.1%	2	0.1%	2	0.1%
Spanish		108,837	22.1%	18,947	11.6%	2,242	11.8%	137	1.9%	1,799	6.4%	61	3.4%	144	10.2%	53	3.1%
Vietnamese		8,853	1.8%	3,489	2.1%	26	0.1%	38	0.5%	1,116	4.0%	7	0.4%	1	0.1%	2	0.1%

^{*}Asian and Pacific Islander

^{**} as of January 2022, APS Age Groups are Adults (18-59) and Older Adults (60+)

Individuals by Program and City of Residence

		Medi	i-Cal	CalFr	resh	CalWORKs		General Assistance		IHSS		APS		Child Welfare		Child Care	
Total Persons		491,378	100.0%	162,899	100.0%	19,019	100.0%	7,186	100.0%	27,901	100.0%	1,819	100.0%	1,414	100.0%	1,710	100.0%
North County	Alameda	17,216	3.5%	6,119	3.8%	656	3.4%	170	2.4%	1,169	4.2%	113	6.2%	36	2.5%	41	2.4%
	Albany	3,582	0.7%	744	0.5%	64	0.3%	10	0.1%	85	0.3%	16	0.9%	3	0.2%	2	0.1%
	Berkeley	18,655	3.8%	10,423	6.4%	470	2.5%	415	5.8%	1,297	4.6%	208	11.4%	31	2.2%	56	3.3%
	Emeryville	2,806	0.6%	1,105	0.7%	132	0.7%	57	0.8%	249	0.9%	29	1.6%	3	0.2%	27	1.6%
	Oakland	181,403	36.9%	72,176	44.3%	9,818	51.6%	4,357	60.6%	11,942	42.8%	653	35.9%	462	32.7%	830	48.5%
	Piedmont	603	0.1%	137	0.1%	2	0.0%	4	0.1%	33	0.1%	6	0.3%	1	0.1%	0	0.0%
Tri-City	Fremont	44,478	9.1%	11,736	7.2%	1,332	7.0%	372	5.2%	2,731	9.8%	124	6.8%	49	3.5%	101	5.9%
	Newark	11,538	2.3%	2,845	1.7%	262	1.4%	57	0.8%	680	2.4%	34	1.9%	14	1.0%	26	1.5%
	Union City	19,429	4.0%	5,392	3.3%	469	2.5%	106	1.5%	1,325	4.7%	53	2.9%	21	1.5%	50	2.9%
Central	Castro Valley	11,935	2.4%	3,066	1.9%	232	1.2%	80	1.1%	586	2.1%	55	3.0%	24	1.7%	26	1.5%
County	Hayward	74,953	15.3%	20,742	12.7%	2,620	13.8%	793	11.0%	3,240	11.6%	196	10.8%	128	9.1%	237	13.9%
	San Leandro	42,418	8.6%	13,427	8.2%	1,296	6.8%	333	4.6%	2,316	8.3%	131	7.2%	106	7.5%	130	7.6%
	San Lorenzo	11,350	2.3%	3,288	2.0%	304	1.6%	101	1.4%	501	1.8%	19	1.0%	19	1.3%	22	1.3%
Tri-Valley	Dublin	9,170	1.9%	2,421	1.5%	197	1.0%	43	0.6%	603	2.2%	36	2.0%	19	1.3%	23	1.3%
	Livermore	15,875	3.2%	4,004	2.5%	475	2.5%	138	1.9%	577	2.1%	62	3.4%	35	2.5%	79	4.6%
	Pleasanton	9,182	1.9%	1,994	1.2%	178	0.9%	43	0.6%	473	1.7%	51	2.8%	13	0.9%	26	1.5%
Other	Other	16,785	3.4%	3,280	2.0%	512	2.7%	107	1.5%	94	0.3%	33	1.8%	450	31.8%	34	2.0%

Cases by Program and City of Residence

		Medi-Cal		CalFresh		CalWORKs		General Assistance		IHSS		APS		Child Welfare		Child Care	
Total Cases		278,280	100.0%	101,558	100.0%	8,123	100.0%	7,129	100.0%	27,901	100.0%	1,819	100.0%	1,414	100.0%	1,710	100.0%
North County	Alameda	9,931	3.6%	3,701	3.6%	256	3.2%	168	2.4%	1,169	4.2%	113	6.2%	36	2.5%	41	2.4%
	Albany	1,955	0.7%	453	0.4%	23	0.3%	10	0.1%	85	0.3%	16	0.9%	3	0.2%	2	0.1%
	Berkeley	13,489	4.8%	8,891	8.8%	217	2.7%	415	5.8%	1,297	4.6%	208	11.4%	31	2.2%	56	3.3%
	Emeryville	1,846	0.7%	782	0.8%	54	0.7%	57	0.8%	249	0.9%	29	1.6%	3	0.2%	27	1.6%
	Oakland	103,041	37.0%	45,155	44.5%	4,375	53.9%	4,339	60.9%	11,942	42.8%	653	35.9%	462	32.7%	830	48.5%
	Piedmont	418	0.2%	96	0.1%	1	0.0%	4	0.1%	33	0.1%	6	0.3%	1	0.1%	0	0.0%
Tri-City	Fremont	24,774	8.9%	6,759	6.7%	490	6.0%	364	5.1%	2,731	9.8%	124	6.8%	49	3.5%	101	5.9%
	Newark	6,243	2.2%	1,710	1.7%	111	1.4%	56	0.8%	680	2.4%	34	1.9%	14	1.0%	26	1.5%
	Union City	10,703	3.8%	3,105	3.1%	185	2.3%	104	1.5%	1,325	4.7%	53	2.9%	21	1.5%	50	2.9%
Central County	Castro Valley	6,645	2.4%	1,856	1.8%	105	1.3%	79	1.1%	586	2.1%	55	3.0%	24	1.7%	26	1.5%
	Hayward	39,634	14.2%	12,111	11.9%	1,064	13.1%	781	11.0%	3,240	11.6%	196	10.8%	128	9.1%	237	13.9%
	San Leandro	22,634	8.1%	7,792	7.7%	554	6.8%	333	4.7%	2,316	8.3%	131	7.2%	106	7.5%	130	7.6%
	San Lorenzo	6,047	2.2%	1,942	1.9%	141	1.7%	99	1.4%	501	1.8%	19	1.0%	19	1.3%	22	1.3%
Tri-Valley	Dublin	5,202	1.9%	1,360	1.3%	75	0.9%	39	0.5%	603	2.2%	36	2.0%	19	1.3%	23	1.3%
	Livermore	8,728	3.1%	2,316	2.3%	199	2.4%	133	1.9%	577	2.1%	62	3.4%	35	2.5%	79	4.6%
	Pleasanton	5,372	1.9%	1,255	1.2%	72	0.9%	42	0.6%	473	1.7%	51	2.8%	13	0.9%	26	1.5%
Other	Other	11,618	4.2%	2,274	2.2%	201	2.5%	106	1.5%	94	0.3%	33	1.8%	450	31.8%	34	2.0%

Definition of Terms

CalWORKs

Two Parent Families: Families with children living in the home with two non-disabled, natural or adoptive parents.

Safety Net: Families with children living in the home whose natural or adoptive parents are ineligible or excluded from receiving assistance.

Temporary Assistance for Needy Families (TANF) Timed-Out: Families with children living in the home whose parents are ineligible to receive assistance because an adult head-of-household or spouse of a head-of-household has received federal TANF assistance for a total of 48 cumulative months.

Child-Only (Zero Parent): Families with children living in the home whose parents are ineligible to receive assistance.

Total Clients in Welfare to Work: All active CalWORKs adults who have been registered into the Welfare to Work (WTW) program. WTW is the mandatory employment and training program for CalWORKs adults. Clients must register for WTW unless exempted for a condition that prevents them from working. Not all registered WTW clients are actively engaged in the program, as they may be scheduled for activities that have not yet begun, between activities, or non-compliant prior to sanction.

Subsidized Work and Community Experience: Includes public or private sector employment under the close supervision of the activity provider that helps provide basic job skills and can help lead to eventual unsubsidized employment.

Paying Jobs: Includes unsubsidized and subsidized, public and private sector jobs and self-employment.

CalFresh

Non-Assistance CalFresh Individuals: Client receives CalFresh assistance but does not receive a monthly cash grant under the California Work Opportunity and Responsibility to Kids (CalWORKs) program or other state-funded program.

All CalFresh Individuals: All clients receiving CalFresh.

Non-Assistance CalFresh Caseloads: Non-Assistance CalFresh recipients are those who get CalFresh each month, but do not receive a monthly cash grant under the California Work Opportunity and Responsibility to Kids (CalWORKs) program.

All CalFresh Caseloads: All cases receiving CalFresh.

Child Welfare

Non-Minor Dependents: Youth ages 18-20 in Extended Foster Care under AB12.

SILP: Supervised Independent Living Placement.

Guardian Home: Placement with court-appointed legal guardian.

Relative/NREFM: Relative/Non-Relative Extended Family Member.

Group Home: 24-Hour staffed residential and/or treatment facility for foster youth.

Foster Family Home: County licensed foster care home.

Foster Family Agency Home: Foster home certified by a Foster Family Agency.

STRTP: Short Term Residential Therapeutic Program.

THP+FC: Transitional Housing Program plus Foster Care, which provides supportive housing for older teens and non-minor dependents.

Child Care

CalWORKs Stage One: Supports a family's access to immediate and continuous child care as parents/caregivers participate in their welfare-to-work activities.

California Alternative Payment Program (CAPP): Provides child care to low to moderate income families. Families must be working, enrolled in training towards a vocational goal, physically or mentally incapacitated, or seeking employment.

Foster Care Child Care Allowance Program (FCCCAP): Provides a time limited "bridge" to longer term child care solutions. The program is used at the time of placement to stabilize children in the best possible setting.

Single Parent: Sole parent/caretaker who lives with and is legally/financially responsible for the child.

Licensed Family Child Care (FCC): A business which provides child care in an individual's private home. FCCs vary widely from a home that can care for a few children up to a large family child care home that cares for up to 14 children.

Center-Based Program (also known as "Child Care Center" or "Day Care Center"): Any child care facility of any capacity, other than a family child care home as defined in Education Code Section 102352f.(1).

License-Exempt: Child care providers who can operate legally without a license.