

Respect | Integrity | Customer Service | Responsibility | Initiative

MONTHLY REPORT AUGUST 2023

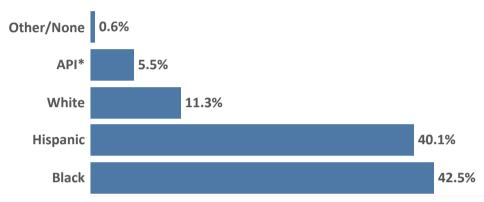
This report provides a summary of Child Welfare Services, CalWORKs, CalFresh, Medi-Cal, General Assistance, Adult Protective Services, In-Home Supportive Services, Area Agency on Aging, and Child Care programs by persons and cases per month.


Our agency serves almost one in three Alameda County residents, totaling approximately 524,000 people. We work collectively and in partnership with over 150 organizations to serve the needs of the community. The data represent estimates of service delivery units and summary counts in July 2023 unless otherwise specified. Actual counts may vary from 0% to 5% from similarly published reports.

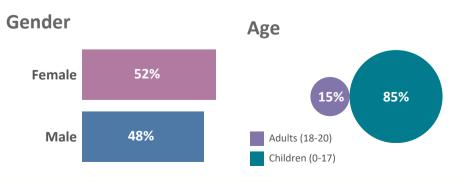






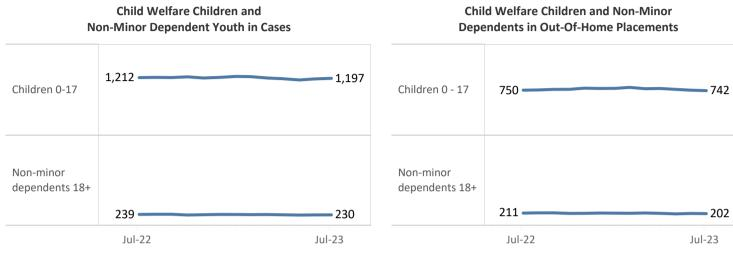






Data in this report represent estimates of service delivery units and summary counts. Actual counts may vary from 0% to 5% from similarly published reports.

Child Welfare (CW) provides services to improve the lives of children and families in Alameda County by serving children and youth who have experienced, or are at risk of experiencing, abuse or neglect.



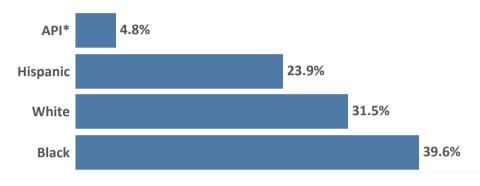
Child Welfare Children 0 - 17 AR 12: Child Walfara Non-Minor Dependent

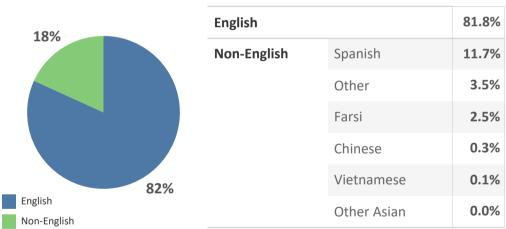
	Child Welfare Children 0 - 17 in Placement by Placement Type	•	AB 12: Child Welfare Non-Minor Dependent Youth 18+ in Placement by Placement Type							
Foster Family Agency	24.7%	26.1%	Foster Family Agency	6.2%	7.4%					
Foster Family			Foster Family Home	1.4%	1.5%					
Home	12.3%	9.4%	Group Home STRTP	2.4%	3.0%					
Group Home STRTP	6.5%	5.9%	Guardian	7.1%	6.9%					
Guardian			Relative/NREFM		5.4%					
	12.0%		SILP	31.8%	28.7%					
Relative/NREFM	44.5%	46.4%	THP	45.0%	47.0%					
	Jul-22	Jul-23		Jul-22	Jul-23					

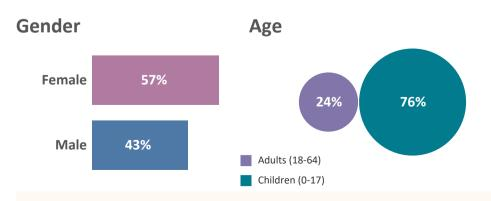


The California Work Opportunity and Responsibility to Kids (CalWORKs) Program provides time-limited cash aid, employment assistance and employment support services to eligible adults with children. Welfare to Work (WTW) is the mandatory employment and training program for CalWORKs adults. Clients must register for WTW unless exempted for a condition that prevents them from working.

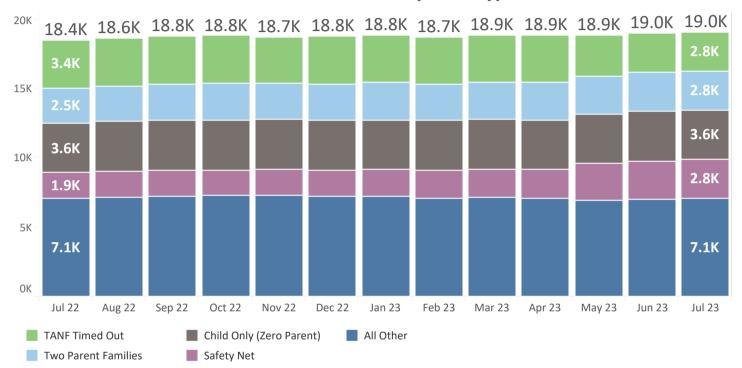
Ethnicity and Language



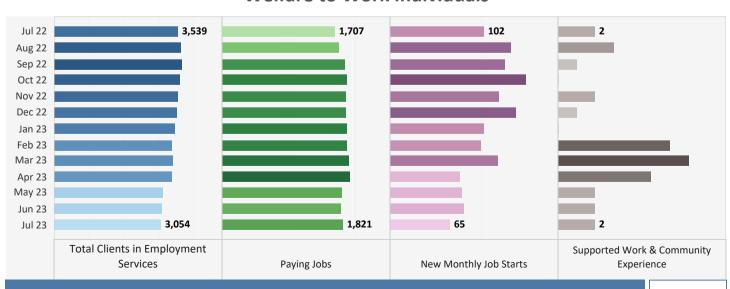




CalWORKs Individuals by Case Type

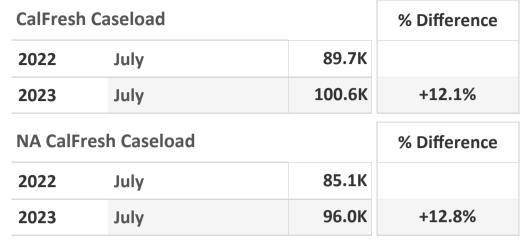


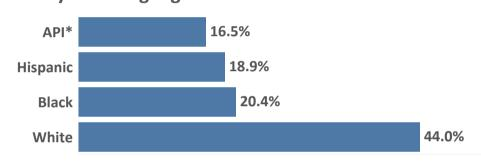
Welfare to Work Individuals

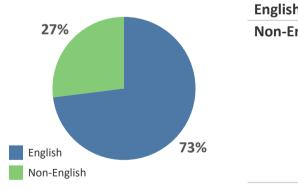


Definitions of terms appear on the last page *Asian and Pacific Islander

Data in this report represent estimates of service delivery units and summary counts. Actual counts may vary from 0% to 5% from similarly published reports.

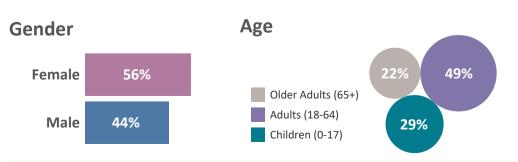






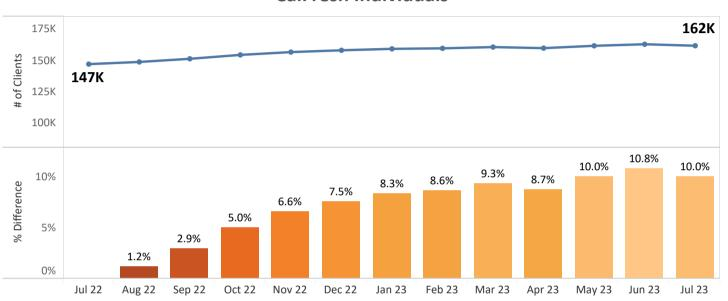
English		/3.0%
Non-English	Spanish	11.6%
	Chinese	8.7%
	Other	2.5%
	Vietnamese	2.1%
	Farsi	0.9%
	Other Asian	0.9%
	Cambodian	0.3%

72 00/

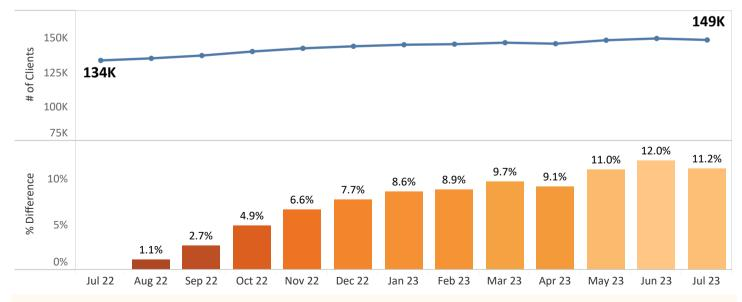


CalFresh (formerly known as Food Stamps) is California's version of the federal Supplemental Nutrition Assistance Program (SNAP). The CalFresh program helps to improve the health and well-being of qualified households and individuals by providing them a means to meet their nutritional needs. Non-Assistance CalFresh individuals do not receive a monthly cash grant under CalWORKs (California Work Opportunity and Responsibility to Kids).

CalFresh Individuals



Non-Assistance (NA) CalFresh Individuals



% change/difference is calculated relative to the first month in the observed year.

Black

API*

Hispanic

35%

English

Gender

Non-English

White



13.3%

English

65%

Non-English

20.5%

30.1%

Spanish

Chinese

Vietnamese

Other Asian

Cambodian

Other

Farsi

36.1%

65.5%

22.1%

7.0%

2.2%

1.8%

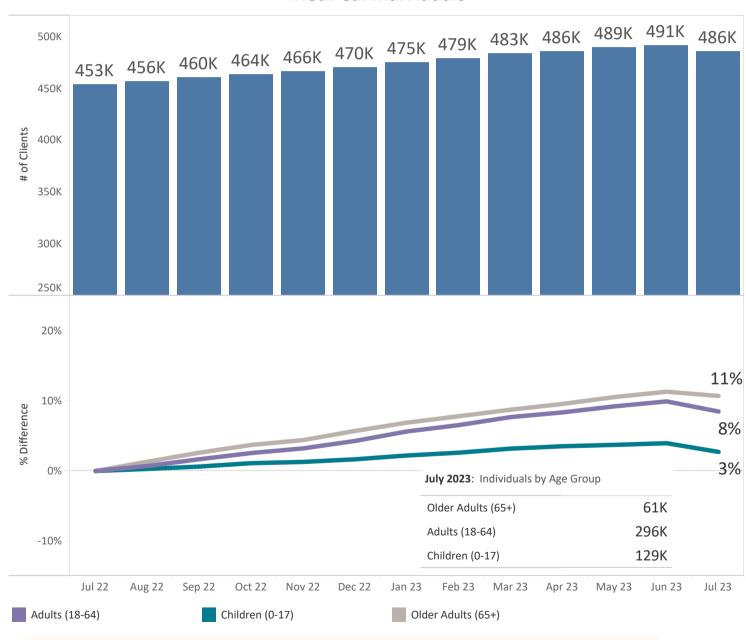
0.9%

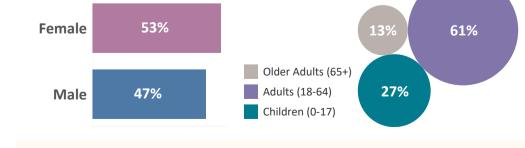
0.5%

0.1%

Medi-Cal is a public health insurance program which provides needed health care services for economically stressed individuals including families with children, older adults, persons with disabilities, foster care, pregnant women, and economically stressed people with specific diseases such as tuberculosis, breast cancer, or HIV/AIDS. Medi-Cal is financed equally by the state and federal government.

Medi-Cal Individuals





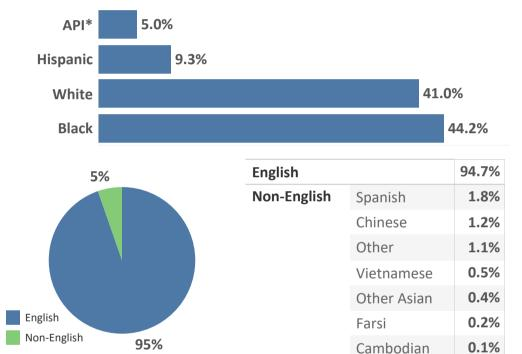
Age

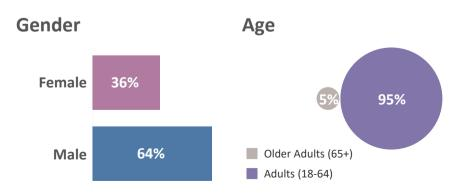
Data in this report represent estimates of service delivery units and summary counts. Actual counts may vary from 0% to 5% from similarly published reports. Reported numbers and percents shown here correspond to Medi-Cal clients enrolled by SSA.

Definitions of terms appear on the last page *Asian and Pacific Islander

% change/difference is calculated relative to the first month in the observed year.

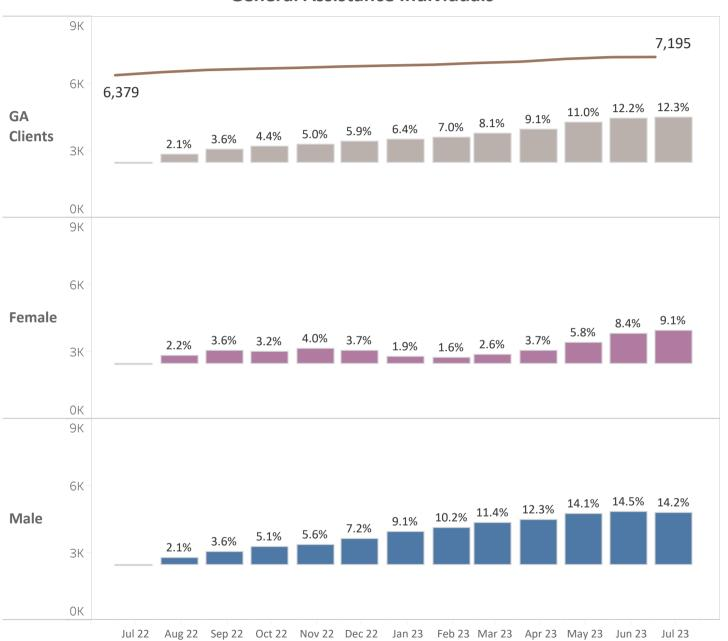




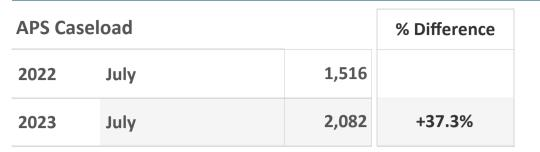


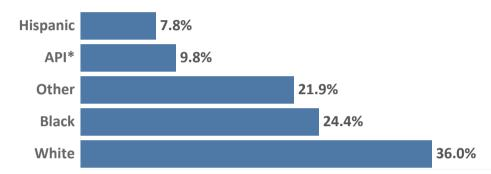
General Assistance (GA) provides cash aid to adults and emancipated minors who are legal residents of Alameda County and who have no other means of financial support.

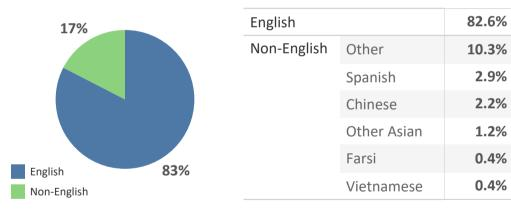
General Assistance Individuals

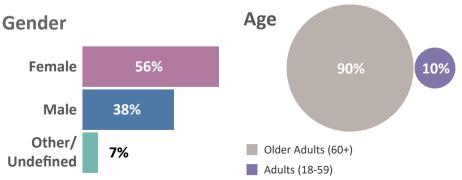


% change/difference is calculated relative to the first month in the observed year.





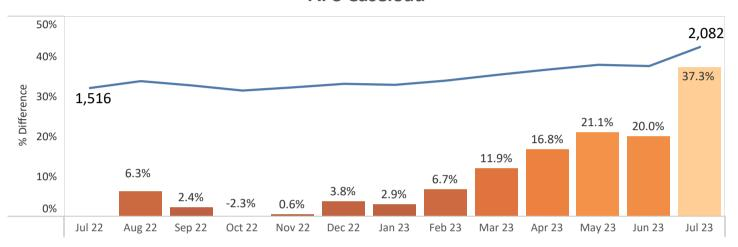




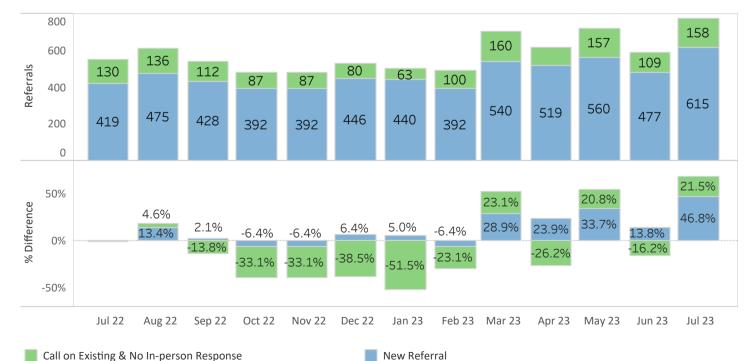
Data in this report represent estimates of service delivery units and summary counts. Actual counts may vary from 0% to 5% from similarly published reports.

Alameda County Division of Adult Protection (DAP) consists of Adult Protective Services (APS), Office of the Public Guardian-Conservator (PG/PC), and the Public Administrator's Office (PA). Together these programs provide a continuum of services that form a safety net for vulnerable adults.

APS Caseload



APS Referrals



% change/difference is calculated relative to the first month in the observed year.

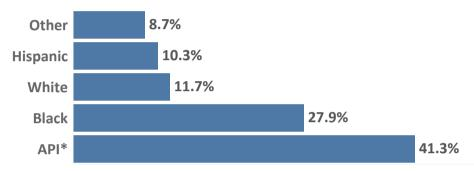
Definitions of terms appear on the last page

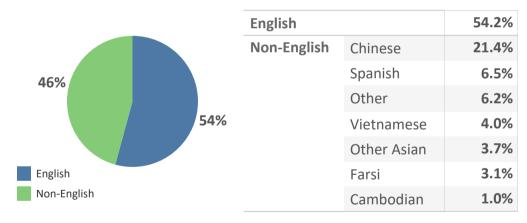
*Asian and Pacific Islander

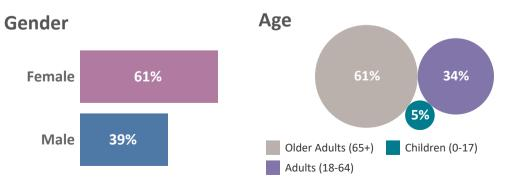
In-Home Supportive Services



Ethnicity and Language



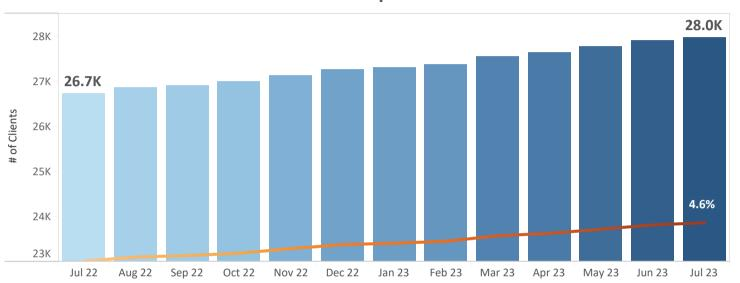




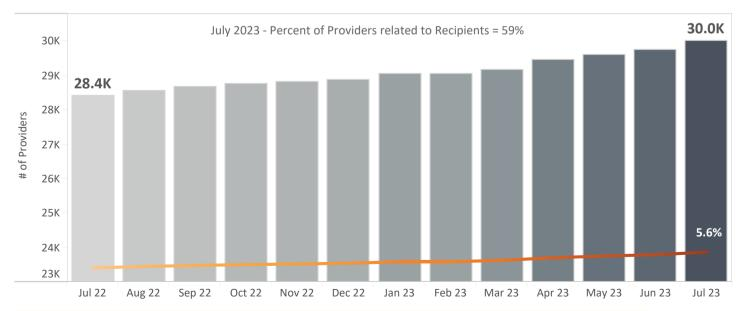
Data in this report represent estimates of service delivery units and summary counts. Actual counts may vary from 0% to 5% from similarly published reports.

IHSS (In-Home Supportive Services) provides in-home care for the elderly and persons with disabilities to support them in their own homes and communities, rather than placing them in more restrictive and expensive institutional care settings.

IHSS Recipients



IHSS Providers



% change/difference is calculated relative to the first month in the observed year.

Definitions of terms appear on the last page *Asian and Pacific Islander

Page 7



Child care subsidies are made available to eligible families on a time-limited basis. These subsidies are vital to finding and maintaining employment, education, and training for families and providing an opportunity to support a child's development.

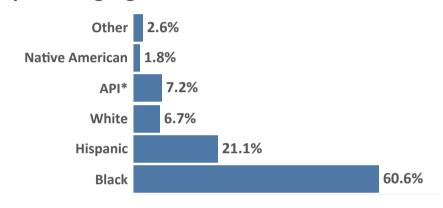
1,753Children July 2023

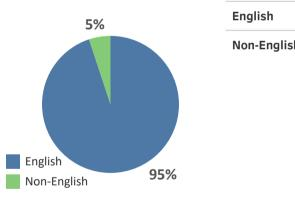
81%
CalWORKs Stage 1

16%
California Alternative
Payment Program (CAPP)

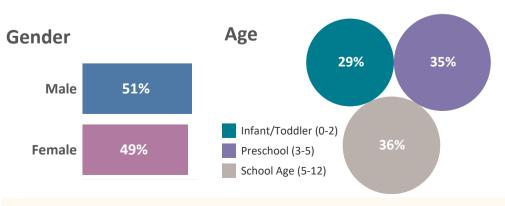
3%
Foster Care Child Care
Allowance Program (FCCCAP)

Ethnicity and Language

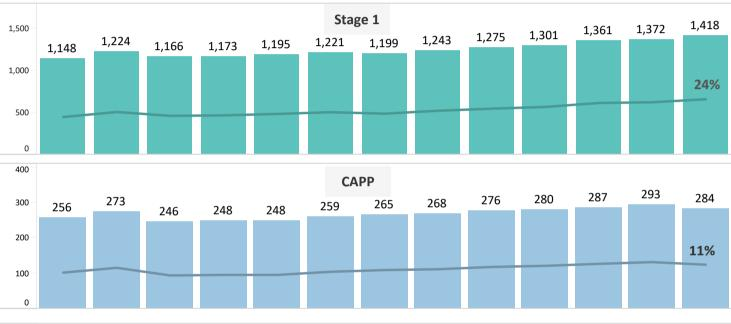


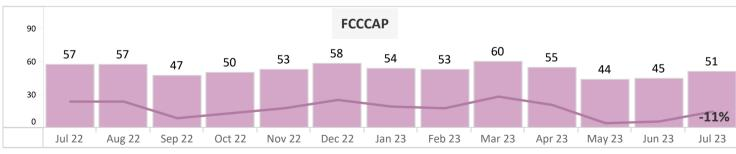


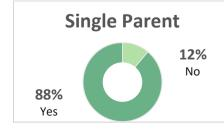
English		94.9%
Non-English	Spanish	2.8%
	Farsi	1.0%
	Other non-English	0.6%
	Chinese	0.5%
	Tagalog	0.1%
	Vietnamese	0.1%

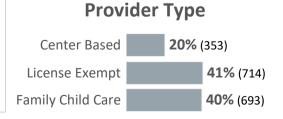


Child Care Individuals











Medi-Cal		CalFresh		CalWORKs		Compand	ssistansa	IHSS		APS**		Child Welfare		Child Care			
			Ivicui-Cai		esn	Calvonks		General A	ssistance	ПОЭ		Ars		Ciliu Wellare		Chila	Care
Grand Tota	ıl	485,549	100.0%	161,708	100.0%	19,033	100.0%	7,195	100.0%	27,969	100.0%	2,082	100.0%	1,427	100.0%	1,753	100.0%
Older Adults	Female	35,400	7.3%	21,288	13.2%	3	0.0%	209	2.9%	9,564	34.2%	1,069	51.3%	0	0.0%	308	17.6%
(65+)	Male	25,580	5.3%	14,413	8.9%	10	0.1%	155	2.2%	4,497	16.1%	680	32.7%	0	0.0%	318	18.1%
	Undefined	6	0.0%	4	0.0%	0	0.0%	0	0.0%	0	0.0%	132	6.3%	0	0.0%	0	0.0%
Adults (18-64)	Female	159,182	32.8%	46,306	28.6%	3,585	18.8%	2,392	33.2%	6,843	24.5%	95	4.6%	131	9.2%	319	18.2%
(18-04)	Male	136,359	28.1%	33,534	20.7%	921	4.8%	4,438	61.7%	5,056	18.1%	102	4.9%	99	6.9%	300	17.1%
	Undefined	12	0.0%	12	0.0%	0	0.0%	1	0.0%	0	0.0%	4	0.2%	0	0.0%	1	0.1%
Children	Female	63,195	13.0%	22,686	14.0%	7,243	38.1%	0	0.0%	646	2.3%	0	0.0%	615	43.1%	230	13.1%
(0-17)	Male	65,813	13.6%	23,464	14.5%	7,271	38.2%	0	0.0%	1,363	4.9%	0	0.0%	581	40.7%	276	15.7%
	Undefined	2	0.0%	1	0.0%	0	0.0%	0	0.0%	0	0.0%	0	0.0%	1	0.1%	1	0.1%
Grand Tota	ıl	485,549	100.0%	161,708	100.0%	19,033	100.0%	7,195	100.0%	27,969	100.0%	2,082	100.0%	1,427	100.0%	1,753	100.0%
API*		99,447	20.5%	26,629	16.5%	908	4.8%	362	5.0%	11,560	41.3%	205	9.8%	78	5.5%	123	7.0%
Black		64,387	13.3%	32,985	20.4%	7,533	39.6%	3,179	44.2%	7,811	27.9%	509	24.4%	607	42.5%	1,072	61.2%
Hispanic		145,691	30.0%	30,575	18.9%	4,558	23.9%	670	9.3%	2,882	10.3%	162	7.8%	572	40.1%	364	20.8%
Native Amer	ican	994	0.2%	350	0.2%	42	0.2%	34	0.5%	81	0.3%	14	0.7%	3	0.2%	32	1.8%
Other		153	0.0%	12	0.0%	0	0.0%	0	0.0%	2,353	8.4%	442	21.2%	6	0.4%	43	2.5%
White		174,877	36.0%	71,157	44.0%	5,992	31.5%	2,950	41.0%	3,282	11.7%	750	36.0%	161	11.3%	119	6.8%
Language		485,549	100.0%	161,708	100.0%	19,033	100.0%	7,195	100.0%	27,969	100.0%	2,082	100.0%	1,427	100.0%	1,753	100.0%
English		317,864	65.5%	118,103	73.0%	15,569	81.8%	6,812	94.7%	15,125	54.1%	1,719	82.6%	1,255	87.9%	1,664	94.9%
Cambodian		531	0.1%	408	0.3%	6	0.0%	6	0.1%	271	1.0%	0	0.0%	1	0.1%	0	0.0%
Chinese		33,896	7.0%	14,091	8.7%	59	0.3%	84	1.2%	5,964	21.3%	46	2.2%	8	0.6%	9	0.5%
Farsi		2,441	0.5%	1,495	0.9%	470	2.5%	15	0.2%	857	3.1%	8	0.4%	2	0.1%	17	1.0%
Other		10,899	2.2%	3,965	2.5%	673	3.5%	82	1.1%	1,798	6.4%	215	10.3%	14	1.0%	11	0.6%
Other Asian		3,990	0.8%	1,387	0.9%	9	0.0%	26	0.4%	1,026	3.7%	25	1.2%	2	0.1%	2	0.1%
Spanish		107,136	22.1%	18,784	11.6%	2,219	11.7%	133	1.8%	1,810	6.5%	60	2.9%	144	10.1%	49	2.8%
Vietnamese		8,792	1.8%	3,475	2.1%	28	0.1%	37	0.5%	1,118	4.0%	9	0.4%	1	0.1%	1	0.1%

^{*}Asian and Pacific Islander

^{**} as of January 2022, APS Age Groups are Adults (18-59) and Older Adults (60+)

		Medi-Cal		CalFresh		CalWORKs		General Assistance		IHSS		APS		Child Welfare		Child Care	
Total Persons		485,549	100.0%	161,708	100.0%	19,033	100.0%	7,195	100.0%	27,969	100.0%	2,082	100.0%	1,427	100.0%	1,753	100.0%
North County	Alameda	17,005	3.5%	6,066	3.8%	671	3.5%	168	2.3%	1,166	4.2%	134	6.4%	38	2.7%	49	2.8%
	Albany	3,482	0.7%	732	0.5%	71	0.4%	13	0.2%	87	0.3%	17	0.8%	4	0.3%	4	0.2%
	Berkeley	18,351	3.8%	9,905	6.1%	470	2.5%	408	5.7%	1,299	4.6%	238	11.4%	34	2.4%	48	2.7%
	Emeryville	2,788	0.6%	1,090	0.7%	128	0.7%	58	0.8%	245	0.9%	31	1.5%	4	0.3%	25	1.4%
	Oakland	179,104	36.9%	71,841	44.4%	9,849	51.7%	4,340	60.3%	11,952	42.7%	712	34.2%	474	33.2%	893	50.9%
	Piedmont	603	0.1%	138	0.1%	4	0.0%	6	0.1%	33	0.1%	6	0.3%	1	0.1%	0	0.0%
Tri-City	Fremont	44,048	9.1%	11,766	7.3%	1,350	7.1%	380	5.3%	2,747	9.8%	143	6.9%	47	3.3%	100	5.7%
	Newark	11,404	2.3%	2,872	1.8%	247	1.3%	66	0.9%	674	2.4%	40	1.9%	15	1.1%	27	1.5%
	Union City	19,084	3.9%	5,303	3.3%	461	2.4%	104	1.4%	1,317	4.7%	59	2.8%	21	1.5%	56	3.2%
Central	Castro Valley	11,882	2.4%	3,050	1.9%	243	1.3%	78	1.1%	586	2.1%	69	3.3%	24	1.7%	23	1.3%
County	Hayward	73,895	15.2%	20,789	12.9%	2,587	13.6%	810	11.3%	3,246	11.6%	242	11.6%	123	8.6%	226	12.9%
	San Leandro	42,024	8.7%	13,328	8.2%	1,309	6.9%	327	4.5%	2,357	8.4%	156	7.5%	95	6.7%	130	7.4%
	San Lorenzo	11,227	2.3%	3,275	2.0%	305	1.6%	103	1.4%	507	1.8%	25	1.2%	22	1.5%	19	1.1%
Tri-Valley	Dublin	9,117	1.9%	2,406	1.5%	204	1.1%	37	0.5%	601	2.1%	41	2.0%	19	1.3%	23	1.3%
	Livermore	15,652	3.2%	3,936	2.4%	449	2.4%	135	1.9%	579	2.1%	76	3.7%	38	2.7%	73	4.2%
	Pleasanton	9,025	1.9%	2,006	1.2%	166	0.9%	41	0.6%	479	1.7%	63	3.0%	17	1.2%	26	1.5%
Other	Other	16,858	3.5%	3,205	2.0%	519	2.7%	121	1.7%	94	0.3%	30	1.4%	451	31.6%	31	1.8%

Cases by Program and City of Residence

		Medi-Cal		CalFresh		CalWORKs		General Assistance		IHSS		APS		Child Welfare		Child Care	
Total Cases		274,963	100.0%	100,643	100.0%	8,141	100.0%	7,139	100.0%	27,969	100.0%	2,082	100.0%	1,427	100.0%	1,753	100.0%
North County	Alameda	9,821	3.6%	3,677	3.7%	259	3.2%	166	2.3%	1,166	4.2%	134	6.4%	38	2.7%	49	2.8%
	Albany	1,913	0.7%	443	0.4%	25	0.3%	13	0.2%	87	0.3%	17	0.8%	4	0.3%	4	0.2%
	Berkeley	13,251	4.8%	8,394	8.3%	218	2.7%	408	5.7%	1,299	4.6%	238	11.4%	34	2.4%	48	2.7%
	Emeryville	1,843	0.7%	776	0.8%	54	0.7%	58	0.8%	245	0.9%	31	1.5%	4	0.3%	25	1.4%
	Oakland	101,717	37.0%	44,966	44.7%	4,393	54.0%	4,320	60.5%	11,952	42.7%	712	34.2%	474	33.2%	893	50.9%
	Piedmont	412	0.1%	95	0.1%	2	0.0%	6	0.1%	33	0.1%	6	0.3%	1	0.1%	0	0.0%
Tri-City	Fremont	24,524	8.9%	6,762	6.7%	496	6.1%	371	5.2%	2,747	9.8%	143	6.9%	47	3.3%	100	5.7%
	Newark	6,189	2.3%	1,736	1.7%	107	1.3%	65	0.9%	674	2.4%	40	1.9%	15	1.1%	27	1.5%
	Union City	10,520	3.8%	3,074	3.1%	183	2.2%	102	1.4%	1,317	4.7%	59	2.8%	21	1.5%	56	3.2%
Central County	Castro Valley	6,590	2.4%	1,830	1.8%	107	1.3%	77	1.1%	586	2.1%	69	3.3%	24	1.7%	23	1.3%
	Hayward	39,112	14.2%	12,122	12.0%	1,054	12.9%	799	11.2%	3,246	11.6%	242	11.6%	123	8.6%	226	12.9%
	San Leandro	22,414	8.2%	7,740	7.7%	563	6.9%	327	4.6%	2,357	8.4%	156	7.5%	95	6.7%	130	7.4%
	San Lorenzo	5,983	2.2%	1,939	1.9%	138	1.7%	101	1.4%	507	1.8%	25	1.2%	22	1.5%	19	1.1%
Tri-Valley	Dublin	5,168	1.9%	1,354	1.3%	78	1.0%	35	0.5%	601	2.1%	41	2.0%	19	1.3%	23	1.3%
	Livermore	8,618	3.1%	2,283	2.3%	190	2.3%	131	1.8%	579	2.1%	76	3.7%	38	2.7%	73	4.2%
	Pleasanton	5,296	1.9%	1,254	1.2%	72	0.9%	40	0.6%	479	1.7%	63	3.0%	17	1.2%	26	1.5%
Other	Other	11,592	4.2%	2,198	2.2%	202	2.5%	120	1.7%	94	0.3%	30	1.4%	451	31.6%	31	1.8%

Definition of Terms

CalWORKs

Two Parent Families: Families with children living in the home with two non-disabled, natural or adoptive parents.

Safety Net: Families with children living in the home whose natural or adoptive parents are ineligible or excluded from receiving assistance.

Temporary Assistance for Needy Families (TANF) Timed-Out: Families with children living in the home whose parents are ineligible to receive assistance because an adult head-of-household or spouse of a head-of-household has received federal TANF assistance for a total of 48 cumulative months.

Child-Only (Zero Parent): Families with children living in the home whose parents are ineligible to receive assistance.

Total Clients in Welfare to Work: All active CalWORKs adults who have been registered into the Welfare to Work (WTW) program. WTW is the mandatory employment and training program for CalWORKs adults. Clients must register for WTW unless exempted for a condition that prevents them from working. Not all registered WTW clients are actively engaged in the program, as they may be scheduled for activities that have not yet begun, between activities, or non-compliant prior to sanction.

Subsidized Work and Community Experience: Includes public or private sector employment under the close supervision of the activity provider that helps provide basic job skills and can help lead to eventual unsubsidized employment.

Paying Jobs: Includes unsubsidized and subsidized, public and private sector jobs and self-employment.

CalFresh

Non-Assistance CalFresh Individuals: Client receives CalFresh assistance but does not receive a monthly cash grant under the California Work Opportunity and Responsibility to Kids (CalWORKs) program or other state-funded program.

All CalFresh Individuals: All clients receiving CalFresh.

Non-Assistance CalFresh Caseloads: Non-Assistance CalFresh recipients are those who get CalFresh each month, but do not receive a monthly cash grant under the California Work Opportunity and Responsibility to Kids (CalWORKs) program.

All CalFresh Caseloads: All cases receiving CalFresh.

Child Welfare

Non-Minor Dependents: Youth ages 18-20 in Extended Foster Care under AB12.

SILP: Supervised Independent Living Placement.

Guardian Home: Placement with court-appointed legal guardian.

Relative/NREFM: Relative/Non-Relative Extended Family Member.

Group Home: 24-Hour staffed residential and/or treatment facility for foster youth.

Foster Family Home: County licensed foster care home.

Foster Family Agency Home: Foster home certified by a Foster Family Agency.

STRTP: Short Term Residential Therapeutic Program.

THP+FC: Transitional Housing Program plus Foster Care, which provides supportive housing for older teens and non-minor dependents.

Child Care

CalWORKs Stage One: Supports a family's access to immediate and continuous child care as parents/caregivers participate in their welfare-to-work activities.

California Alternative Payment Program (CAPP): Provides child care to low to moderate income families. Families must be working, enrolled in training towards a vocational goal, physically or mentally incapacitated, or seeking employment.

Foster Care Child Care Allowance Program (FCCCAP): Provides a time limited "bridge" to longer term child care solutions. The program is used at the time of placement to stabilize children in the best possible setting.

Single Parent: Sole parent/caretaker who lives with and is legally/financially responsible for the child.

Licensed Family Child Care (FCC): A business which provides child care in an individual's private home. FCCs vary widely from a home that can care for a few children up to a large family child care home that cares for up to 14 children.

Center-Based Program (also known as "Child Care Center" or "Day Care Center"): Any child care facility of any capacity, other than a family child care home as defined in Education Code Section 102352f.(1).

License-Exempt: Child care providers who can operate legally without a license.